



AN INTERNSHIP REPORT ON  
“CUSTOM RESUME GENERATOR”  
BACHELOR OF ENGINEERING

In  
ELECTRONICS AND COMMUNICATION ENGINEERING

Submitted by: **SINCHANA MN(IKSI9EC086)**



**KAMMAVARI SANGHA INSTITUTE OF TECHNOLOGY**

(Affiliated to Visvesvaraya Technological University and Approved by AICTE, New  
Delhi) Accredited By NAAC with 'A' grade

ISO 9001-2015 and 14001-2015 certified Institute

**Bengaluru, Karnataka 560051**

**2020-2021**

# ABOUT THE COMPANY

CST is a digital service provider that aims to provide software, designing and marketing solutions to individuals and businesses. At CST , we believe that service and quality is the key to success

We provide all kinds of technological and designing solutions from Billing Software to Web Designs or any custom demand that you may have.

Experience the service like none other!

Some of our services include:

- ☐ Development - We develop responsive, functional and super-fast websites.
- ☐ We keep User Experience in mind while creating websites. A website should load quickly and should be accessible even on a small view-port and slow internet connection.
- ☐ Mobile Application - We offer a wide range of professional Android, iOS& Hybrid app development services for our global clients, from a start up to a large enterprise.
- ☐ Design - We offer professional Graphic design, Brochure design & Logo design. We are experts

---

**Contents**

**Page No.**

**Table of Contents**

**I**

**OVERVIEW OF THE PROJECT**

About\_\_\_\_\_

Tools used\_\_\_\_\_

Implementations\_\_\_\_\_

Snapshots\_\_\_\_\_

Bibliography\_\_\_\_\_

# OVERVIEW OF THE PROJECT

**Project Name:** CUSTOM RESUME GENERATOR

**Team Members:** SINCHANA MN

This project is based on Web Development and its Applications. The main objective of this project is to learn the implementation of HTML, CSS and JavaScript at frontend and PHP, MySQL database at backend, The webpage of this project is created using HTML and styling of the webpage is done using CSS.

It is a web application that simplifies the task of storing a users results . The system is flexible to be used and reduces the need of frequently searching and accessing an individuals marks. The system is developed to provide an easy means for storing semester wise results. Individuals have to login and enter their marks in a form. They can then access the result and print it in a PDF format.

## 1. USER MODULE

This module is mainly dedicated to the candidates who are looking to store their result. They can log in into the system, via the credentials provided to them & once they are in, they have to enter their data by filling an online form . They can download the result from the same module, in PDF file format.

## 2. ADMIN MODULE

This module is maintained by the admin and only he/she can manage and have access to every account. Admin can add or delete the users as well. They can modify the functionalities of the system, too. Admin can also add users on the fly to the application to make the application full of new functionalities.

## **Store My Results**

This online web application is designed to simplify the task of storing a user's results. The candidates are not required to write down or maintain a physical file containing the data. The system is flexible to be used and reduces the need of frequently searching and accessing an individual's marks. They can enter their details directly into a form and their results will be stored.

The system is developed to provide an easy means for storing semester wise results. Individuals have to login and enter their marks in a form. They can then access the result and print it in a PDF format.

In this application, a person can access the results whenever he needs it without carrying the hard copy. The system is flexible to be used and reduces the need of frequently searching and accessing an individual's marks. The system is developed to provide an easy means for storing semester wise results. The most important part of making this site is the user experience, which results in specific university websites do not focus on design as functionality outweighs design in these specific websites, which can further ruin the user experience, here the focus lies on functionality and design.

The Working Process is pretty simple here we ask students to create an account with us and we tend to store the data that they enter, the data might include USN, NAME and SUBJECT NAMES with their finalized marks, once that is done we keep a submit option wherein the users/Students can submit their responses, the content of the web page at the time of submission should be downloadable in PDF form for their reference, the data of the user should be completely secured and (s)he has to make an account and set their password to access their account at any point in time. This will make it easier for the students to retrieve their results or marks of any subject of any semester anytime.

## TOOLS USED

### Software Requirements

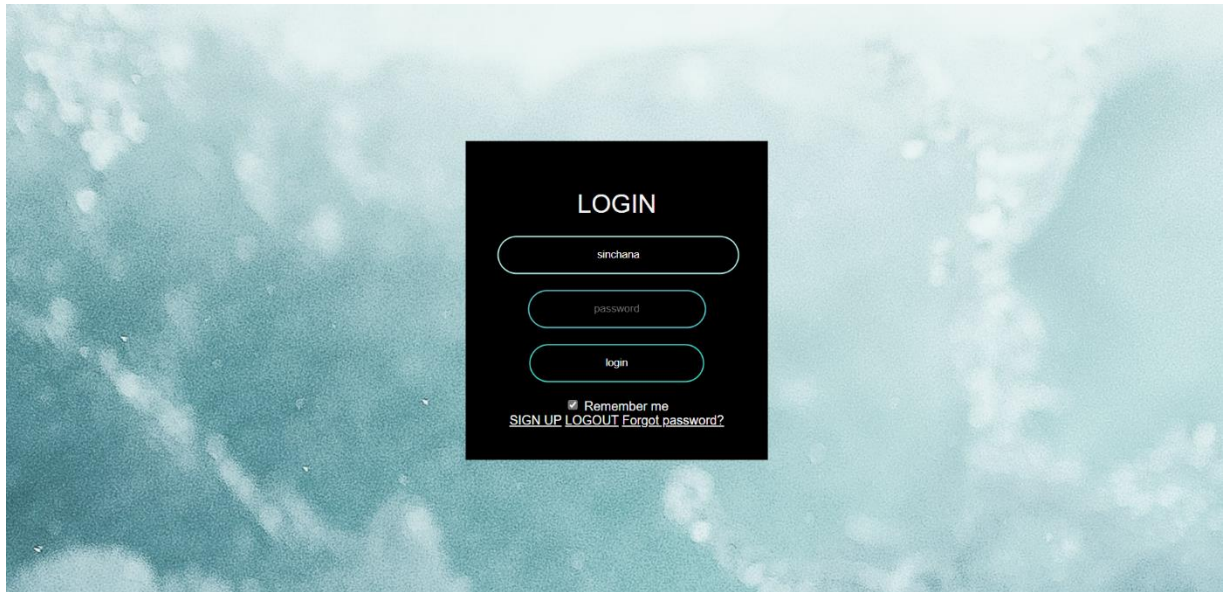
- Visual Studio Code 2019.
- Google Chrome or Microsoft Edge of latest version.
- Front End: HTML, CSS, JS
- Backend : Php, MySQL, Xampp
- Linux 7.1 or Windows XP/7/8/10 OS or Mac OS

### Hardware Requirements

- Pentium 200-MHz computer with a minimum of 64 MB of RAM (128 MB of RAM recommended).
- Monitor with a refresh rate of at least 40Hz for a smooth GUI experience (optional).

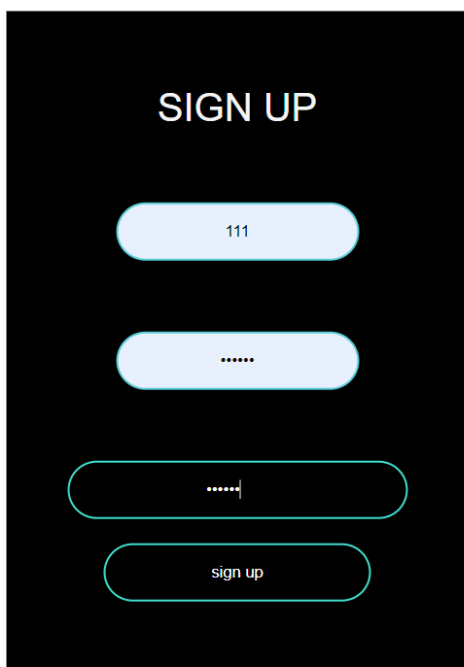
## IMPLEMENTATION

### LOGIN PAGE



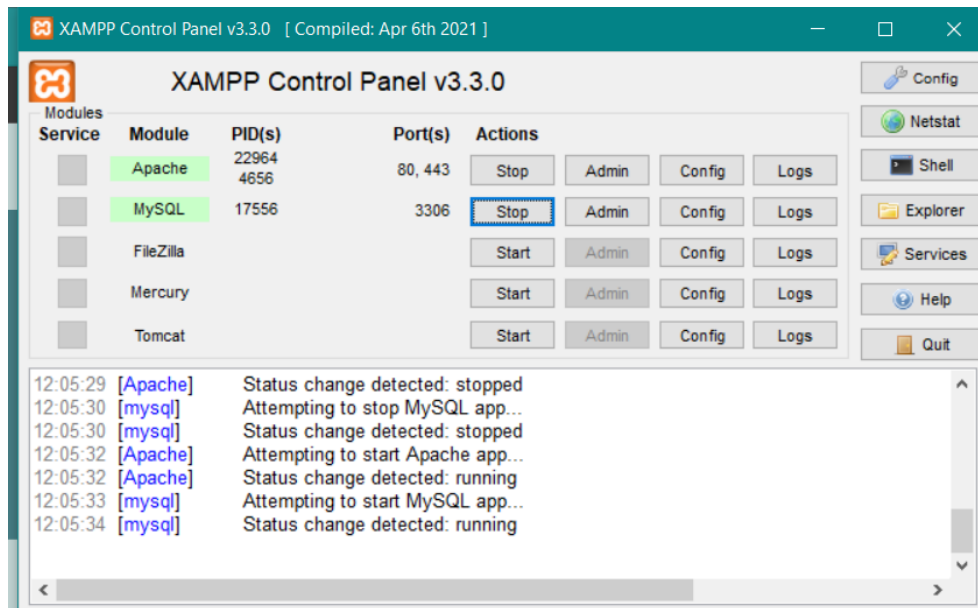
First the user has to login or sign up to access the website ,For that the user should enter the username and password assigned to them .if the user does not have an account ,they should register in the sign up page as new user

### SIGN-UP PAGE



when they are new users , they have to signup by filling their username phone number , password ,and confirm password, when they click sign-up button , a new account will be created and the users information will be saved in local server

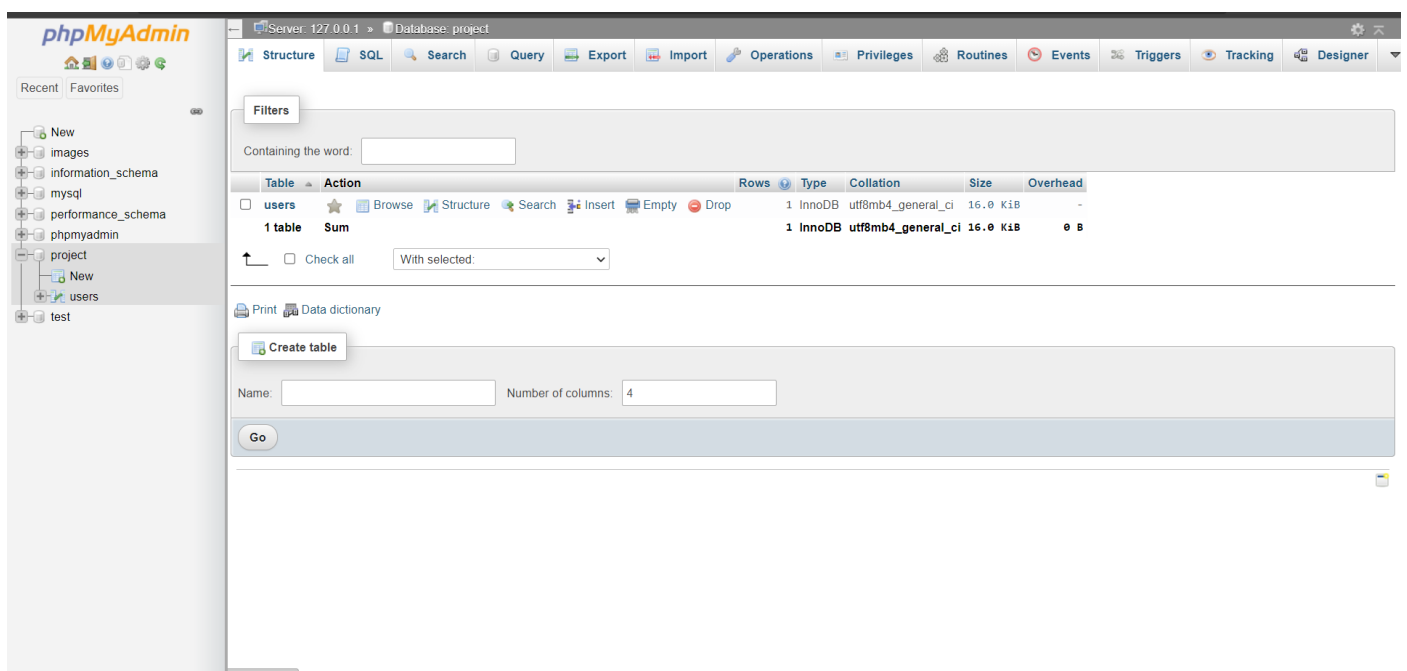
## LOCAL HOST TABLE PHP MYADMIN



### Index of /project

Name	Last modified	Size	Description
Parent Directory	-	-	-
<a href="#">config.php</a>	2021-11-03 09:12	468	
<a href="#">filling.css</a>	2021-11-03 09:25	141	
<a href="#">filling.php</a>	2021-11-03 20:13	3.8K	
<a href="#">img/</a>	2021-11-03 19:08	-	
<a href="#">login.php</a>	2021-11-03 20:15	3.2K	
<a href="#">logout.php</a>	2021-11-03 10:06	106	
<a href="#">signup.php</a>	2021-11-03 10:14	3.2K	
<a href="#">stylesheet.css</a>	2021-11-03 09:22	1.9K	
<a href="#">templates.php</a>	2021-11-03 19:24	3.9K	
<a href="#">uploads.php</a>	2021-11-03 21:40	861	
<a href="#">welcome.css</a>	2021-11-03 18:45	1.4K	
<a href="#">welcome.php</a>	2021-11-03 21:14	11K	

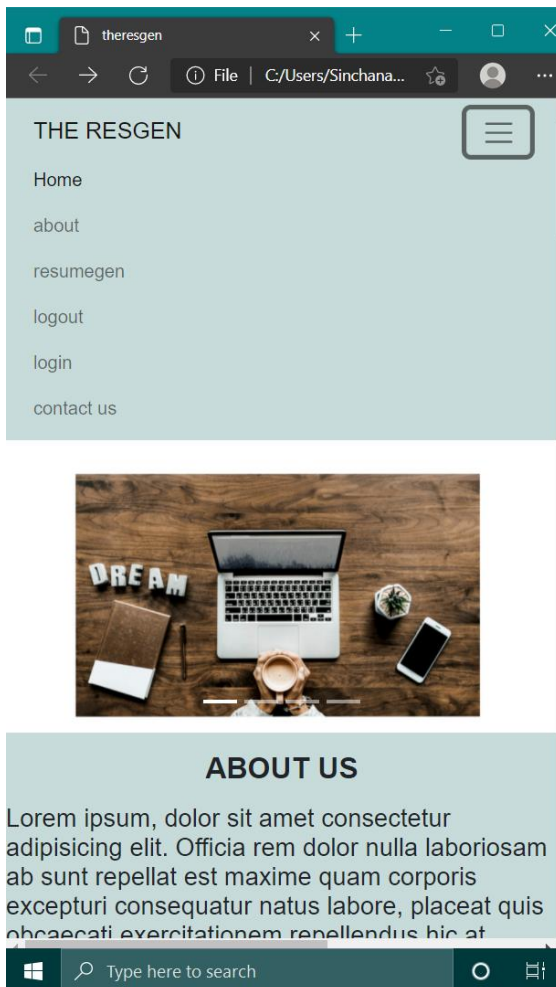
Apache/2.4.51 (Win64) OpenSSL/1.1.1f PHP/7.3.31 Server at localhost Port 80





# THE NAVIGATION BAR

THE RESGEN Home about resumegen logout login contact us



The navigation bar is designed to be used to navigate the webpage efficiently and elegantly also as the page is responsive ,the a dropdown bar will appear when used in other devices



make your first impression right

presentation is imp!



want to land in your dream job?

building resume is no task ,with help of ours resumegen

## ABOUT US

Lorem ipsum, dolor sit amet consectetur adipisicing elit. Officia rem dolor nulla laboriosam ab sunt repellat est maxime quam corporis excepturi consequatur natus labore, placeat quis obcaecati exercitationem repellendus hic at error? Ipsum mollitia minus id eum et at eaque voluptatibus laudantium nemo labore aliquid fugit, necessitatibus nihil similique culpa quidem in? Hic tenetur ea error deserunt numquam, blanditiis nemo eveniet in aperiam aliquid ex, fuga doloremque magni sed aspernatur atque voluptatum esse obcaecati? Necessitatibus fuga, suscipit voluptates eum quaerat similique in adipisci veritatis, dignissimos corporis recusandae? Illo perferendis fugit qui, quaerat consequatur atque nobis, voluptate libero, facere eum officiis.

build now

## USE RESUME BUILDER

— build your resume and get started in career , just enter the required detaild and your perfect resume will be ready in minutesSource Title



## USE RESUME BUILDER

— build your resume and get started in career , just enter the required detaild and your perfect resume will be ready in minutesSource Title



### STEP 1


select template of your choice

choose now



### STEP 2

just fill in the blanks , as simple as that



### STEP 3


download your resume in PDF format

if you cant make it good,atleast make it look good!.

build now

create resume get started

why choose our website?



## FREE OF COST

obcaecati corrupti exercitationem mollitia expedita, eos velit asperiores ab iusto iste et explicabo, maiores blanditiis!

## SAVE YOUR MONEY

obcaecati corrupti exercitationem mollitia expedita, eos velit asperiores ab iusto iste et explicabo, maiores blanditiis!





## SAVE YOUR MONEY

obcaecati corrupti exercitationem mollitia expedita, eos velit asperiores ab iusto iste et explicabo, maiores blanditiis!



## HASSEL FREE!

obcaecati corrupti exercitationem mollitia expedita, eos velit asperiores ab iusto iste et explicabo, maiores blanditiis!

### CONTACT US

## THE resumegen

### stay connected



### support

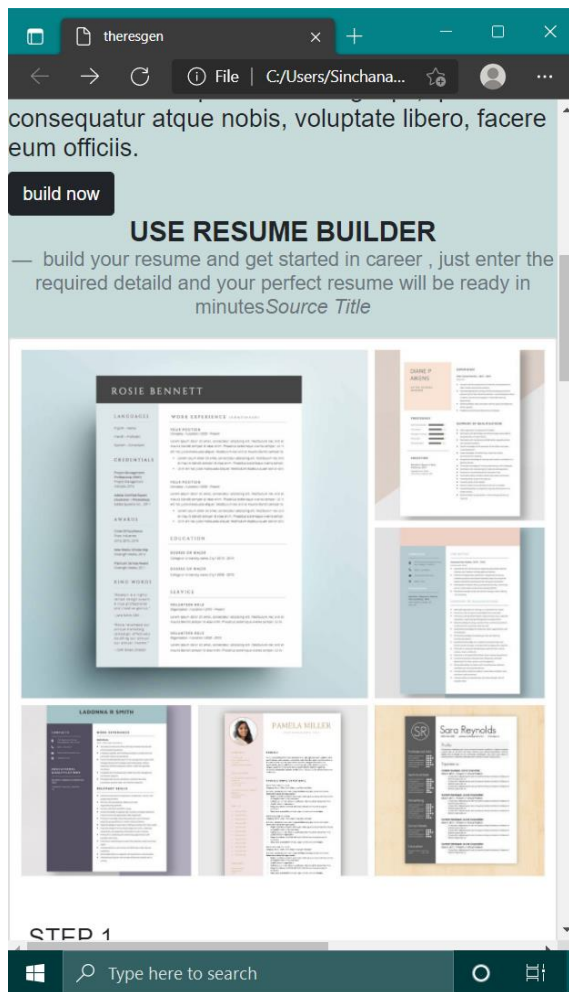
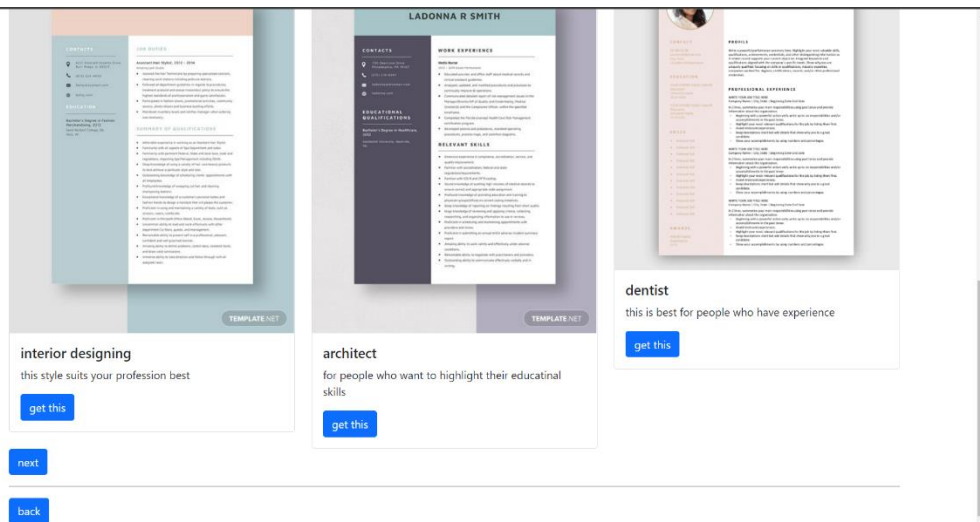
[contact us](#)[FAQ](#)[policies](#)[contact support](#)[partners](#)

### find us here

Dans une résidence de 1995, cet appartement d'une superficie de 88.5M2 (84,10M2 loi Carrez) est situé dans une rue calme entre les stations de métro Richard-Lenoir, Saint Ambroise, chemin vert. Au 2nd étage


CHOOSE THE TEMPLAT WHICH SUITS YOUR PROFESSION BEST  
based on education, skills, experience






## PROFESSION BEST

based on education, skills, experience




**WEB DEVELOPER**  
highlights your tech skills

[get this](#)




**designer**  
concentrates on your designing skills

[get this](#)




**engineer**  
!!!!

[get this](#)




**interior designing**  
this style suits

[get this](#)



**architect**  
for people who want to highlight

[get this](#)



**dentist**  
this is best for people who have experience


[get this](#)

theresgen

File | C:/Users/Sinchana...

## THE RESGEN


- Home
- about
- resumegen
- logout
- login
- contact us



## ABOUT US

Lorem ipsum, dolor sit amet consectetur adipisicing elit. Officia rem dolor nulla laboriosam ab sunt repellat est maxime quam corporis excepturi consequatur natus labore, placeat quis obcaecati exercitationem repellendus hic at

Type here to search



theresgen

File | C:/Users/Sinchana...

## ABOUT US





Lorem ipsum, dolor sit amet consectetur adipisicing elit. Officia rem dolor nulla laboriosam ab sunt repellat est maxime quam corporis excepturi consequatur natus labore, placeat quis obcaecati exercitationem repellendus hic at error? Ipsum mollitia minus id eum et at eaque voluptatibus laudantium nemo labore aliquid fugit, necessitatibus nihil similique culpa quidem in? Hic tenetur ea error deserunt numquam, blanditiis nemo eveniet in aperiam aliquid ex, fuga doloremque magni sed aspernatur atque voluptatum esse obcaecati? Necessitatibus fuga, suscipit voluptates eum quaerat similique in adipisci veritatis, dignissimos corporis recusandae? Illo perferendis fugit qui, quaerat consequatur atque nobis, voluptate libero, facere eum officiis.

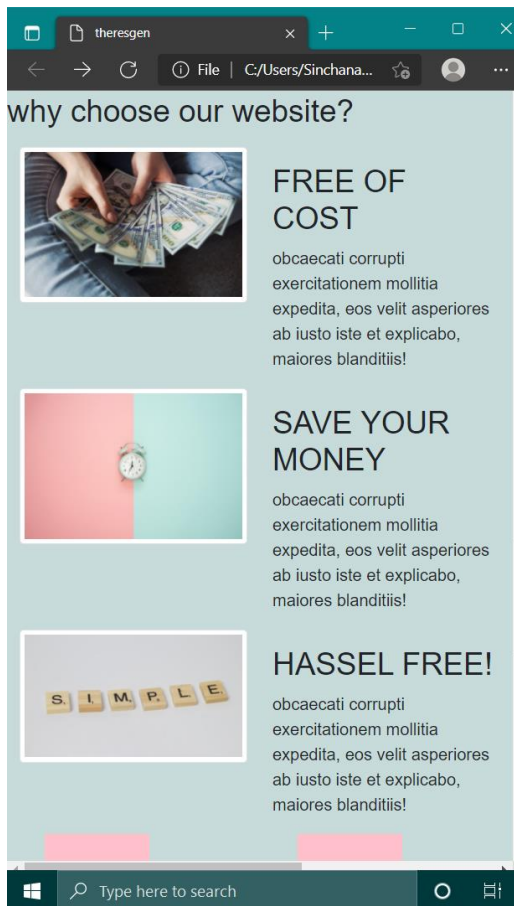
[build now](#)

## USE RESUME BUILDER

— build your resume and get started in career , just enter the required detaild and your perfect resume will be ready in minutesSource Title

## THE resumegen

stay connected	support	find us here
 <a href="#">facebook</a>	contact us	Dans une résidence de
 <a href="#">instagram</a>	FAQ	1995, cet appartement
 <a href="#">twitter</a>	polices	d'une superficie de 88.5M2
 <a href="#">home</a>	contact support	(84,10M2 loi Carrez) est situé
 <a href="#">linkedin</a>	partners	dans une rue calme entre les stations de métro
		Richard-Lenoir, Saint Ambroise, chemin vert. Au 2nd étag



## PERSONAL INFORMATION

NAME:

PHONE NO:

ADDRESS:

ABOUT:

EMAIL ID:

LINKDIN ID:

NAME:



## PROFESSIONAL INFORMATION

WORKEXPERIENCE :

SKILLS:

EDUCATIONAL QUALIFICATION:

INTRESTS :

OTHER INTRESTS :

UPLOAD YOUR PHOTO :

## SOURCE CODE :

### WELCOME PAGE [welcome.php](#):

```
<?php
```

```
session_start();
```

```
if(!isset($_SESSION['loggedin']) || $_SESSION['loggedin'] !==true)
```

```
{
```

```
    header("location: login.php");
```

```
}
```

```
?>
```

```
<!DOCTYPE html>
```

```
<html lang="en">
```

```
<head>
```

```
<!-- Required meta tags -->
```

```
<meta charset="utf-8" />
```

```
<meta name="viewport" content="width=device-width, initial-scale=1" />
```

```
<!-- Bootstrap CSS -->
```

```
<link
```

```
    href="https://cdn.jsdelivr.net/npm/bootstrap@5.1.3/dist/css/bootstrap.min.css"
```

```
    rel="stylesheet"
```

```
    integrity="sha384-I BmE4kWBq78iYhFIdvKuhfTAU6auU8tT94WrHftjDbrCEXSU1oBoqyl2QvZ6jIW3"
```

```
    crossorigin="anonymous"
```

```
/>
```

```
<link rel="stylesheet" href="https://cdnjs.cloudflare.com/ajax/libs/font-awesome/4.7.0/css/font-awesome.min.css">
```

```
<link rel="stylesheet" href="carousal.css">
```

```
<title>theresgen</title>
```



```
</head>

<body>

  <!--corasal-->

  <div class="header">

    <div class="container">

      <nav class="navbar navbar-expand-lg navbar-light">

        <div class="container-fluid">

          <h1><a class="navbar-brand" id="tor" href="#">THE RESGEN</a></h1>

          <button
            class="navbar-toggler"
            type="button"
            data-bs-toggle="collapse"
            data-bs-target="#navbarNav"
            aria-controls="navbarNav"
            aria-expanded="false"
            aria-label="Toggle navigation"
          >

            <span class="navbar-toggler-icon"></span>

          </button>

          <div class="collapse navbar-collapse" id="navbarNav">

            <ul class="navbar-nav">

              <li class="nav-item">

                <a class="nav-link active" aria-current="page" href="welcome.php"
                  >Home</a>

                >

              </li>

              <li class="nav-item">

                <a class="nav-link" href="#aboutus">about</a>

              </li>

              <li class="nav-item">

                <a class="nav-link" href="filling.php">resumegen</a>

              </li>

              <li class="nav-item">

                <a class="nav-link" href="logout.php">logout</a>

              </li>

            </ul>

          </div>

        </div>

      </nav>

    </div>

  </div>

</body>

</html>
```

```
        </li>

        <li class="nav-item">
            <a class="nav-link" href="login.php">login</a>
        </li>

        <li class="nav-item">
            <a class="nav-link" href="#contactus">contact us</a>
        </li>
    </ul>
</div>
</div>
</nav>
</div>
</div>
```

```
<div
    id="carouselExampleCaptions"
    class="carousel slide"
    data-bs-ride="carousel"
>
    <div class="carousel-indicators">
        <button
            type="button"
            data-bs-target="#carouselExampleCaptions"
            data-bs-slide-to="0"
            class="active"
            aria-current="true"
            aria-label="Slide 1"
        ></button>
        <button
            type="button"
            data-bs-target="#carouselExampleCaptions"
            data-bs-slide-to="1"
            aria-label="Slide 2"
        ></button>
        <button
```

```
type="button"
data-bs-target="#carouselExampleCaptions"
data-bs-slide-to="2"
aria-label="Slide 3"
></button>

<button
type="button"
data-bs-target="#carouselExampleCaptions"
data-bs-slide-to="3"
aria-label="Slide 4"
></button>

</div>

<div class="carousel-inner">
<div class="carousel-item active">

<div class="carousel-caption d-none d-md-block">
<h5>want to land in your dream job?</h5>
<p>Some representative placeholder content for the first slide.</p>
</div>
</div>
<div class="carousel-item">

<div class="carousel-caption d-none d-md-block">
<h5>Second slide label</h5>
<p>Some representative placeholder content for the second slide.</p>
</div>
</div>
```

```

<div class="carousel-item">

  <div class="carousel-caption d-none d-md-block">

    <h5>Third slide label</h5>

    <p>Some representative placeholder content for the third slide.</p>

  </div>

</div>

</div>

<button

  class="carousel-control-prev"

  type="button"

  data-bs-target="#carouselExampleCaptions"

  data-bs-slide="prev"

>

  <span class="carousel-control-prev-icon" aria-hidden="true"></span>

  <span class="visually-hidden">Previous</span>

</button>

<button

  class="carousel-control-next"

  type="button"

  data-bs-target="#carouselExampleCaptions"

  data-bs-slide="next"

>

  <span class="carousel-control-next-icon" aria-hidden="true"></span>

  <span class="visually-hidden">Next</span>

</button>

</div>

<!--for about us-->

<div class="aboutus">

  <p><figure class="text-center">

```

```
<blockquote class="blockquote">
```

```
<h2 id="aboutus"><strong>ABOUT US</strong></h2>
```

```
</blockquote></p></figure>
```

```
<h4 class="h22">Lorem ipsum, dolor sit amet consectetur adipisicing elit. Officia rem dolor nulla laboriosam ab sunt repellat est maxime quam corporis excepturi consequatur natus labore, placeat quis obcaecati exercitationem repellendus hic at error? Ipsum mollitia minus id eum et at eaque voluptatibus laudantium nemo labore aliquid fugit, necessitatibus nihil similique culpa quidem in? Hic tenetur ea error deserunt numquam, blanditiis nemo eveniet in aperiam aliquid ex, fuga doloremque magni sed aspernatur atque voluptatum esse obcaecati? Necessitatibus fuga, suscipit voluptates eum quaerat similique in adipisci veritatis, dignissimos corporis recusandae? Illo perferendis fugit qui, quaerat consequatur atque nobis, voluptate libero, facere eum officiis.</h4>
```

```
</div>
```

```
<!--button-->
```

```
<a class="btn btn-dark" href="filling.php" role="button" >build now</a>
```

```
<!--quote-->
```

```
<figure class="text-center">
```

```
<blockquote class="blockquote">
```

```
<h3><strong>USE RESUME BUILDER</strong></h3>
```

```
</blockquote>
```

```
<h5> <figcaption class="blockquote-footer">
```

```
    build your resume and get started in career , just enter the required detaild and your perfect resume will be ready in minutes<cite title="Source Title">Source Title</cite>
```

```
</figcaption></h5>
```

```
</figure>
```

```
<!--cards-->
```

```
<div class="card">
```

```
<div class="row">
```

```
<div class="col-sm-4">
```

```
<div class="card" >
```

```
    
```

```
<div class="card-body">
```

```
<p class="card-text"> <h4>STEP I</h4> select template of your choice</p>
```

```

        <a class="btn btn-dark" href="templates.php" role="button" >choose now</a>
    </div>
</div>
</div>
<div class="col-sm-4">
    <div class="card" >
        
        <div class="card-body">
            <p class="card-text"> <h4>STEP 2</h4>just fill in the blanks
            , as simple as that</p>
        </div>
    </div>
</div>
<div class="col-sm-4">
    <div class="card" >
        
        <div class="card-body">
            <p class="card-text"><h4>STEP 3</h4>download your resume in PDF format
        </div>
    </div>
</div>
</div>
</div>
</div>
<!--quote-->
<figure class="text-center">
    <blockquote class="blockquote">
        <p>if you cant make it good,atleast make it look good!.</p>
    </blockquote>
    <figcaption class="blockquote-footer">
        <a class="btn btn-dark" href="filling.php" role="button" >build now</a>
        create resume <cite title="Source Title">get started</cite>
    </figcaption>

```

</figure>

<!--why us-->

<figure>

<blockquote class="blockquote">

<h1>why choose our website?</h1>

</blockquote>

</figure>

<!--steps-->

<div class="container">

<div class="row">

<div class="col">



</div>

<div class="col">

<P> <h1>FREE OF COST</h1> obcaecati corrupti exercitationem mollitia expedita, eos velit asperiores ab iusto iste et explicabo, maiores blanditiis!</P>

</div>

</div>

</div>

<div class="container">

<div class="row">

<div class="col">



</div>

<div class="col">

<P> <H1>SAVE YOUR MONEY</H1> obcaecati corrupti exercitationem mollitia expedita, eos velit asperiores ab iusto iste et explicabo, maiores blanditiis!</P>

</div>

</div>

</div>

<div class="container">

<div class="row">

<div class="col">



</div>

<div class="col">

<P><h1> HASSEL FREE!</H1> obcaecati corrupti exercitationem mollitia expedita, eos velit asperiores ab iusto iste et explicabo, maiores blanditiis!</P>

</div>

</div>

</div>

<!--contactus-->

<form class="first" method="POST" action="loginpage.php">

<h1 id="contactus" >CONTACT US </h1>

<input type="text" placeholder="your name " />

<input type="text" placeholder="your email " />

<input type="text" placeholder="write to us" />

<input type="submit" value="SEND" />

</form>

<!--footer-->

<div class="text-center bg-light text-dark">

<h1>THE resumegen</h1>

</div>



hr

```
<div class="container text-center default-color text-light">
```

```
<div class="row">
```

```
<div class="col text-center">
```

```
<h1><a href="#"><i></i></a>stay connected</h1>
```

```
</div>
```

```
<div class="col text-center">
```

```
<h1><a href="#"><i></i></a>support </h1>
```

```
</div>
```

```
<div class="col text-center">
```

```
<h1><a href="#"><i></i></a>find us here</h1>
```

```
</div>
```

```
</div>
```

```
</div>
```

```
<hr>
```

```
<footer>
```

```
<div class="container text-center default-color">
```

```
<div class="container text-center text-dark">
```

```
<div class="row">
```

```
<div class="col text-center">
```

```
<p><a href="#"><i class="fa fa-facebook fa-2x "></i>facebook</a></p>
```

```
<p><a href="#"><i class="fa fa-instagram fa-2x"></i></a>instagram</p>
```

```
<p><a href="#"><i class="fa fa-twitter fa-2x"></i></a>twitter</p>
```

```
<p><a href="#"><i class="fa fa-home fa-2x" ></i></a>home</p>
```

```
<p><a href="#"><i class="fa fa-linkedin fa-2x" ></i></a>linkedin</p>
```

</div>

<div class="col text-center ">

<p><a href="#"></a>contact us</p>

<p><a href="#"></a>FAQ</p>

<p><a href="#"></a>polices</p>

<p><a href="#"></a>contact support</p>

<p><a href="#"></a>partners</p>

</div>

<div class="col text-center ">

<p>Dans une résidence de 1995, cet appartement d'une superficie de 88.5M2 (84,10M2 loi Carrez) est situé dans une rue calme entre les stations de métro Richard-Lenoir, Saint Ambroise, chemin vert. Au 2nd étag</p>

</div>

</div>

</div>

</div>

</footer>

<!-- Option 1: Bootstrap Bundle with Popper -->

<script

src="https://cdn.jsdelivr.net/npm/bootstrap@5.1.3/dist/js/bootstrap.bundle.min.js"

integrity="sha384-ka7Sk0Gln4gmtz2MlQnikTlwXgYsOg+OMhuP+IlRH9sENBO0LRn5q+8nbTov4+lp"

crossorigin="anonymous"

></script>

</body>

</html>

CSS FILE :stylesheet.css

```
body{  
  margin: 0;  
  padding: 0;  
  font-family: sans-serif;  
  background:rgb(199, 219, 218);  
  
}
```

```
.first{  
  width: 300px;  
  padding: 40px;  
  text-align: center;
```

```
  top:50%;  
  left: 50%;  
  padding-left: 600px;
```

```
}
```

```
.first h1{  
  color: whitesmoke;  
  text-transform: uppercase;  
  font-weight: 500;  
  padding:4px ;
```

```
  background-color: rgb(7, 96, 99);  
}
```

```
h1:hover{  
  color: turquoise;  
}
```

```
.first input[type="text"],.first input[type="password"]{
```

```
border:0;
background: none;
display: block;
text-align: center;
border: 2px solid rgb(88, 206, 214);
padding: 14px 10px;
margin: 20px auto;
border-radius: 30px;
color: white;
outline: none;
width: 200px;
transition: 0.25s;

}

.first input[type="text"]:focus, .first input[type="password"]:focus{
width: 280px;
border-color: turquoise;

}

.first input[type="submit"]{
border:0;
background: none;
display: block;
text-align: center;
border: 2px solid turquoise;
padding: 14px 10px;
margin: 20px auto;
border-radius: 30px;
color: white;
outline: none;
width: 220px;
transition: 0.25s;
cursor: pointer;
```

```
}

.first input[type="submit"]:hover{
    color: whitesmoke;
    background: turquoise;
}

.form-check-label{
    color: whitesmoke;
    font-family: sans-serif;
}

a{
    color: rgb(121, 117, 117);
}

a:hover{
    color:mediumturquoise
}
```

LOGIN PAGE:

```
<?php

//This script will handle login
session_start();

// check if the user is already logged in
if(isset($_SESSION['username']))
{
    header("location: welcome.php");
    exit;
}

require_once "config.php";

$username = $password = "";
$error = "";
```

```

// if request method is post
if ($_SERVER['REQUEST_METHOD'] == "POST"){
    if(empty(trim($_POST['username'])) || empty(trim($_POST['password'])))
    {
        $err = "Please enter username + password";
    }
    else{
        $username = trim($_POST['username']);
        $password = trim($_POST['password']);
    }

    if(empty($err))
    {
        $sql = "SELECT id, username, password FROM users WHERE username = ?";
        $stmt = mysqli_prepare($conn, $sql);
        mysqli_stmt_bind_param($stmt, "s", $param_username);
        $param_username = $username;

        // Try to execute this statement
        if(mysqli_stmt_execute($stmt)){
            mysqli_stmt_store_result($stmt);
            if(mysqli_stmt_num_rows($stmt) == 1)
            {
                mysqli_stmt_bind_result($stmt, $id, $username, $hashed_password);
                if(mysqli_stmt_fetch($stmt))
                {
                    if(password_verify($password, $hashed_password))
                    {
                        // this means the password is corrct. Allow user to login
                        session_start();

                        $_SESSION["username"] = $username;
                        $_SESSION["id"] = $id;
                    }
                }
            }
        }
    }
}

```

```
        $_SESSION["loggedin"] = true;

        //Redirect user to welcome page
        header("location: welcome.php");

    }

}

}

}

}

}

?>

<!DOCTYPE html>
<html lang="en">
    <head>
        <meta charset="UTF-8" />
        <meta http-equiv="X-UA-Compatible" content="IE=edge" />
        <meta name="viewport" content="width=device-width, initial-scale=1.0" />
        <title>loginpage</title>

        <link rel="stylesheet" href="stylesheet.css">

    </head>
    <body>
```

```
<form class="first" method="POST" action="">
```

```
<h1 >login</h1>
```

```
<p>username:<input type="text"name="username" id="username" placeholder="username" /></p>
```

```
<input type="password" id="password" name="password" placeholder="password" />
```

```
<input type="submit" value="login" />
```

```
<div class="d-flex justify-content-around align-items-center mb-4">
```

```
<!-- Checkbox -->
```

```
<div class="form-check">
```

```
<input
```

```
class="form-check-input"
```

```
type="checkbox"
```

```
value=""
```

```
id="form1Example3"
```

```
checked
```

```
/>
```

```
<label class="form-check-label" for="form1Example3"> Remember me </label><br>
```

```
<a href="signup.php">SIGN UP</a>
```

```
<a href="logout.php">LOGOUT</a>
```

```
<a href="#">Forgot password?</a>
```

```
</form>
```

```
</body>
```

```
</html>
```

```
<?php
```



```
echo("hello");  
echo("hello");  
echo("hello");  
echo("hello");  
echo("hello");  
echo("hello");  
echo("hello");  
echo("hello");  
echo("hello");
```

```
?>
```

## LOGIN PAGE CSS:

```
.col a{  
  
    display: inline-block;  
    background: black;  
    padding: 20px 155px;  
    color: ghostwhite;  
    box-shadow: black;  
    font-family: Georgia, 'Times New Roman', Times, serif;  
    text-align: center;  
    text-decoration: none;  
  
}  
  
span a:hover{  
    background-color: floralwhite;  
    color:black;  
  
}  
  
.paddingblack{  
    background-color: black;  
  
}
```

```
body{
```

```
margin: 0;
padding: 0;
font-family: sans-serif;
background:rgb(255, 255, 255);
}
```

```
.first{
width: 300px;
padding: 40px;
text-align: center;

background:black;
position: absolute;
top:50%;
left: 50%;
transform: translate(-50%,-50%);
}
```

```
.first h1{
color: whitesmoke;
text-transform: uppercase;
font-weight: 500;
}
```

```
h1:hover{
color: turquoise;
}
```

```
.first input[type="text"],.first input[type="password"],.first input[type="email"]{
border:0;
background: none;
display: block;
text-align: center;
border: 2px solid rgb(88, 206, 214);
padding: 14px 10px;
margin: 20px auto;
border-radius: 30px;
```

```
color: white;

outline: none;

width: 200px;

transition: 0.25s;

}

.first input[type="text"]:focus, .first input[type="password"]:focus{

width: 280px;

border-color: turquoise;

}

.first input[type="submit"]{

border:0;

background: none;

display: block;

text-align: center;

border: 2px solid turquoise;

padding: 14px 10px;

margin: 20px auto;

border-radius: 30px;

color: white;

outline: none;

width: 220px;

transition: 0.25s;

cursor: pointer;

}

.first input[type="submit"]:hover{

color: whitesmoke;

background: turquoise;

}
```

```
.form-check-label{
    color: whitesmoke;
    font-family: sans-serif;
}
a{
    color: rgb(255, 255, 255);

}
a:hover{
    color:mediumturquoise
}

```

[SIGN UP PAGE:SIGNUP.PHP](#)

```
<?php
require_once "config.php";

$username= $password =$confirm_password ="";
$username_err =$password_err =$confirm_password ="";

if ($_SERVER['REQUEST_METHOD'] == "POST"){

    // Check if username is empty
    if(empty(trim($_POST["username"]))){
        $username_err = "Username cannot be blank";
    }
    else{
        $sql = "SELECT id FROM users WHERE username = ?";
        $stmt = mysqli_prepare($conn, $sql);
        if($stmt)
        {
            mysqli_stmt_bind_param($stmt, "s", $param_username);
```

```
// Set the value of param username

$param_username = trim($_POST['username']);


// Try to execute this statement
if(mysqli_stmt_execute($stmt)){
    mysqli_stmt_store_result($stmt);
    if(mysqli_stmt_num_rows($stmt) == 1)
    {
        $username_err = "This username is already taken";
    }
    else{
        $username = trim($_POST['username']);
    }
}
else{
    echo "Something went wrong";
}
}

mysqli_stmt_close($stmt);
```

```
// Check for password
if(empty(trim($_POST['password']))){
    $password_err = "Password cannot be blank";
}
elseif(strlen(trim($_POST['password'])) < 5){
    $password_err = "Password cannot be less than 5 characters";
}
else{
    $password = trim($_POST['password']);
}
```

```
// Check for confirm password field
```

```
if(trim($_POST['password']) != trim($_POST['confirm_password'])){  
    $password_err = "Passwords should match";  
}  
  
// If there were no errors, go ahead and insert into the database  
if(empty($username_err) && empty($password_err) && empty($confirm_password_err))  
{  
    $sql = "INSERT INTO users (username, password) VALUES (?, ?)";  
    $stmt = mysqli_prepare($conn, $sql);  
    if ($stmt)  
    {  
        mysqli_stmt_bind_param($stmt, "ss", $param_username, $param_password);  
  
        // Set these parameters  
        $param_username = $username;  
        $param_password = password_hash($password, PASSWORD_DEFAULT);  
  
        // Try to execute the query  
        if (mysqli_stmt_execute($stmt))  
        {  
            header("location: login.php");  
        }  
        else{  
            echo "Something went wrong... cannot redirect!";  
        }  
    }  
    mysqli_stmt_close($stmt);  
}  
mysqli_close($conn);  
}
```

?>

<!DOCTYPE html>

<html lang="en">

<head>

<meta charset="UTF-8" />

<meta http-equiv="X-UA-Compatible" content="IE=edge" />

<meta name="viewport" content="width=device-width, initial-scale=1.0" />

<title>loginpage</title>

<link rel="stylesheet" href="stylesheet.css">

</head>

<body>

<form class="first" method="POST" action="">

<h1>SIGN UP</h1>

<p>email:<input type="text" name="username" id="username" placeholder="username" /></p>

<p>password:<input type="password" name="password" id="password" placeholder="password" /></p>

<p>confirm\_password:<input type="password" name="confirm\_password" id="confirm\_password" placeholder="confirm\_password" /></p>

<input type="submit" value="sign up" />

</form>

</body>

</html>

## LOGOUT PAGE CODE:logout.php

<?php

```
session_start();
```

```
$_SESSION = array();
```

```
session_destroy();
```

```
header("location: login.php");
```

?>

## Templets page code:templets.php

<!doctype html>

<html lang="en">

<head>

<!-- Required meta tags -->

<meta charset="utf-8">

<meta name="viewport" content="width=device-width, initial-scale=1">

<!-- Bootstrap CSS -->

<link href="https://cdn.jsdelivr.net/npm/bootstrap@5.1.3/dist/css/bootstrap.min.css" rel="stylesheet" integrity="sha384-1BmE4kWBq78iYhFIdvKuhfTAU6auU8tT94WrHftjDbrCEXSU1oBoqyl2QvZ6jIW3" crossorigin="anonymous">

<title>templets</title>

</head>

<body>

<h3> CHOOSE THE TEMPLAT WHICH SUITS YOUR PROFESSION BEST</h3>

<h3> based on education, skills, experience</h3>

<div class="first">

<div class="container">





```
<div class="container">

  <div class="row">

    <div class="col">

      <div class="card" >

        <div class="card-body">

          <h5 class="card-title">interior designing</h5>

          <p class="card-text">this style suits your profession best</p>

          <a href="filling.php" class="btn btn-primary">get this</a>

        </div>

      </div>

    </div>

    <div class="col">

      <div class="card" >

        <div class="card-body">

          <h5 class="card-title">architect</h5>

          <p class="card-text">for people who want to highlight their educational skills</p>

          <a href="filling.php" class="btn btn-primary">get this</a>

        </div>

      </div>

    </div>

    <div class="col">

      <div class="card" >

        <div class="card-body">

          <h5 class="card-title">dentist</h5>

          <p class="card-text">this is best for people who have experience</p>

          <a href="filling.php" class="btn btn-primary">get this</a>

        </div>

      </div>

    </div>

  </div>

</div>
```

```
</div>

<div class="container">

<a href="filling.html" class="btn btn-primary">next</a>

<br>

<hr>

<p><a href="welcome.html" class="btn btn-primary">back</a></p>
```

```
</div>
```

```
<script src="https://cdn.jsdelivr.net/npm/bootstrap@5.1.3/dist/js/bootstrap.bundle.min.js" integrity="sha384-
ka7Sk0Gln4gmtz2MlQnikTl wXgYsOg+OMhuP+IIRH9sENBO0LRn5q+8nbTov4+lp"
crossorigin="anonymous"></script>
```

```
</body>

</html>
```

## Filling page for resume:filling.php

```
<!DOCTYPE html>

<html lang="en">

<head>

  <meta charset="UTF-8">

  <meta http-equiv="X-UA-Compatible" content="IE=edge">

  <meta name="viewport" content="width=device-width, initial-scale=1.0">

  <title>Document</title>

  <link href="https://cdn.jsdelivr.net/npm/bootstrap@5.1.3/dist/css/bootstrap.min.css" rel="stylesheet"
integrity="sha384-1BmE4kWBq78iYhFIdvKuhfTAU6auU8tT94WrHftjDbrCEXSU1oBoqyl2QvZ6jIW3"
crossorigin="anonymous">

</head>

<body>

  <div class="row no-gutters">
```

```
<div class="col no-gutters">
  <h3>PERSONAL INFORMATION</h3>
  <div class="perinfo">
    <label for="name">NAME: </label>
    <input type="text" name="" id="name" placeholder="enter your name" class="form-control">
  </div>
  <div class="perinfo">
    <label for="phone">PHONE NO: </label>
    <input type="text" name="" id="phone no" placeholder="enter your phone no" class="form-control">
  </div>
  <div class="perinfo">
    <label for="address">ADDRESS: </label>
    <textarea type="text" name="" id="address" placeholder="enter your address" class="form-control"></textarea>
  </div>
  <div class="perinfo">
    <label for="name">ABOUT: </label>
    <textarea type="text" name="" id="about" placeholder="enter your address" class="form-control"></textarea>
  </div>
  <div class="perinfo">
    <label for="email">EMAIL ID: </label>
    <input type="email" name="" id="email" placeholder="enter your email id" class="form-control">
  </div>
  <div class="perinfo">
    <label for="linkdin">LINKDIN ID: </label>
    <input type="email" name="" id="linkdin" placeholder="enter your linkdin id" class="form-control">
  </div>
  <div class="perinfo">
    <label for="dob">NAME: </label>
    <input type="date" name="" id="dob" placeholder="enter your dob" class="form-control">
  </div>
```

```
<div class="leftside"></div>

</div>

<div class="col no-gutters">

  <h3>PROFESSIONAL INFORMATION</h3>

  <div class="perinfo">

    <label for="work experience">WORKEXPRIENCE : </label>

    <textarea type="text" name="" id="workexp" placeholder="workexperience" class="form-control"></textarea>

  </div>

  <div class="perinfo">

    <label for="skills">SKILLS: </label>

    <textarea type="" name="" id="skills" placeholder="what are your skills" class="form-control"></textarea>

  </div>

  <div class="perinfo">

    <label for="eduq">EDUCATIONAL QUALIFICATION: </label>

    <textarea type="text" name="" id="eduq" placeholder="educational qualification" class="form-control"></textarea>

  </div>

  <div class="perinfo">

    <label for="intrests">INTRESTS : </label>

    <textarea type="text" name="" id="intrests" placeholder="what are your other intrests" class="form-control"></textarea>

  </div>

  <div class="perinfo">

    <label for="intrests"> OTHER INTRESTS : </label>

    <textarea type="text" name="" id="intrests" placeholder="what are your other intrests" class="form-control"></textarea>

  </div>

  <div class="perinfo">

    <label for="intrests"> UPLOAD YOUR PHOTO : </label>

    <textarea type="file" name="" id="intrests" placeholder="upload your photo" class="form-control"></textarea>

  </div>
```

```
<div class="rightside"></div>

</div>
```

```
</div>
```

```
</body>
```

```
</html>
```

## Filling stylesheet:filling.css

```
.center{
    text-align: center;
}

.leftside, .rightside{
    height: 100vh;
    width: 100%;
}

*{
    margin: 0;
    padding: 0;
}
```

## CONFIGURE:CONFIG.PHP

```
<?php
```

```
/*
```

This file contains database configuration assuming you are running mysql using user "root" and password ""

```
*/
```

```
define('DB_SERVER', 'localhost');
define('DB_USERNAME', 'root');
define('DB_PASSWORD', '');
define('DB_NAME', 'project');

// Try connecting to the Database
$conn = mysqli_connect(DB_SERVER, DB_USERNAME, DB_PASSWORD, DB_NAME);

//Check the connection
if($conn == false){
    die('Error: Cannot connect');
}

?>

<h1>hello</h1>
```

#### BIBLIOGRAPHY

<https://www.w3schools.com>

<https://www.geeksforgeeks.org>

<https://freefrontend.com>

<https://www.takeiteasyengineers.com>

<https://css-tricks.com>

[https://dev.to/mychi\\_darko/php-tips-and-tricks-4kpn](https://dev.to/mychi_darko/php-tips-and-tricks-4kpn)

