

Shoppy Sales Dashboard

Quarter

Qtr 1

Qtr 2

Qtr 3

Qtr 4

State

All

161K

Sum of Amount

26K

Sum of Profit

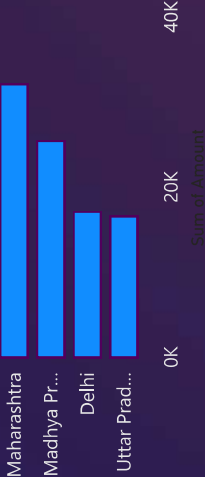
2008

Sum of Quantity

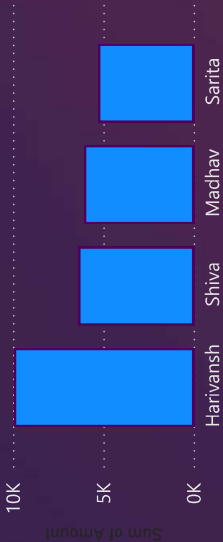
44K

Sum of Aov

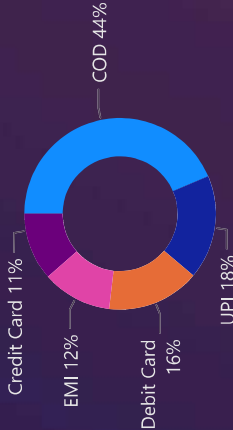
Sum of Amount by State



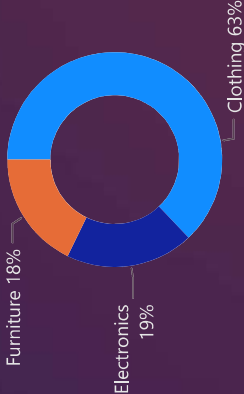
Sum of Amount by CustomerName




Sum of Quantity, Sum of Quantity and Sum of Quantity by PaymentMode



Sum of Quantity by Category



Profit by Month



Sum of Profit by Sub-Category

