

Snipping Tool

Screenshot copied to  
Select here to mark u

Search    

- Abc Assets
- Abc Category
- Abc Constituency
- Abc Education
- Abc Gender
- Abc Liabilities
- Abc Name
- Abc Party
- Ⓢ State
- Abc Symbol
- Abc Measure Names

### Parameters

# Top n

### iii Columns

≡ Rows

Party

☐ Circle

Color Size Label

Detail  
Tooltip

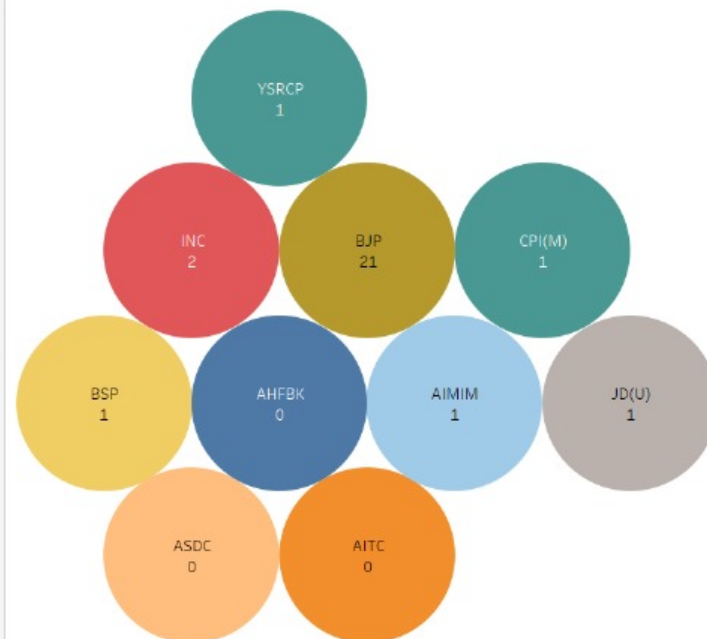
Top n

Party

**Σ** SUM(Winner)

Party

Sheet 7

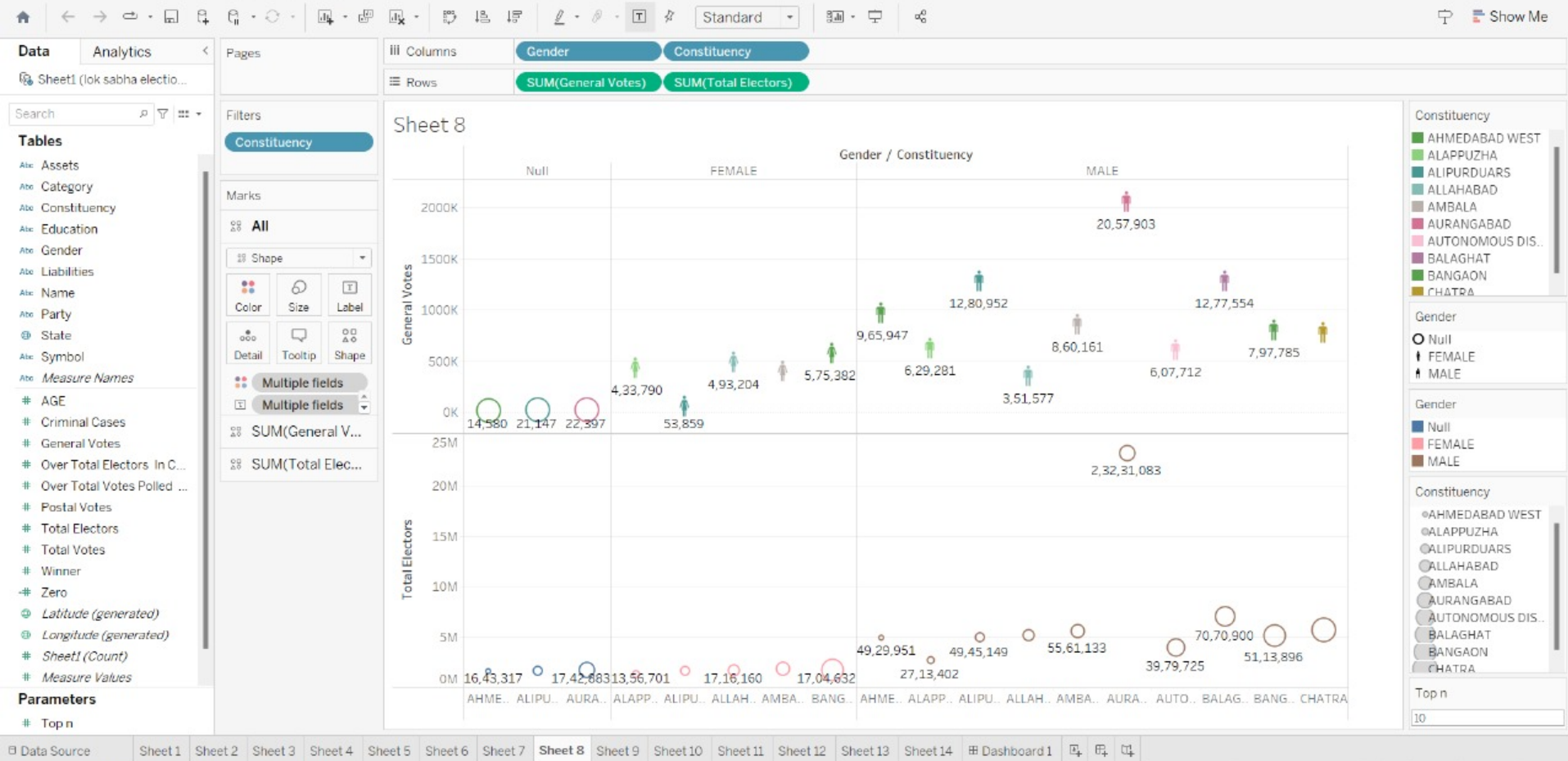


Top n

10

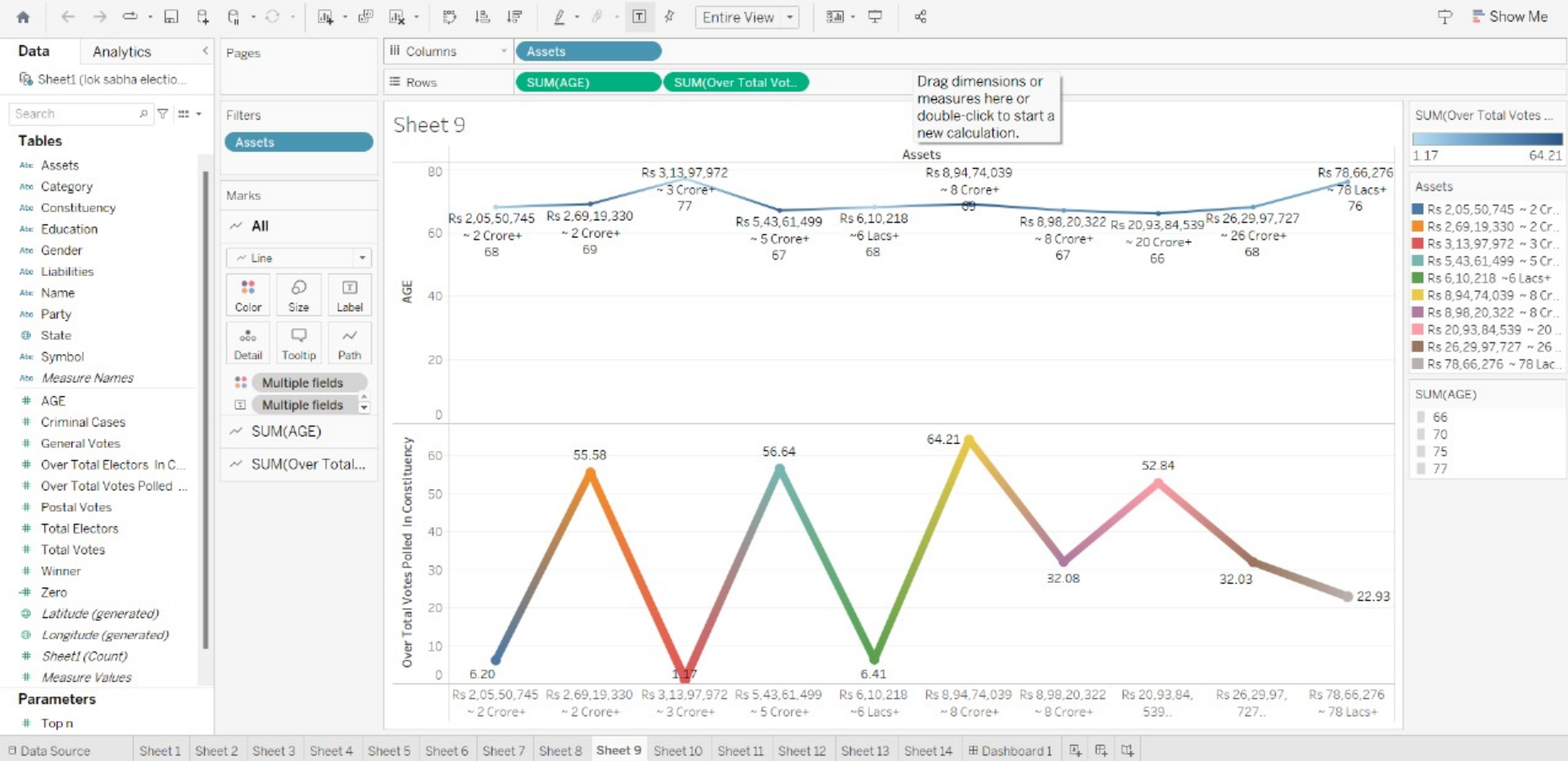
Data Source	Sheet 1	Sheet 2	Sheet 3	Sheet 4	Sheet 5	Sheet 6	Sheet 7	Sheet 8	Sheet 9	Sheet 10	Sheet 11	Sheet 12	Sheet 13	Sheet 14	# Dashboard 1			
-------------	---------	---------	---------	---------	---------	---------	---------	---------	---------	----------	----------	----------	----------	----------	---------------	--	--	--

10 marks    1 row by 1 column    SUM(Winner): 28



36 marks 2 rows by 18 columns SUM(General Votes): 11,627,917







Home | Navigation | Search | Show Me

**Data** | Analytics | Pages

Sheet1 (lok sabha electio...)

Search | Filters

**Tables**

- Assets
- Category
- Constituency
- Education
- Gender
- Liabilities
- Name
- Party
- State
- Symbol
- Measure Names
- AGE
- Criminal Cases
- General Votes
- Over Total Electors. In C...
- Over Total Votes Polled ...
- Postal Votes
- Total Electors
- Total Votes
- Winner
- Zero
- Latitude (generated)
- Longitude (generated)
- Sheet1 (Count)
- Measure Values

**Parameters**

- Top n

**Columns** | Education

**Rows** | Category

**Filters**

**Marks**

Automatic

Color | Size | Text

Detail | Tooltip

SUM(Winner)

**Sheet 11**

Education

Category	Null	5th P..	8th P..	10th ..	12th ..	Docto..	Gradu..	Gradu..	Litera..	Others	Post ..
Null	0										
GENERAL				2	1	3	2	3	1	2	4
SC		0	0	1	1	1	2	0	0		2
ST			1		1		1	0			0



Data Analytics <

Search 

## Tables

- Alt: Assets
- Alt: Category
- Alt: Constituency
- Alt: Education
- Alt: Gender
- Alt: Liabilities
- Alt: Name
- Alt: Party
- ④ State
- Alt: Symbol
- Alt: *Measure Names*
- # AGE
- # Criminal Cases
- # General Votes
- # Over Total Electors In C...
- # Over Total Votes Polled ...
- # Postal Votes
- # Total Electors
- # Total Votes
- # Winner
- # Zero
- ④ *Latitude (generated)*
- ④ *Longitude (generated)*
- # *Sheet1 (Count)*
- # *Measure Values*

### Parameters






- # Top n

Pages
-------

### Filters

Q. No.	Ans.	Marks
1	1	1
2	2	1
3	3	1
4	4	1
5	5	1
6	6	1
7	7	1
8	8	1
9	9	1
10	10	1
11	11	1
12	12	1
13	13	1
14	14	1
15	15	1
16	16	1
17	17	1
18	18	1
19	19	1
20	20	1
21	21	1
22	22	1
23	23	1
24	24	1
25	25	1
26	26	1
27	27	1
28	28	1
29	29	1
30	30	1
31	31	1
32	32	1
33	33	1
34	34	1
35	35	1
36	36	1
37	37	1
38	38	1
39	39	1
40	40	1
41	41	1
42	42	1
43	43	1
44	44	1
45	45	1
46	46	1
47	47	1
48	48	1
49	49	1
50	50	1
51	51	1
52	52	1
53	53	1
54	54	1
55	55	1
56	56	1
57	57	1
58	58	1
59	59	1
60	60	1
61	61	1
62	62	1
63	63	1
64	64	1
65	65	1
66	66	1
67	67	1
68	68	1
69	69	1
70	70	1
71	71	1
72	72	1
73	73	1
74	74	1
75	75	1
76	76	1
77	77	1
78	78	1
79	79	1
80	80	1
81	81	1
82	82	1
83	83	1
84	84	1
85	85	1
86	86	1
87	87	1
88	88	1
89	89	1
90	90	1
91	91	1
92	92	1
93	93	1
94	94	1
95	95	1
96	96	1
97	97	1
98	98	1
99	99	1
100	100	1

Automatic

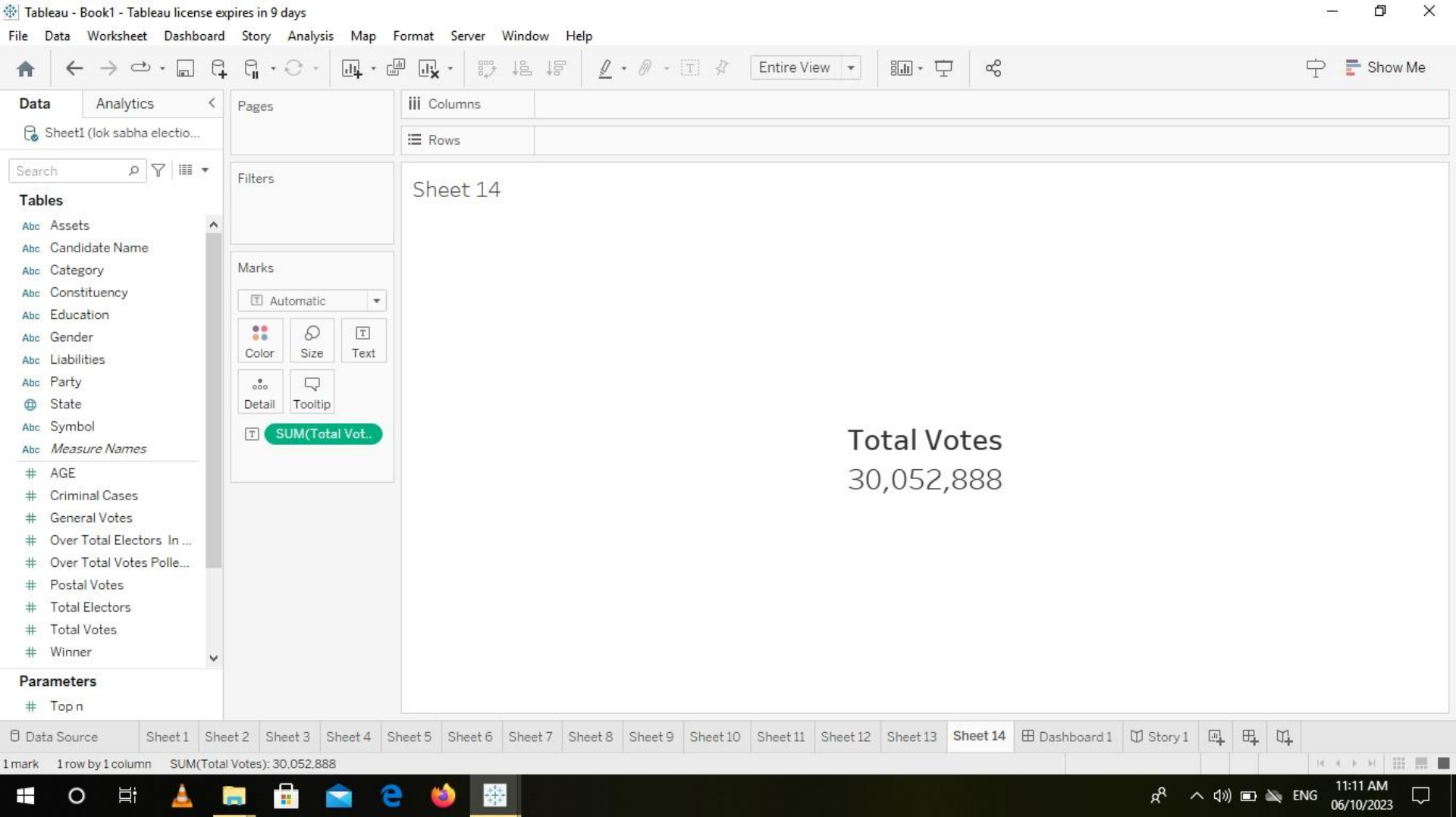
		
Color	Size	Text
		
Detail	Tooltip	

**CNT (Criminal)**

iii Columns


Sheet 13





×  
□  
□

Sheet 2



Sheet 14

Total Votes  
3,005,288

Sheet 6

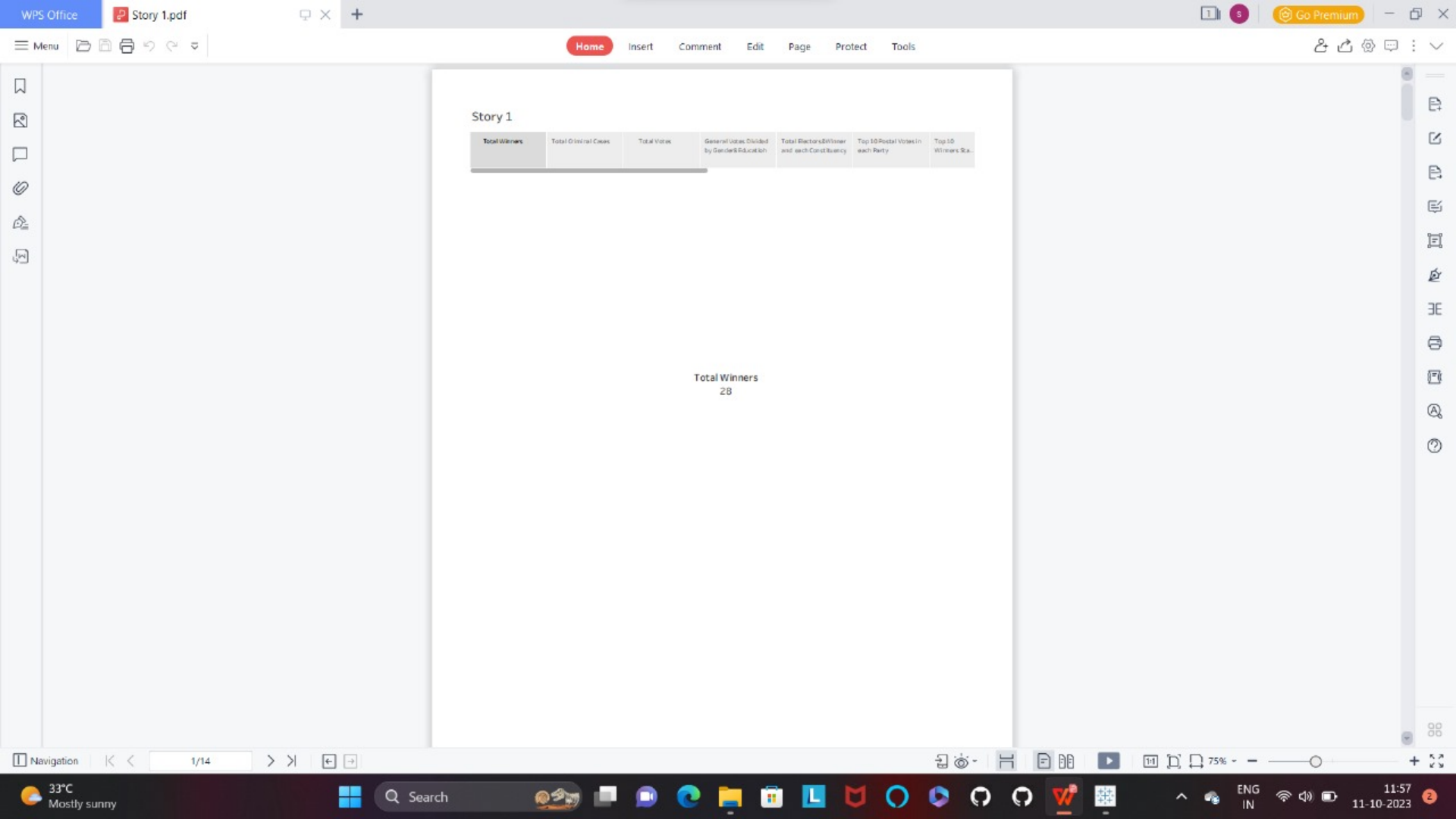


Sheet 3

Sheet 9

☐ Show dashboard title

📄 Data Source
Sheet 1
Sheet 2
Sheet 3
Sheet 4
Sheet 5
Sheet 6
Sheet 7
Sheet 8
Sheet 9
Sheet 10
Sheet 11
Sheet 12
Sheet 13
Sheet 14
📊 Dashboard 1
📖 Story 1
🔍
🔍
🔍



### Story 1

Total Winners	Total Criminal Cases	Total Votes	General Votes Divided by Gender & Education	Total Electors & Winner and each Constituency	Top 10 Postal Votes in each Party	Top 10 Winners Sta...
---------------	----------------------	-------------	---	---	-----------------------------------	-----------------------

Total Winners  
28