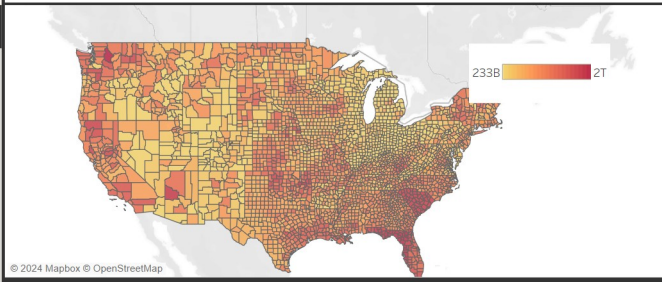




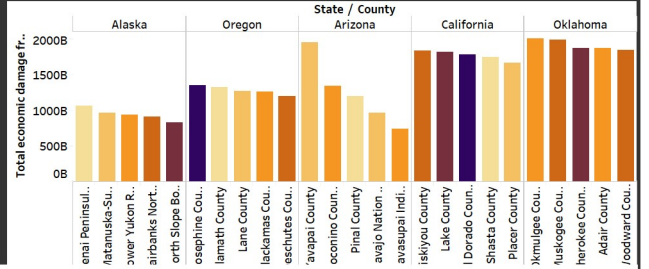
## Economic impact

Disaster Name	Fiscal devastation per calamity	
Drought	Drought	\$114,258,968,000
Earthquake	Earthquake	\$194,819,998,000
Extreme weather	Extreme weather	\$964,277,490,000
Flood	Flood	\$431,470,501,000
Storm	Storm	\$618,845,000,000
Wildfire	Wildfire	\$79,872,132,000

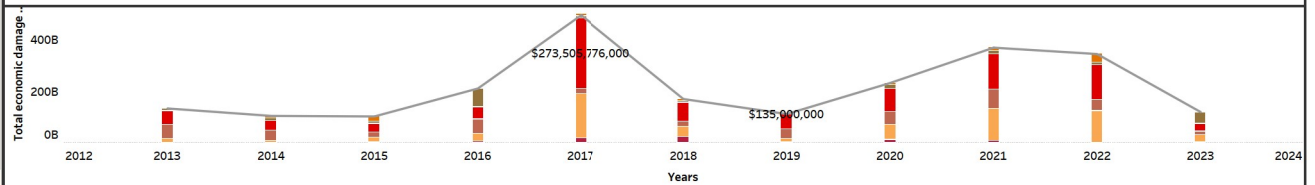
County-wise Economic loss



Top 5 states and Top 5 Counties economic loss



Natural Disaster impact over US Economy



- Entity
- ☒ Drought
- ☒ Earthquake
- ☒ Extreme weather
- ☒ Flood
- ☒ Storm
- ☒ Wildfire

- Entity
- ☒ Drought
- ☒ Earthquake
- ☒ Extreme weather
- ☒ Flood
- ☒ Storm
- ☒ Wildfire

- County
- ☒ Abbeville County
- ☒ Absentee Shawnee
- ☒ Acadia Parish
- ☒ Accomack County
- ☒ Ada County
- ☒ Adair County

- State
- ☒ Alabama
- ☒ Alaska
- ☒ American Samoa
- ☒ Arizona
- ☒ Arkansas
- ☒ California