

Dental X-Ray Segmentation with Deep Learning using VGG16 and U-Net Architectures



```
import numpy as np
import pandas as pd

import json
import numpy as np
import cv2
import os
import matplotlib.pyplot as plt

def load_json(json_path):
    with open(json_path, 'r') as f:
        data = json.load(f)
    return data

json_path = '/kaggle/input/dental-x-ray-computacional-vision-segmentation/train_annotations.coco.json'
data = load_json(json_path)

def parse_json(data):
    categories = {cat['id']: cat['name'] for cat in
data['categories']}
    images = {img['id']: img['file_name'] for img in data['images']}

    return categories, images

categories, images = parse_json(data)
```

```

print("Categorias:", categories)
print("Imagens:", images)

categories_df = pd.DataFrame(list(categories.items()),
                             columns=['Category_ID', 'Category_Name'])

images_df = pd.DataFrame(list(images.items()), columns=['Image_ID',
                                                        'File_Name'])

```

categories_df

	Category_ID	Category_Name
0	0	vzrad2
1	1	Caries
2	2	Crown
3	3	Filling
4	4	Implant
5	5	Malaligned
6	6	Mandibular Canal
7	7	Missing teeth
8	8	Periapical lesion
9	9	Retained root
10	10	Root Canal Treatment
11	11	Root Piece
12	12	croen
13	13	impacted tooth
14	14	maxillary sinus

images_df

	Image_ID	File_Name
0	0	1452650000-jpg_png_jpg.rf.1d73675b99c6c1afe90c...
1	1	3975890000-jpg_png_jpg.rf.1d1b03af3734eba73e9d...
2	2	4054820000-jpg_png_jpg.rf.1d4a4d0a6fd081280376...
3	3	3794860000-jpg_png_jpg.rf.1cb8e683ddd8a1131d0f...
4	4	3867370000-jpg_png_jpg.rf.1d45c92826c5c0473400...
...
4767	4767	3743530000-jpg_png_jpg.rf.c51fe9f316538987da7d...
4768	4768	6d10fc03-Jalili_Hojat_48yo_15112020_155848_jpg...
4769	4769	3762090000-jpg_png_jpg.rf.c4a1faf7cc6ef1f08e48...
4770	4770	4164320000_jpg.rf.c508db7a248aa5d584ade3afecad...
4771	4771	cropped_JASPAL-SINGH_2023-10-21135902_1_png.rf...

[4772 rows x 2 columns]

```

def load_image_and_mask(image_path, mask_path):
    image = cv2.imread(image_path)
    image = cv2.cvtColor(image, cv2.COLOR_BGR2RGB)
    mask = cv2.imread(mask_path, cv2.IMREAD_GRAYSCALE)
    return image, mask

```

```
def plot_images_with_masks(images, masks, categories, category_names):
    fig, axes = plt.subplots(nrows=2, ncols=4, figsize=(10, 10))
    for i, (image_path, mask_path, category) in enumerate(zip(images,
masks, categories)):
        image, mask = load_image_and_mask(image_path, mask_path)
        row, col = divmod(i, 4)
        ax_image = axes[0, col]
        ax_image.imshow(image)
        ax_image.axis('off')
        ax_image.set_title(f"Categoria: {category_names[category]}")
        ax_mask = axes[1, col]
        ax_mask.imshow(image)
        ax_mask.imshow(mask, cmap='jet', alpha=0.55)
        ax_mask.axis('off')
    plt.subplots_adjust(wspace=0, hspace=0)
    plt.tight_layout()
    plt.show()
```

```
category_names = {0: 'vzrad2', 1: 'Caries', 2: 'Crown', 3: 'Filling'}
```

```
image_dir = '/kaggle/input/dental-x-ray-computacional-vision-
segmentation/Dental_X_Ray/train'
```

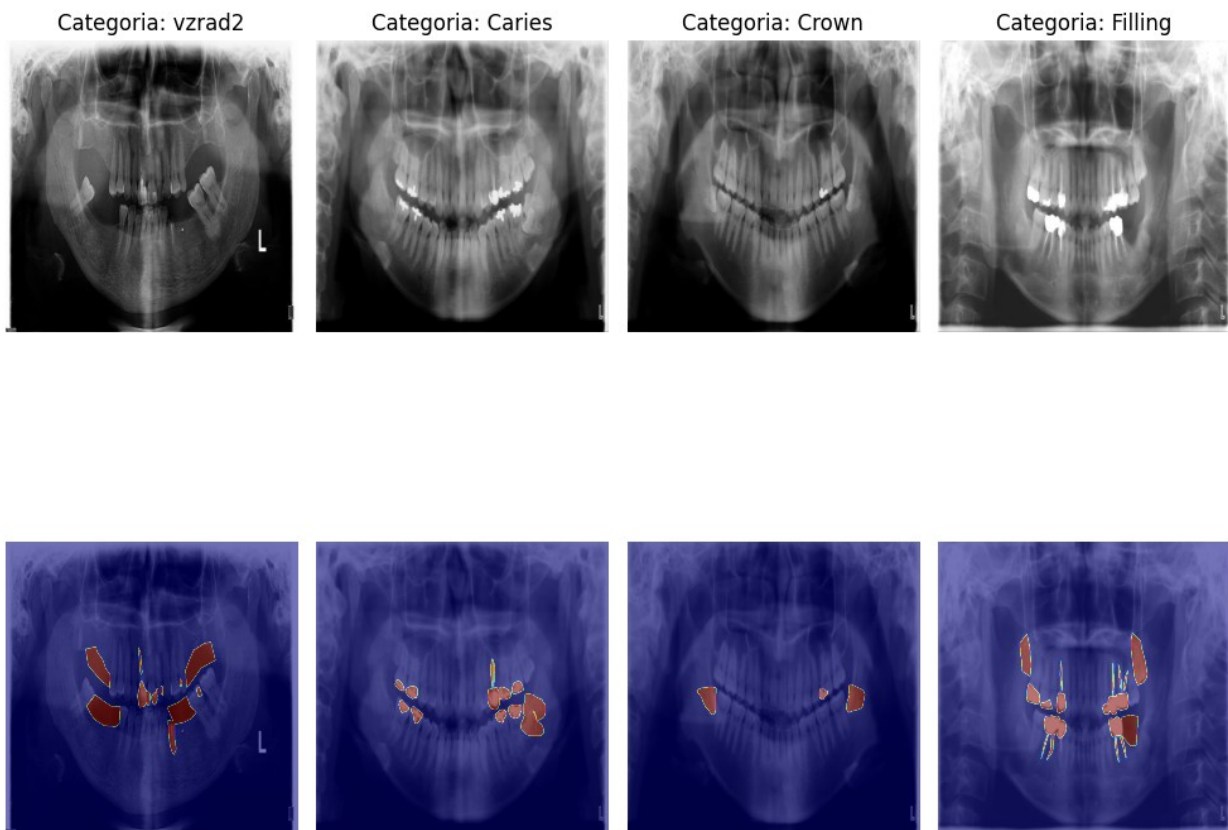
```
mask_dir = '/kaggle/input/dental-x-ray-computacional-vision-
segmentation/Dental_X_Ray/train/train_mask'
```

```
images = [
    os.path.join(image_dir, '0a4f2d22-
Hematian_Fariba_57y_31052021_132542_jpg.rf.6bfcf8cfb273a9a0767ea25499d
a98bc.jpg'),
    os.path.join(image_dir, '3975890000-
jpg_png_jpg.rf.1d1b03af3734eba73e9d12a295578027.jpg'),
    os.path.join(image_dir, '4054820000-
jpg_png_jpg.rf.1d4a4d0a6fd081280376d10fc085cffa.jpg'),
    os.path.join(image_dir, '3794860000-
jpg_png_jpg.rf.1cb8e683ddd8a1131d0ffd0c53ee4ac0.jpg')
]
```

```
masks = [
    os.path.join(mask_dir, '0a4f2d22-
Hematian_Fariba_57y_31052021_132542_jpg.rf.6bfcf8cfb273a9a0767ea25499d
a98bc.jpg_mask.png'),
    os.path.join(mask_dir, '3975890000-
jpg_png_jpg.rf.1d1b03af3734eba73e9d12a295578027.jpg_mask.png'),
    os.path.join(mask_dir, '4054820000-
jpg_png_jpg.rf.1d4a4d0a6fd081280376d10fc085cffa.jpg_mask.png'),
    os.path.join(mask_dir, '3794860000-
jpg_png_jpg.rf.1cb8e683ddd8a1131d0ffd0c53ee4ac0.jpg_mask.png')
]
```

```
categories = [0, 1, 2, 3]
```

```
plot_images_with_masks(images, masks, categories, category_names)
```



```
from PIL import Image
from tensorflow.keras.applications import VGG16
from tensorflow.keras.layers import Input, Conv2D, MaxPooling2D,
Conv2DTranspose, concatenate
from tensorflow.keras.models import Model
from tensorflow.keras.optimizers import Adam

def load_annotations(json_path):
    with open(json_path, 'r') as f:
        annotations = json.load(f)
    return annotations

def load_image_and_mask(image_path, mask_path, target_size=(256,
256)):
    image = Image.open(image_path).convert('RGB')
    mask = Image.open(mask_path).convert('L')
    image = image.resize(target_size, Image.Resampling.LANCZOS)
    mask = mask.resize(target_size, Image.Resampling.LANCZOS)
    image = np.array(image)
    mask = np.array(mask)
    return image, mask
```

```

def visualize_batch(images, masks):
    batch_size = len(images)
    fig, axes = plt.subplots(batch_size, 2, figsize=(10, batch_size *
5))
    for i in range(batch_size):
        ax_image = axes[i, 0]
        ax_image.imshow(images[i])
        ax_image.axis('off')
        ax_mask = axes[i, 1]
        ax_mask.imshow(masks[i], cmap='gray')
        ax_mask.axis('off')
    plt.tight_layout()
    plt.show()

def dataset_generator(image_dir, mask_dir, annotations, batch_size,
target_size=(256, 256)):
    image_info = annotations['images']
    while True:
        np.random.shuffle(image_info)
        for batch_start in range(0, len(image_info), batch_size):
            images = []
            masks = []
            for i in range(batch_start, min(batch_start + batch_size,
len(image_info))):
                image_data = image_info[i]
                image_filename = image_data['file_name']
                image_path = os.path.join(image_dir, image_filename)
                mask_filename = f"{image_filename}_mask.png"
                mask_path = os.path.join(mask_dir, mask_filename)
                try:
                    image, mask = load_image_and_mask(image_path,
mask_path, target_size)
                except (FileNotFoundError, ValueError) as e:
                    print(f"Error loading image or mask: {e}")
                    continue
                images.append(image / 255.0)
                masks.append(mask / 255.0)
            yield np.array(images), np.array(masks)

def unet_vgg16_model(input_shape):
    vgg_base = VGG16(weights='imagenet', include_top=False,
input_shape=input_shape)
    for layer in vgg_base.layers:
        layer.trainable = False

    inputs = vgg_base.input
    c1 = vgg_base.get_layer('block1_conv2').output
    p1 = MaxPooling2D((2, 2))(c1)
    c2 = vgg_base.get_layer('block2_conv2').output

```

```

p2 = MaxPooling2D((2, 2))(c2)
c3 = vgg_base.get_layer('block3_conv3').output
c4 = vgg_base.get_layer('block4_conv3').output

u5 = Conv2DTranspose(256, (2, 2), strides=(2, 2), padding='same')
(c4)
u5 = concatenate([u5, c3])
c5 = Conv2D(256, (3, 3), activation='relu', padding='same')(u5)
c5 = Conv2D(256, (3, 3), activation='relu', padding='same')(c5)

u6 = Conv2DTranspose(128, (2, 2), strides=(2, 2), padding='same')
(c5)
u6 = concatenate([u6, c2])
c6 = Conv2D(128, (3, 3), activation='relu', padding='same')(u6)
c6 = Conv2D(128, (3, 3), activation='relu', padding='same')(c6)

u7 = Conv2DTranspose(64, (2, 2), strides=(2, 2), padding='same')
(c6)
u7 = concatenate([u7, c1])
c7 = Conv2D(64, (3, 3), activation='relu', padding='same')(u7)
c7 = Conv2D(64, (3, 3), activation='relu', padding='same')(c7)

outputs = Conv2D(1, (1, 1), activation='sigmoid')(c7)
model = Model(inputs=[inputs], outputs=[outputs])
return model

input_shape = (256, 256, 3)
batch_size = 8

train_image_dir = '/kaggle/input/dental-x-ray-computacional-vision-segmentation/Dental_X_Ray/train'
train_mask_dir = '/kaggle/input/dental-x-ray-computacional-vision-segmentation/Dental_X_Ray/train/train_mask'
train_annotation_file = '/kaggle/input/dental-x-ray-computacional-vision-segmentation/train_annotations.coco.json'

valid_image_dir = '/kaggle/input/dental-x-ray-computacional-vision-segmentation/Dental_X_Ray/valid'
valid_mask_dir = '/kaggle/input/dental-x-ray-computacional-vision-segmentation/Dental_X_Ray/valid/valid_mask'
valid_annotation_file = '/kaggle/input/dental-x-ray-computacional-vision-segmentation/valid_annotations.coco.json'

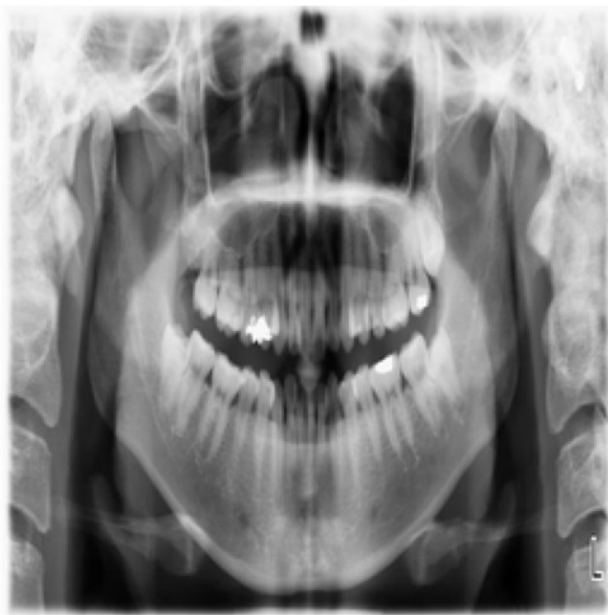
train_annotations = load_annotations(train_annotation_file)
valid_annotations = load_annotations(valid_annotation_file)

train_data_gen = dataset_generator(train_image_dir, train_mask_dir,
train_annotations, batch_size, target_size=(256, 256))
valid_data_gen = dataset_generator(valid_image_dir, valid_mask_dir,
valid_annotations, batch_size, target_size=(256, 256))

```

```
images, masks = next(train_data_gen)
visualize_batch(images, masks)

train_steps_per_epoch = len(train_annotations['images']) // batch_size
valid_steps_per_epoch = len(valid_annotations['images']) // batch_size
```




```
model = unet_vgg16_model(input_shape)
model.compile(optimizer=Adam(), loss='binary_crossentropy',
metrics=['accuracy'])
```

Downloading data from https://storage.googleapis.com/tensorflow/keras-applications/vgg16/vgg16_weights_tf_dim_ordering_tf_kernels_notop.h5
58889256/58889256 _____ 0s 0us/step

```
history = model.fit(
    train_data_gen,
    steps_per_epoch=train_steps_per_epoch,
    validation_data=valid_data_gen,
    validation_steps=valid_steps_per_epoch,
    epochs=7,
    verbose=1
)
```

Epoch 1/7

WARNING: All log messages before absl::InitializeLog() is called are written to STDERR

I0000 00:00:1726821179.907524 150 service.cc:145] XLA service 0x7cc27c0090d0 initialized for platform CUDA (this does not guarantee that XLA will be used). Devices:
I0000 00:00:1726821179.907578 150 service.cc:153] StreamExecutor device (0): Tesla T4, Compute Capability 7.5
I0000 00:00:1726821179.907582 150 service.cc:153] StreamExecutor device (1): Tesla T4, Compute Capability 7.5
I0000 00:00:1726821209.950081 150 device_compiler.h:188] Compiled cluster using XLA! This line is logged at most once for the lifetime of the process.

596/596 _____ 253s 369ms/step - accuracy: 0.9528 - loss: 0.1276 - val_accuracy: 0.9731 - val_loss: 0.0403

Epoch 2/7

596/596 _____ 199s 335ms/step - accuracy: 0.9683 - loss: 0.0510 - val_accuracy: 0.9730 - val_loss: 0.0404

Epoch 3/7

596/596 _____ 185s 311ms/step - accuracy: 0.9681 - loss: 0.0486 - val_accuracy: 0.9738 - val_loss: 0.0350

Epoch 4/7

596/596 _____ 184s 309ms/step - accuracy: 0.9687 - loss: 0.0443 - val_accuracy: 0.9737 - val_loss: 0.0360

Epoch 5/7

596/596 _____ 183s 307ms/step - accuracy: 0.9691 - loss: 0.0416 - val_accuracy: 0.9739 - val_loss: 0.0364

Epoch 6/7

596/596 _____ 180s 303ms/step - accuracy: 0.9697 - loss: 0.0386 - val_accuracy: 0.9740 - val_loss: 0.0359

Epoch 7/7

596/596 ————— 178s 299ms/step - accuracy: 0.9707 -
loss: 0.0357 - val_accuracy: 0.9737 - val_loss: 0.0350

```
from sklearn.metrics import f1_score, roc_auc_score

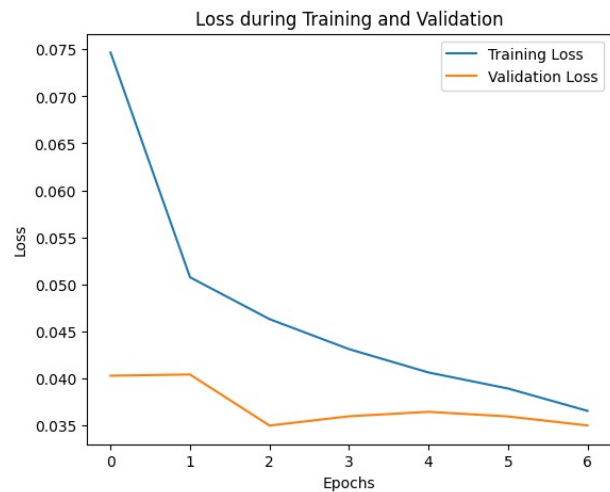
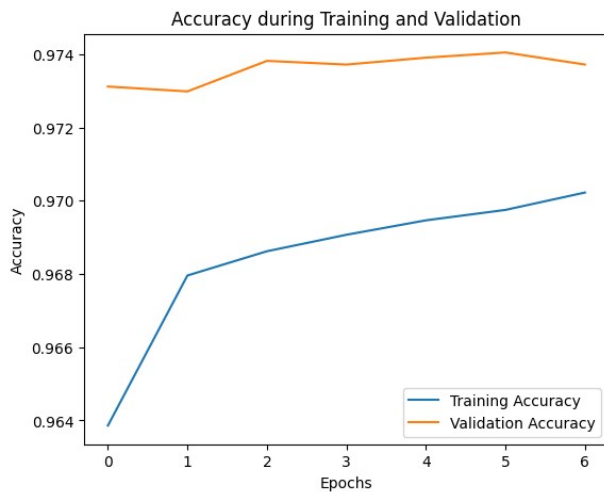
def plot_training_metrics(history):
    plt.figure(figsize=(14, 5))

    plt.subplot(1, 2, 1)
    plt.plot(history.history['accuracy'], label='Training Accuracy')
    plt.plot(history.history['val_accuracy'], label='Validation Accuracy')
    plt.title('Accuracy during Training and Validation')
    plt.xlabel('Epochs')
    plt.ylabel('Accuracy')
    plt.legend()

    plt.subplot(1, 2, 2)
    plt.plot(history.history['loss'], label='Training Loss')
    plt.plot(history.history['val_loss'], label='Validation Loss')
    plt.title('Loss during Training and Validation')
    plt.xlabel('Epochs')
    plt.ylabel('Loss')
    plt.legend()

    plt.show()

plot_training_metrics(history)
```



```
model.save('vgg16_unet_model.h5')
```

Test

```
import numpy as np
import matplotlib.pyplot as plt
from sklearn.metrics import f1_score, roc_auc_score, roc_curve,
classification_report, accuracy_score

def evaluate_model(model, data_gen, steps):
    y_true = []
    y_pred = []

    for i in range(steps):
        x_batch, y_batch = next(data_gen)
        predictions = model.predict(x_batch)
        predictions_bin = (predictions >= 0.5).astype(np.int32)
        y_true.extend(y_batch.flatten())
        y_pred.extend(predictions_bin.flatten())

        if i % 20 == 0:
            plot_single_prediction(x_batch, y_batch, predictions_bin)

    y_true = np.array(y_true)
    y_pred = np.array(y_pred)

    print(f"Unique values in y_true: {np.unique(y_true)}")
    print(f"Unique values in y_pred: {np.unique(y_pred)}")

    if np.array_equal(np.unique(y_true), [0, 1]) and
np.array_equal(np.unique(y_pred), [0, 1]):
        f1 = f1_score(y_true, y_pred)
        auc = roc_auc_score(y_true, y_pred)

        print(f'F1-Score: {f1}')
        print(f'AUC: {auc}')

        fpr, tpr, _ = roc_curve(y_true, y_pred)
        plt.figure()
        plt.plot(fpr, tpr, marker='.')
        plt.title('ROC Curve')
        plt.xlabel('False Positive Rate')
        plt.ylabel('True Positive Rate')
        plt.show()

        print(classification_report(y_true, y_pred))
    else:
        print("Error: y_true or y_pred is not in the expected binary
format.")

def plot_single_prediction(images, masks_true, masks_pred):
    image = images[0]
```

```

mask_true = masks_true[0]
mask_pred = masks_pred[0]
mask_true_bin = (mask_true >= 0.5).astype(np.int32)
accuracy = accuracy_score(mask_true_bin.flatten(),
mask_pred.flatten())

fig, ax = plt.subplots(1, 3, figsize=(15, 5))
ax[0].imshow(image)
ax[0].set_title('Original Image')
ax[0].axis('off')
ax[1].imshow(mask_true.squeeze(), cmap='gray')
ax[1].set_title('Original Mask')
ax[1].axis('off')
ax[2].imshow(image)
ax[2].imshow(mask_pred.squeeze(), cmap='jet', alpha=0.5)
ax[2].set_title(f'Predicted Mask (Accuracy: {accuracy:.2f})')
ax[2].axis('off')
plt.tight_layout()
plt.show()

test_image_dir = '/kaggle/input/dental-x-ray-computacional-vision-
segmentation/Dental X_Ray/test'
test_mask_dir = '/kaggle/input/dental-x-ray-computacional-vision-
segmentation/Dental X_Ray/test/test_mask'
test_annotation_file = '/kaggle/input/dental-x-ray-computacional-
vision-segmentation/test_annotations.coco.json'
test_annotations = load_annotations(test_annotation_file)

test_data_gen = dataset_generator(test_image_dir, test_mask_dir,
test_annotations, batch_size, target_size=(256, 256))
test_steps = len(test_annotations['images']) // batch_size

evaluate_model(model, test_data_gen, test_steps)


Error loading image or mask: [Errno 2] No such file or directory:
'/kaggle/input/dental-x-ray-computacional-vision-segmentation/Dental
X_Ray/test/2691340000-
jpg_png_jpg.rf.cb7c763aa81a2c4c5584af3d8be8c271.jpg'
Error loading image or mask: [Errno 2] No such file or directory:
'/kaggle/input/dental-x-ray-computacional-vision-segmentation/Dental
X_Ray/test/2939710000-
jpg_png_jpg.rf.8fb9d5a77d7f6e30bdd8b93e0b50cfff.jpg'
Error loading image or mask: [Errno 2] No such file or directory:
'/kaggle/input/dental-x-ray-computacional-vision-segmentation/Dental
X_Ray/test/045b3b84-PIRI_NAJME_2020-02-
18184406_jpg.rf.b561dab76cb538a94536944cfff81ef1c.jpg'

2024-09-20 08:58:20.754222: E
external/local_xla/xla/service/slow_operation_alarm.cc:65] Trying
algorithm eng12{k11=2} for conv (f32[5,128,128,128]{3,2,1,0}, u8[0]

```

```
{0}) custom-call(f32[5,128,128,128]{3,2,1,0}, f32[128,128,3,3]
{3,2,1,0}, f32[128]{0}), window={size=3x3 pad=1_1x1_1},
dim_labels=bf01_oi01->bf01,
custom_call_target="__cudnn$convBiasActivationForward",
backend_config={"operation_queue_id":"0","wait_on_operation_queues":
[],"cudnn_conv_backend_config":
{"conv_result_scale":1,"activation_mode":"kRelu","side_input_scale":0,
"leakyrelu_alpha":0}} is taking a while...
2024-09-20 08:58:21.511911: E
external/local_xla/xla/service/slow_operation_alarm.cc:133] The
operation took 1.757894678s
Trying algorithm eng12{k11=2} for conv (f32[5,128,128,128]{3,2,1,0},
u8[0]{0}) custom-call(f32[5,128,128,128]{3,2,1,0}, f32[128,128,3,3]
{3,2,1,0}, f32[128]{0}), window={size=3x3 pad=1_1x1_1},
dim_labels=bf01_oi01->bf01,
custom_call_target="__cudnn$convBiasActivationForward",
backend_config={"operation_queue_id":"0","wait_on_operation_queues":
[],"cudnn_conv_backend_config":
{"conv_result_scale":1,"activation_mode":"kRelu","side_input_scale":0,
"leakyrelu_alpha":0}} is taking a while...

1/1 _____ 12s 12s/step
```



```
Error loading image or mask: [Errno 2] No such file or directory:
'/kaggle/input/dental-x-ray-computacional-vision-segmentation/Dental
X_Ray/test/3238370000-
jpg_png_jpg.rf.6b28c1308c247280183c18693f38672b.jpg'
Error loading image or mask: [Errno 2] No such file or directory:
'/kaggle/input/dental-x-ray-computacional-vision-segmentation/Dental
X_Ray/test/2849340000-
jpg_png_jpg.rf.2978359d325c70a3e646ac9ea0c3a016.jpg'
1/1 _____ 13s 13s/step
1/1 _____ 0s 236ms/step
Error loading image or mask: [Errno 2] No such file or directory:
'/kaggle/input/dental-x-ray-computacional-vision-segmentation/Dental
X_Ray/test/2892140000-
```


```
jpg_png_jpg.rf.cc188cb96d0ef665d82415412ae96213.jpg'
Error loading image or mask: [Errno 2] No such file or directory:
'/kaggle/input/dental-x-ray-computacional-vision-segmentation/Dental
X_Ray/test/2960970000-
jpg_png_jpg.rf.c636b07fcc121a067ad042e0a060b92f.jpg'
1/1 _____ 0s 24ms/step
Error loading image or mask: [Errno 2] No such file or directory:
'/kaggle/input/dental-x-ray-computacional-vision-segmentation/Dental
X_Ray/test/2991120000-
jpg_png_jpg.rf.c6850a0dcb6de84559db19bdb8cfaf4c.jpg'
Error loading image or mask: [Errno 2] No such file or directory:
'/kaggle/input/dental-x-ray-computacional-vision-segmentation/Dental
X_Ray/test/2584880000-
jpg_png_jpg.rf.5e55c42021525bd0fe8a338f5f52a569.jpg'
1/1 _____ 0s 25ms/step
Error loading image or mask: [Errno 2] No such file or directory:
'/kaggle/input/dental-x-ray-computacional-vision-segmentation/Dental
X_Ray/test/1675950000-
jpg_png_jpg.rf.58c4d78d6a90166f3bf33c9d6da4354b.jpg'
1/1 _____ 0s 220ms/step
Error loading image or mask: [Errno 2] No such file or directory:
'/kaggle/input/dental-x-ray-computacional-vision-segmentation/Dental
X_Ray/test/1168170000-
jpg_png_jpg.rf.06c06f4c69b1279a5dc3e11c9be856d6.jpg'
1/1 _____ 0s 21ms/step
Error loading image or mask: [Errno 2] No such file or directory:
'/kaggle/input/dental-x-ray-computacional-vision-segmentation/Dental
X_Ray/test/225330000-
jpg_png_jpg.rf.ec48f2b4fdeef7185ac41fef8ee7c715.jpg'
Error loading image or mask: [Errno 2] No such file or directory:
'/kaggle/input/dental-x-ray-computacional-vision-segmentation/Dental
X_Ray/test/1315950000-
jpg_png_jpg.rf.6304b7f0f940fe4a69ae3a4f0446e1db.jpg'
1/1 _____ 0s 23ms/step
Error loading image or mask: [Errno 2] No such file or directory:
'/kaggle/input/dental-x-ray-computacional-vision-segmentation/Dental
X_Ray/test/1647340000-
jpg_png_jpg.rf.84b350db2b1f1fbe681ba23be432f734.jpg'
Error loading image or mask: [Errno 2] No such file or directory:
'/kaggle/input/dental-x-ray-computacional-vision-segmentation/Dental
X_Ray/test/09381672-JAMASBI_DAV00D_2020-08-
18114658_jpg.rf.96dae97f386d776f2cdb32eaaabce885.jpg'
Error loading image or mask: [Errno 2] No such file or directory:
'/kaggle/input/dental-x-ray-computacional-vision-segmentation/Dental
X_Ray/test/3033440000-
jpg_png_jpg.rf.bae7e2b52c474d14856da24ccee1daeb.jpg'
Error loading image or mask: [Errno 2] No such file or directory:
'/kaggle/input/dental-x-ray-computacional-vision-segmentation/Dental
X_Ray/test/1689640000-
```

```
jpg_png_jpg.rf.c46b45aa57c75fb13fd885f07e7b2464.jpg'
1/1 _____ 0s 222ms/step
Error loading image or mask: [Errno 2] No such file or directory:
'/kaggle/input/dental-x-ray-computacional-vision-segmentation/Dental
X_Ray/test/2106320000-
jpg_png_jpg.rf.676873d0f427c181369c0f9d0af495a0.jpg'
1/1 _____ 0s 21ms/step
Error loading image or mask: [Errno 2] No such file or directory:
'/kaggle/input/dental-x-ray-computacional-vision-segmentation/Dental
X_Ray/test/3061010000-
jpg_png_jpg.rf.663ef7f9b69cf6866024163576819e47.jpg'
1/1 _____ 0s 23ms/step
Error loading image or mask: [Errno 2] No such file or directory:
'/kaggle/input/dental-x-ray-computacional-vision-segmentation/Dental
X_Ray/test/16905307-B0RJSAZ_KOBRA_2020-06-
09112036_jpg.rf.1cddc8ffe7cb542113bfd4461c98efc.jpg'
1/1 _____ 0s 24ms/step
Error loading image or mask: [Errno 2] No such file or directory:
'/kaggle/input/dental-x-ray-computacional-vision-segmentation/Dental
X_Ray/test/1241450000-
jpg_png_jpg.rf.7f2348becc7425e4e6bdd865202e6b73.jpg'
1/1 _____ 0s 23ms/step
1/1 _____ 0s 21ms/step
Error loading image or mask: [Errno 2] No such file or directory:
'/kaggle/input/dental-x-ray-computacional-vision-segmentation/Dental
X_Ray/test/2678430000-
jpg_png_jpg.rf.9d9b86846a41f94bd61f0f726b2622d8.jpg'
1/1 _____ 0s 20ms/step
Error loading image or mask: [Errno 2] No such file or directory:
'/kaggle/input/dental-x-ray-computacional-vision-segmentation/Dental
X_Ray/test/1605900000-
jpg_png_jpg.rf.eaea8d37d07a42b70723cff28f18fc2b.jpg'
1/1 _____ 0s 25ms/step
Error loading image or mask: [Errno 2] No such file or directory:
'/kaggle/input/dental-x-ray-computacional-vision-segmentation/Dental
X_Ray/test/1261690000-
jpg_png_jpg.rf.e0ad4f32d9c23165c049e486f244db8e.jpg'
1/1 _____ 0s 21ms/step
Error loading image or mask: [Errno 2] No such file or directory:
'/kaggle/input/dental-x-ray-computacional-vision-segmentation/Dental
X_Ray/test/1421450000-
jpg_png_jpg.rf.9107f9b4fccedc4c97268d2be89c78f7.jpg'
1/1 _____ 0s 25ms/step
Error loading image or mask: [Errno 2] No such file or directory:
'/kaggle/input/dental-x-ray-computacional-vision-segmentation/Dental
X_Ray/test/1001160000-
jpg_png_jpg.rf.2d2d8bb5228df01f1c26b4bc37d11a5b.jpg'
Error loading image or mask: [Errno 2] No such file or directory:
'/kaggle/input/dental-x-ray-computacional-vision-segmentation/Dental
```

```

X_Ray/test/3031110000-
jpg_png_jpg.rf.d11fcaf928bfaac173db7b91fe3a3b0d.jpg'
1/1 _____ 0s 20ms/step
Error loading image or mask: [Errno 2] No such file or directory:
'/kaggle/input/dental-x-ray-computacional-vision-segmentation/Dental
X_Ray/test/1561550000-
jpg_png_jpg.rf.36d15e2ad125d78304fb1de7179e730f.jpg'
Error loading image or mask: [Errno 2] No such file or directory:
'/kaggle/input/dental-x-ray-computacional-vision-segmentation/Dental
X_Ray/test/1110470000-
jpg_png_jpg.rf.675642d855ab402a4e70f62f46e6e078.jpg'
1/1 _____ 0s 22ms/step
Error loading image or mask: [Errno 2] No such file or directory:
'/kaggle/input/dental-x-ray-computacional-vision-segmentation/Dental
X_Ray/test/0043783e-Asiadar_Leila_2022-06-
12141026_jpg.rf.6c123e312ec9ed9f03e1df7ecbd2c38b.jpg'
Error loading image or mask: [Errno 2] No such file or directory:
'/kaggle/input/dental-x-ray-computacional-vision-segmentation/Dental
X_Ray/test/2916510000-
jpg_png_jpg.rf.a3d793072f19c296ff2c4092cb9a04f4.jpg'
1/1 _____ 0s 20ms/step

```



```

1/1 _____ 0s 22ms/step
1/1 _____ 0s 25ms/step
Error loading image or mask: [Errno 2] No such file or directory:
'/kaggle/input/dental-x-ray-computacional-vision-segmentation/Dental
X_Ray/test/1248230000-
jpg_png_jpg.rf.b0c1d79ba8958efa731da14f618d9186.jpg'
1/1 _____ 0s 22ms/step
1/1 _____ 0s 24ms/step
Error loading image or mask: [Errno 2] No such file or directory:
'/kaggle/input/dental-x-ray-computacional-vision-segmentation/Dental
X_Ray/test/3040580000-
jpg_png_jpg.rf.96e9e7d7bca6dab48888598547394317.jpg'
Error loading image or mask: [Errno 2] No such file or directory:

```




```
'/kaggle/input/dental-x-ray-computacional-vision-segmentation/Dental
X_Ray/test/1100250000-
jpg_png_jpg.rf.6e00b4e0f5039006295dd772bd6894e4.jpg'
1/1 _____ 0s 21ms/step
Error loading image or mask: [Errno 2] No such file or directory:
'/kaggle/input/dental-x-ray-computacional-vision-segmentation/Dental
X_Ray/test/1fd57604-Tanha_Mohammadreza_2022-05-
14203043_jpg.rf.5cdd4f985d04bd695a6764e5f5e788fa.jpg'
1/1 _____ 0s 21ms/step
Error loading image or mask: [Errno 2] No such file or directory:
'/kaggle/input/dental-x-ray-computacional-vision-segmentation/Dental
X_Ray/test/2655840000-
jpg_png_jpg.rf.ef41151161cd0c4ccbb7a2499ebfd838.jpg'
1/1 _____ 0s 22ms/step
Error loading image or mask: [Errno 2] No such file or directory:
'/kaggle/input/dental-x-ray-computacional-vision-segmentation/Dental
X_Ray/test/264d0857-Jalilvand_Yones_2022-06-
12142921_jpg.rf.d3116830db0f65f7dad8e4e5ce0351b0.jpg'
Error loading image or mask: [Errno 2] No such file or directory:
'/kaggle/input/dental-x-ray-computacional-vision-segmentation/Dental
X_Ray/test/3057400000-
jpg_png_jpg.rf.784659f53e1da6cff08a87a79a72570b.jpg'
1/1 _____ 0s 21ms/step
1/1 _____ 0s 25ms/step
Error loading image or mask: [Errno 2] No such file or directory:
'/kaggle/input/dental-x-ray-computacional-vision-segmentation/Dental
X_Ray/test/2a091e2c-Raygan_Shahab_2022-06-
12141350_jpg.rf.03147e553feb1877c2f4626a0afc26a2.jpg'
Error loading image or mask: [Errno 2] No such file or directory:
'/kaggle/input/dental-x-ray-computacional-vision-segmentation/Dental
X_Ray/test/1526520000-
jpg_png_jpg.rf.e122f173f86ca0f2bd748d4bb0758f2d.jpg'
Error loading image or mask: [Errno 2] No such file or directory:
'/kaggle/input/dental-x-ray-computacional-vision-segmentation/Dental
X_Ray/test/1942280000-
jpg_png_jpg.rf.0488525bc851045d63ab3dd80a0ef407.jpg'
Error loading image or mask: [Errno 2] No such file or directory:
'/kaggle/input/dental-x-ray-computacional-vision-segmentation/Dental
X_Ray/test/2885630000-
jpg_png_jpg.rf.0c6ed2589009d6ca056599e61f7c06c4.jpg'
1/1 _____ 0s 19ms/step
1/1 _____ 0s 26ms/step
1/1 _____ 0s 21ms/step
Error loading image or mask: [Errno 2] No such file or directory:
'/kaggle/input/dental-x-ray-computacional-vision-segmentation/Dental
X_Ray/test/1470310000-
jpg_png_jpg.rf.9915f441bc1d0d5693736973f05652e4.jpg'
Error loading image or mask: [Errno 2] No such file or directory:
'/kaggle/input/dental-x-ray-computacional-vision-segmentation/Dental
```

```
X_Ray/test/1299780000-  
jpg_png_jpg.rf.e0afbfc3fe6605cf40a6803a875f5a9.jpg'  
Error loading image or mask: [Errno 2] No such file or directory:  
'/kaggle/input/dental-x-ray-computacional-vision-segmentation/Dental  
X_Ray/test/1471500000-  
jpg_png_jpg.rf.ac4844c5c6d44911707fd18d04711c66.jpg'  
1/1 _____ 0s 20ms/step  
1/1 _____ 0s 23ms/step  
Error loading image or mask: [Errno 2] No such file or directory:  
'/kaggle/input/dental-x-ray-computacional-vision-segmentation/Dental  
X_Ray/test/219940000-  
jpg_png_jpg.rf.734f6f12e1407f79c842ea790202dded.jpg'  
Error loading image or mask: [Errno 2] No such file or directory:  
'/kaggle/input/dental-x-ray-computacional-vision-segmentation/Dental  
X_Ray/test/2258350000-  
jpg_png_jpg.rf.0568e2b563a66a7145b93c587b4adc36.jpg'  
1/1 _____ 0s 20ms/step  
Error loading image or mask: [Errno 2] No such file or directory:  
'/kaggle/input/dental-x-ray-computacional-vision-segmentation/Dental  
X_Ray/test/2476210000-  
jpg_png_jpg.rf.7b5bd7cb505f4925c2a751e00005d582.jpg'  
Error loading image or mask: [Errno 2] No such file or directory:  
'/kaggle/input/dental-x-ray-computacional-vision-segmentation/Dental  
X_Ray/test/2371350000-  
jpg_png_jpg.rf.2c1abbd5b87161e61adeae873dbed174.jpg'  
Error loading image or mask: [Errno 2] No such file or directory:  
'/kaggle/input/dental-x-ray-computacional-vision-segmentation/Dental  
X_Ray/test/25620af9-JAFARY_MALIHEH_2020-08-  
19103421_jpg.rf.e1a1859f6a95b90292dcc0da050a1faf.jpg'  
1/1 _____ 0s 22ms/step  
Error loading image or mask: [Errno 2] No such file or directory:  
'/kaggle/input/dental-x-ray-computacional-vision-segmentation/Dental  
X_Ray/test/1301300000-  
jpg_png_jpg.rf.6e3cf7397a9b1608856c6dbdc1301b18.jpg'  
Error loading image or mask: [Errno 2] No such file or directory:  
'/kaggle/input/dental-x-ray-computacional-vision-segmentation/Dental  
X_Ray/test/1789290000-  
jpg_png_jpg.rf.deb72f38d2d0b6384a6044bab3010f34.jpg'  
1/1 _____ 0s 21ms/step  
Error loading image or mask: [Errno 2] No such file or directory:  
'/kaggle/input/dental-x-ray-computacional-vision-segmentation/Dental  
X_Ray/test/1692240000-  
jpg_png_jpg.rf.57d9a897c8ea700a761422a0b6e71291.jpg'  
1/1 _____ 0s 22ms/step  
Error loading image or mask: [Errno 2] No such file or directory:  
'/kaggle/input/dental-x-ray-computacional-vision-segmentation/Dental  
X_Ray/test/3194000000-  
jpg_png_jpg.rf.b948ca0ed66ee2b143bdae3c56bf347c.jpg'  
Error loading image or mask: [Errno 2] No such file or directory:
```

```

'/kaggle/input/dental-x-ray-computacional-vision-segmentation/Dental
X_Ray/test/3095730000-
jpg_png_jpg.rf.f3313f4bf055614c14d3d8e597e1672b.jpg'
Error loading image or mask: [Errno 2] No such file or directory:
'/kaggle/input/dental-x-ray-computacional-vision-segmentation/Dental
X_Ray/test/1527220000-
jpg_png_jpg.rf.3afe8ce9d8aae8192de9b5bc296fd3a0.jpg'
1/1 _____ 0s 22ms/step
Error loading image or mask: [Errno 2] No such file or directory:
'/kaggle/input/dental-x-ray-computacional-vision-segmentation/Dental
X_Ray/test/1272020000-
jpg_png_jpg.rf.31b8b1d8fc2f2ad9d6a5786ec2a85921.jpg'
1/1 _____ 0s 21ms/step

```



```

Error loading image or mask: [Errno 2] No such file or directory:
'/kaggle/input/dental-x-ray-computacional-vision-segmentation/Dental
X_Ray/test/1414180000-
jpg_png_jpg.rf.b027f273813c52959bbe094a38c9bc44.jpg'
1/1 _____ 0s 21ms/step
1/1 _____ 0s 25ms/step
Error loading image or mask: [Errno 2] No such file or directory:
'/kaggle/input/dental-x-ray-computacional-vision-segmentation/Dental
X_Ray/test/29430000-
jpg_png_jpg.rf.0772d6f692fa5f1fc8b7205fa973b4de.jpg'
1/1 _____ 0s 24ms/step
Error loading image or mask: [Errno 2] No such file or directory:
'/kaggle/input/dental-x-ray-computacional-vision-segmentation/Dental
X_Ray/test/1163710000-
jpg_png_jpg.rf.75f0505ab807b9d2a0cd479674af82dc.jpg'
Error loading image or mask: [Errno 2] No such file or directory:
'/kaggle/input/dental-x-ray-computacional-vision-segmentation/Dental
X_Ray/test/2127480000-
jpg_png_jpg.rf.cb9055047cad1154edcfbca9fc175233.jpg'
1/1 _____ 0s 24ms/step
1/1 _____ 0s 22ms/step


```

```
1/1 _____ 0s 21ms/step
Error loading image or mask: [Errno 2] No such file or directory:
'/kaggle/input/dental-x-ray-computacional-vision-segmentation/Dental
X_Ray/test/2dd3f662-SEDAGHAT_SAIIDEH_2020-07-
01104224_jpg.rf.366fc66c72a884a0928bce3a272bafbd.jpg'
1/1 _____ 0s 21ms/step
Error loading image or mask: [Errno 2] No such file or directory:
'/kaggle/input/dental-x-ray-computacional-vision-segmentation/Dental
X_Ray/test/1050950000-
jpg_png_jpg.rf.028de4a17b746fadd1761f4a8d7591d9.jpg'
1/1 _____ 0s 21ms/step
Error loading image or mask: [Errno 2] No such file or directory:
'/kaggle/input/dental-x-ray-computacional-vision-segmentation/Dental
X_Ray/test/2660860000-
jpg_png_jpg.rf.ed1d2114b6cdc9de5876ce6e733d52e4.jpg'
Error loading image or mask: [Errno 2] No such file or directory:
'/kaggle/input/dental-x-ray-computacional-vision-segmentation/Dental
X_Ray/test/3229800000-
jpg_png_jpg.rf.aad3c694899240af7e935e751d010af3.jpg'
1/1 _____ 0s 20ms/step
1/1 _____ 0s 22ms/step
Error loading image or mask: [Errno 2] No such file or directory:
'/kaggle/input/dental-x-ray-computacional-vision-segmentation/Dental
X_Ray/test/2964250000-
jpg_png_jpg.rf.3c0de7df9b542b5d49784ae3d4edb6c2.jpg'
Error loading image or mask: [Errno 2] No such file or directory:
'/kaggle/input/dental-x-ray-computacional-vision-segmentation/Dental
X_Ray/test/2432720000-
jpg_png_jpg.rf.52bf4a891ac47893bc5a2d12e2c558e2.jpg'
1/1 _____ 0s 21ms/step
Error loading image or mask: [Errno 2] No such file or directory:
'/kaggle/input/dental-x-ray-computacional-vision-segmentation/Dental
X_Ray/test/2183960000-
jpg_png_jpg.rf.8587f19338b58b87f6f4bf9cbaca2860.jpg'
1/1 _____ 0s 21ms/step
1/1 _____ 0s 20ms/step
Error loading image or mask: [Errno 2] No such file or directory:
'/kaggle/input/dental-x-ray-computacional-vision-segmentation/Dental
X_Ray/test/0ab29cbb-
Dahghani_sanij_Mani_16yo_02062021_122725_jpg.rf.8c467ca16fd4c0f2bdbb8e
310bf13024.jpg'
1/1 _____ 0s 21ms/step
Error loading image or mask: [Errno 2] No such file or directory:
'/kaggle/input/dental-x-ray-computacional-vision-segmentation/Dental
X_Ray/test/2443490000-
jpg_png_jpg.rf.f6bfa6b03575faa4c29d1943414748b3.jpg'
1/1 _____ 0s 21ms/step
Error loading image or mask: [Errno 2] No such file or directory:
'/kaggle/input/dental-x-ray-computacional-vision-segmentation/Dental
```

```

X_Ray/test/1392710000-
jpg_png_jpg.rf.ac9538b30176a543e32554be4710926b.jpg'
1/1 _____ 0s 21ms/step
Error loading image or mask: [Errno 2] No such file or directory:
'/kaggle/input/dental-x-ray-computacional-vision-segmentation/Dental
X_Ray/test/1563330000-
jpg_png_jpg.rf.59c02963d40eb0169b6322a515998e42.jpg'
1/1 _____ 0s 20ms/step
1/1 _____ 0s 24ms/step
Error loading image or mask: [Errno 2] No such file or directory:
'/kaggle/input/dental-x-ray-computacional-vision-segmentation/Dental
X_Ray/test/2838910000-
jpg_png_jpg.rf.4b00755807a02577ae18c1b8551522d4.jpg'
1/1 _____ 0s 22ms/step
Error loading image or mask: [Errno 2] No such file or directory:
'/kaggle/input/dental-x-ray-computacional-vision-segmentation/Dental
X_Ray/test/2337860000-
jpg_png_jpg.rf.8c56cdcb32779c0e6938dbacaa63aa8d.jpg'
1/1 _____ 0s 22ms/step

```



```

1/1 _____ 0s 22ms/step
Error loading image or mask: [Errno 2] No such file or directory:
'/kaggle/input/dental-x-ray-computacional-vision-segmentation/Dental
X_Ray/test/1154870000-
jpg_png_jpg.rf.b58bc86b0009ff155104cacef61b4e4f.jpg'
Error loading image or mask: [Errno 2] No such file or directory:
'/kaggle/input/dental-x-ray-computacional-vision-segmentation/Dental
X_Ray/test/1349770000-
jpg_png_jpg.rf.6c301ab6f5ee884a0202397a067cdb66.jpg'
Error loading image or mask: [Errno 2] No such file or directory:
'/kaggle/input/dental-x-ray-computacional-vision-segmentation/Dental
X_Ray/test/2191100000-
jpg_png_jpg.rf.833f86ecb4709ab3bdc3feea57809f6e.jpg'
Error loading image or mask: [Errno 2] No such file or directory:
'/kaggle/input/dental-x-ray-computacional-vision-segmentation/Dental

```

```
X_Ray/test/2150780000-  
jpg_png_jpg.rf.e637541571c35445a79d8b9ec7cb452f.jpg'  
Error loading image or mask: [Errno 2] No such file or directory:  
'/kaggle/input/dental-x-ray-computacional-vision-segmentation/Dental  
X_Ray/test/2091440000-  
jpg_png_jpg.rf.cb5e0195cc8fd72bbd79b4b6f4fe8361.jpg'  
1/1 _____ 8s 8s/step  
Error loading image or mask: [Errno 2] No such file or directory:  
'/kaggle/input/dental-x-ray-computacional-vision-segmentation/Dental  
X_Ray/test/2881100000-  
jpg_png_jpg.rf.dda9e32e587f46e28e4b569387fb5f35.jpg'  
1/1 _____ 0s 21ms/step  
1/1 _____ 0s 22ms/step  
1/1 _____ 0s 21ms/step  
Error loading image or mask: [Errno 2] No such file or directory:  
'/kaggle/input/dental-x-ray-computacional-vision-segmentation/Dental  
X_Ray/test/1838000000-  
jpg_png_jpg.rf.acea8eaef2765103a32f8719975d3818.jpg'  
Error loading image or mask: [Errno 2] No such file or directory:  
'/kaggle/input/dental-x-ray-computacional-vision-segmentation/Dental  
X_Ray/test/2578900000-  
jpg_png_jpg.rf.700a283bf3401712c85a63416107671b.jpg'  
1/1 _____ 0s 21ms/step  
Error loading image or mask: [Errno 2] No such file or directory:  
'/kaggle/input/dental-x-ray-computacional-vision-segmentation/Dental  
X_Ray/test/23c69710-KH0DADAD_KOSAR_2020-06-  
06111342_jpg.rf.0f1cf39652d2f31869572ef503a3b098.jpg'  
1/1 _____ 0s 21ms/step  
Error loading image or mask: [Errno 2] No such file or directory:  
'/kaggle/input/dental-x-ray-computacional-vision-segmentation/Dental  
X_Ray/test/05e07869-Rahimi_Moslem_2022-06-  
12141630_jpg.rf.4b818460c79b1cebdf4a41deed2b72d5.jpg'  
1/1 _____ 0s 23ms/step  
Error loading image or mask: [Errno 2] No such file or directory:  
'/kaggle/input/dental-x-ray-computacional-vision-segmentation/Dental  
X_Ray/test/1053190000-  
jpg_png_jpg.rf.bcd12bf069985bcfde4bff8ffb0967cc.jpg'  
1/1 _____ 0s 21ms/step  
Error loading image or mask: [Errno 2] No such file or directory:  
'/kaggle/input/dental-x-ray-computacional-vision-segmentation/Dental  
X_Ray/test/07246a96-DIRIKVAND_REZA_2020-06-  
29174111_jpg.rf.d26b7b3a95131fa2ac8f4509f1c4a3bf.jpg'  
1/1 _____ 0s 22ms/step  
Error loading image or mask: [Errno 2] No such file or directory:  
'/kaggle/input/dental-x-ray-computacional-vision-segmentation/Dental  
X_Ray/test/1693350000-  
jpg_png_jpg.rf.c81c073b71eb5a2b540510b54f743f5f.jpg'  
1/1 _____ 0s 22ms/step  
1/1 _____ 0s 22ms/step
```

```
1/1 _____ 0s 21ms/step
Error loading image or mask: [Errno 2] No such file or directory:
'/kaggle/input/dental-x-ray-computacional-vision-segmentation/Dental
X_Ray/test/2439630000-
jpg_png_jpg.rf.a4cd75a78722be5189b6731cad35bed5.jpg'
1/1 _____ 0s 21ms/step
Error loading image or mask: [Errno 2] No such file or directory:
'/kaggle/input/dental-x-ray-computacional-vision-segmentation/Dental
X_Ray/test/2976060000-
jpg_png_jpg.rf.29344cdaa9f76ba6485e8dbcf3a7f5d1.jpg'
1/1 _____ 0s 22ms/step
Error loading image or mask: [Errno 2] No such file or directory:
'/kaggle/input/dental-x-ray-computacional-vision-segmentation/Dental
X_Ray/test/2964180000-
jpg_png_jpg.rf.e3ddb48b16ab743b29d5b674739ab2e1.jpg'
Error loading image or mask: [Errno 2] No such file or directory:
'/kaggle/input/dental-x-ray-computacional-vision-segmentation/Dental
X_Ray/test/2889670000-
jpg_png_jpg.rf.3cc19c21a1079fbd57030b980ba09cea.jpg'
1/1 _____ 0s 20ms/step
Error loading image or mask: [Errno 2] No such file or directory:
'/kaggle/input/dental-x-ray-computacional-vision-segmentation/Dental
X_Ray/test/1796390000-
jpg_png_jpg.rf.17fe4a919002f00a9021f8b25df0f75a.jpg'
1/1 _____ 0s 20ms/step
Error loading image or mask: [Errno 2] No such file or directory:
'/kaggle/input/dental-x-ray-computacional-vision-segmentation/Dental
X_Ray/test/1528440000-
jpg_png_jpg.rf.1abc31bd38dbcb05b972eefbfbbf81d.jpg'
Error loading image or mask: [Errno 2] No such file or directory:
'/kaggle/input/dental-x-ray-computacional-vision-segmentation/Dental
X_Ray/test/2666090000-
jpg_png_jpg.rf.111fb37de723b401919c882ec969f2df.jpg'
1/1 _____ 0s 20ms/step
Error loading image or mask: [Errno 2] No such file or directory:
'/kaggle/input/dental-x-ray-computacional-vision-segmentation/Dental
X_Ray/test/2814480000-
jpg_png_jpg.rf.e34634b6a33683b15f8f995d9cf2b897.jpg'
1/1 _____ 0s 23ms/step
1/1 _____ 0s 21ms/step
```



```
Error loading image or mask: [Errno 2] No such file or directory:
'/kaggle/input/dental-x-ray-computacional-vision-segmentation/Dental
X_Ray/test/2932260000-
jpg_png_jpg.rf.5c9e86008db12ef8c4203de483707d92.jpg'
Error loading image or mask: [Errno 2] No such file or directory:
'/kaggle/input/dental-x-ray-computacional-vision-segmentation/Dental
X_Ray/test/1d23b41f-
Jafari_Ahmad_ali_63yo_31052021_162307_jpg.rf.a430d512aa0c164cdecffb87e
95584cd.jpg'
1/1 _____ 0s 21ms/step
Error loading image or mask: [Errno 2] No such file or directory:
'/kaggle/input/dental-x-ray-computacional-vision-segmentation/Dental
X_Ray/test/1036000000-
jpg_png_jpg.rf.fbc0d8f23fc9262645855d2b759f957a.jpg'
1/1 _____ 0s 24ms/step
1/1 _____ 0s 23ms/step
Error loading image or mask: [Errno 2] No such file or directory:
'/kaggle/input/dental-x-ray-computacional-vision-segmentation/Dental
X_Ray/test/222010000-
jpg_png_jpg.rf.3deab447d054b1b2578267514d9daa7d.jpg'
Error loading image or mask: [Errno 2] No such file or directory:
'/kaggle/input/dental-x-ray-computacional-vision-segmentation/Dental
X_Ray/test/2503190000-
jpg_png_jpg.rf.62ab835bc63c216bfdad34cd4693a324.jpg'
1/1 _____ 0s 20ms/step
Error loading image or mask: [Errno 2] No such file or directory:
'/kaggle/input/dental-x-ray-computacional-vision-segmentation/Dental
X_Ray/test/1337100000-
jpg_png_jpg.rf.59f7e637e602b57e4cf52f22d44901b3.jpg'
1/1 _____ 0s 21ms/step
Error loading image or mask: [Errno 2] No such file or directory:
'/kaggle/input/dental-x-ray-computacional-vision-segmentation/Dental
X_Ray/test/1123200000-
jpg_png_jpg.rf.314687b36a5ad0d607b4d306c53feb5f.jpg'
Error loading image or mask: [Errno 2] No such file or directory:
'/kaggle/input/dental-x-ray-computacional-vision-segmentation/Dental
```




```
X_Ray/test/2436770000-  
jpg_png_jpg.rf.8ba9efc95ad99856eff134300f47dcb9.jpg'  
Error loading image or mask: [Errno 2] No such file or directory:  
'/kaggle/input/dental-x-ray-computacional-vision-segmentation/Dental  
X_Ray/test/2664470000-  
jpg_png_jpg.rf.b3d3debfe5cf26f31e2e4f372ffbeb08.jpg'  
1/1 _____ 0s 22ms/step  
Error loading image or mask: [Errno 2] No such file or directory:  
'/kaggle/input/dental-x-ray-computacional-vision-segmentation/Dental  
X_Ray/test/0a51382f-ZAREII_HAMDOLAH_2020-07-  
19122324_jpg.rf.2990610a8272e47803baaac304786eff.jpg'  
Error loading image or mask: [Errno 2] No such file or directory:  
'/kaggle/input/dental-x-ray-computacional-vision-segmentation/Dental  
X_Ray/test/3165120000-  
jpg_png_jpg.rf.74e9e493cb70e79297d00af65e71b656.jpg'  
1/1 _____ 0s 20ms/step  
Error loading image or mask: [Errno 2] No such file or directory:  
'/kaggle/input/dental-x-ray-computacional-vision-segmentation/Dental  
X_Ray/test/2197250000-  
jpg_png_jpg.rf.3a77511cafb34935f0978a45200db392.jpg'  
1/1 _____ 0s 21ms/step  
Error loading image or mask: [Errno 2] No such file or directory:  
'/kaggle/input/dental-x-ray-computacional-vision-segmentation/Dental  
X_Ray/test/253810000-  
jpg_png_jpg.rf.16feeb9a901718b63f9d086d8d839b21.jpg'  
Error loading image or mask: [Errno 2] No such file or directory:  
'/kaggle/input/dental-x-ray-computacional-vision-segmentation/Dental  
X_Ray/test/2062930000-  
jpg_png_jpg.rf.f89e2721cb4ab74dbc2bdc9a5901b287.jpg'  
1/1 _____ 0s 20ms/step  
Error loading image or mask: [Errno 2] No such file or directory:  
'/kaggle/input/dental-x-ray-computacional-vision-segmentation/Dental  
X_Ray/test/3150110000-  
jpg_png_jpg.rf.41934cdb1f2f2555fb4a82c488eb4b54.jpg'  
1/1 _____ 0s 21ms/step  
Error loading image or mask: [Errno 2] No such file or directory:  
'/kaggle/input/dental-x-ray-computacional-vision-segmentation/Dental  
X_Ray/test/2684140000-  
jpg_png_jpg.rf.f92523f6c385a15e7c5081daa906693a.jpg'  
1/1 _____ 0s 21ms/step  
Error loading image or mask: [Errno 2] No such file or directory:  
'/kaggle/input/dental-x-ray-computacional-vision-segmentation/Dental  
X_Ray/test/1877380000-  
jpg_png_jpg.rf.10d37789da807e6798165eb10d055786.jpg'  
1/1 _____ 0s 24ms/step  
Error loading image or mask: [Errno 2] No such file or directory:  
'/kaggle/input/dental-x-ray-computacional-vision-segmentation/Dental  
X_Ray/test/2960320000-  
jpg_png_jpg.rf.a0e4833a24256cff2c2ddb844c783061.jpg'
```

```

1/1 _____ 0s 32ms/step
Error loading image or mask: [Errno 2] No such file or directory:
'/kaggle/input/dental-x-ray-computacional-vision-segmentation/Dental
X_Ray/test/1104270000-
jpg_png_jpg.rf.a7609208e95a8624f1bc754f2b796db1.jpg'
1/1 _____ 0s 21ms/step
1/1 _____ 0s 22ms/step
Error loading image or mask: [Errno 2] No such file or directory:
'/kaggle/input/dental-x-ray-computacional-vision-segmentation/Dental
X_Ray/test/2439150000-
jpg_png_jpg.rf.ce0c02e55355a10837505b7a1f8d6a4e.jpg'
1/1 _____ 0s 22ms/step
1/1 _____ 0s 22ms/step
1/1 _____ 0s 22ms/step
1/1 _____ 0s 21ms/step
Error loading image or mask: [Errno 2] No such file or directory:
'/kaggle/input/dental-x-ray-computacional-vision-segmentation/Dental
X_Ray/test/3015530000-
jpg_png_jpg.rf.7020c2b37d89adbc67c0f4ffb25dd428.jpg'
1/1 _____ 0s 21ms/step

```



```

1/1 _____ 0s 22ms/step
1/1 _____ 0s 23ms/step
Error loading image or mask: [Errno 2] No such file or directory:
'/kaggle/input/dental-x-ray-computacional-vision-segmentation/Dental
X_Ray/test/1743580000-
jpg_png_jpg.rf.bcc96090f893a17f87bac60700628ce9.jpg'
Error loading image or mask: [Errno 2] No such file or directory:
'/kaggle/input/dental-x-ray-computacional-vision-segmentation/Dental
X_Ray/test/2780190000-
jpg_png_jpg.rf.00264583e4a1f8275d111a153cbffa72.jpg'
Error loading image or mask: [Errno 2] No such file or directory:
'/kaggle/input/dental-x-ray-computacional-vision-segmentation/Dental
X_Ray/test/2144410000-
jpg_png_jpg.rf.749595b90b6ebf5f3e99ae2363adb955.jpg'

```


```
1/1 _____ 0s 20ms/step
Error loading image or mask: [Errno 2] No such file or directory:
'/kaggle/input/dental-x-ray-computacional-vision-segmentation/Dental
X_Ray/test/2668820000-
jpg_png_jpg.rf.f9b3155347b68d5a9d1d5951907a964b.jpg'
1/1 _____ 0s 23ms/step
Error loading image or mask: [Errno 2] No such file or directory:
'/kaggle/input/dental-x-ray-computacional-vision-segmentation/Dental
X_Ray/test/2766650000-
jpg_png_jpg.rf.f29c11b5e8f8226a1282590525b444dc.jpg'
Error loading image or mask: [Errno 2] No such file or directory:
'/kaggle/input/dental-x-ray-computacional-vision-segmentation/Dental
X_Ray/test/320d6435-
Jadidi_Hosein_49yo_30052021_185639_jpg.rf.c0e51bfafb18a73a1c3569483e84
8c6a.jpg'
1/1 _____ 0s 21ms/step
1/1 _____ 0s 24ms/step
Error loading image or mask: [Errno 2] No such file or directory:
'/kaggle/input/dental-x-ray-computacional-vision-segmentation/Dental
X_Ray/test/211250000-
jpg_png_jpg.rf.7f9e832643f6846be4073b365979f993.jpg'
1/1 _____ 0s 22ms/step
Error loading image or mask: [Errno 2] No such file or directory:
'/kaggle/input/dental-x-ray-computacional-vision-segmentation/Dental
X_Ray/test/2366020000-
jpg_png_jpg.rf.357f3df763c32b5228f0ee9fea40bd6d.jpg'
Error loading image or mask: [Errno 2] No such file or directory:
'/kaggle/input/dental-x-ray-computacional-vision-segmentation/Dental
X_Ray/test/2774360000-
jpg_png_jpg.rf.23855f4eec4f8859881bcfdcc30f53e9.jpg'
Error loading image or mask: [Errno 2] No such file or directory:
'/kaggle/input/dental-x-ray-computacional-vision-segmentation/Dental
X_Ray/test/1197960000-
jpg_png_jpg.rf.9f3630b5aa21e2d46196dbdf06d2940a.jpg'
Error loading image or mask: [Errno 2] No such file or directory:
'/kaggle/input/dental-x-ray-computacional-vision-segmentation/Dental
X_Ray/test/1614380000-
jpg_png_jpg.rf.8dc29a9dae0da825d88832d58d8ff72f.jpg'
Error loading image or mask: [Errno 2] No such file or directory:
'/kaggle/input/dental-x-ray-computacional-vision-segmentation/Dental
X_Ray/test/2534280000-
jpg_png_jpg.rf.be058e1e0bae98d6d765a842ad30355b.jpg'
1/1 _____ 0s 21ms/step
Error loading image or mask: [Errno 2] No such file or directory:
'/kaggle/input/dental-x-ray-computacional-vision-segmentation/Dental
X_Ray/test/3176120000-
jpg_png_jpg.rf.1f065b4eded2d66c4555cde53e55ca91.jpg'
1/1 _____ 0s 20ms/step
1/1 _____ 0s 22ms/step
```

```
Error loading image or mask: [Errno 2] No such file or directory:
'/kaggle/input/dental-x-ray-computacional-vision-segmentation/Dental
X_Ray/test/2620510000-
jpg_png_jpg.rf.b88dda8d79b0afc6c03cb6dae9946922.jpg'
1/1 _____ 0s 21ms/step
Error loading image or mask: [Errno 2] No such file or directory:
'/kaggle/input/dental-x-ray-computacional-vision-segmentation/Dental
X_Ray/test/26dc77d7-
Besharatirad_Babak_34yo_01062021_173728_jpg.rf.7e2950029e121f505a03fbc
6bdfbc506.jpg'
1/1 _____ 0s 21ms/step
1/1 _____ 0s 21ms/step
Error loading image or mask: [Errno 2] No such file or directory:
'/kaggle/input/dental-x-ray-computacional-vision-segmentation/Dental
X_Ray/test/1012790000-
jpg_png_jpg.rf.5621cc89a96618c1f0a28157c75b2da7.jpg'
Error loading image or mask: [Errno 2] No such file or directory:
'/kaggle/input/dental-x-ray-computacional-vision-segmentation/Dental
X_Ray/test/2385380000-
jpg_png_jpg.rf.5a2a01796581853041e374ae8f066280.jpg'
Error loading image or mask: [Errno 2] No such file or directory:
'/kaggle/input/dental-x-ray-computacional-vision-segmentation/Dental
X_Ray/test/248e304c-
Falah_nezhad_Nader_45yo_31052021_154519_jpg.rf.099b58214e0f3fff788948f
207c64844.jpg'
Error loading image or mask: [Errno 2] No such file or directory:
'/kaggle/input/dental-x-ray-computacional-vision-segmentation/Dental
X_Ray/test/2582900000-
jpg_png_jpg.rf.7af5f39b7b32c46b3fcaea5659576dba.jpg'
1/1 _____ 0s 20ms/step
Error loading image or mask: [Errno 2] No such file or directory:
'/kaggle/input/dental-x-ray-computacional-vision-segmentation/Dental
X_Ray/test/1558610000-
jpg_png_jpg.rf.de645722ad38a52dad50ae0373d45e9d.jpg'
1/1 _____ 0s 21ms/step
Error loading image or mask: [Errno 2] No such file or directory:
'/kaggle/input/dental-x-ray-computacional-vision-segmentation/Dental
X_Ray/test/1181690000-
jpg_png_jpg.rf.d9f2ff174355fff2055ce7e19627d111.jpg'
1/1 _____ 0s 22ms/step
Error loading image or mask: [Errno 2] No such file or directory:
'/kaggle/input/dental-x-ray-computacional-vision-segmentation/Dental
X_Ray/test/189590000-
jpg_png_jpg.rf.974af31fef8637d1bade724308cad283.jpg'
1/1 _____ 0s 25ms/step
Error loading image or mask: [Errno 2] No such file or directory:
'/kaggle/input/dental-x-ray-computacional-vision-segmentation/Dental
X_Ray/test/2652230000-
jpg_png_jpg.rf.16a9c06afbe03d9f80269606ebe72851.jpg'
```

```

1/1 _____ 0s 21ms/step
Error loading image or mask: [Errno 2] No such file or directory:
'/kaggle/input/dental-x-ray-computacional-vision-segmentation/Dental
X_Ray/test/000dc27f-NAJIB_MARDANL00_MASUME_2020-07-
12185357_jpg.rf.adab6a526a5ec0225d2ce97c33095e8c.jpg'
1/1 _____ 0s 21ms/step
Error loading image or mask: [Errno 2] No such file or directory:
'/kaggle/input/dental-x-ray-computacional-vision-segmentation/Dental
X_Ray/test/1701300000-
jpg_png_jpg.rf.fc337c31500e4cb7fc9fb31a5474e169.jpg'
Error loading image or mask: [Errno 2] No such file or directory:
'/kaggle/input/dental-x-ray-computacional-vision-segmentation/Dental
X_Ray/test/3257310000-
jpg_png_jpg.rf.1cfbf9dcc658b0a77766c711888dfa36.jpg'
1/1 _____ 0s 20ms/step

```




```

Error loading image or mask: [Errno 2] No such file or directory:
'/kaggle/input/dental-x-ray-computacional-vision-segmentation/Dental
X_Ray/test/2512130000-
jpg_png_jpg.rf.943a0201098b69f5e4d036e07c0a5b20.jpg'
1/1 _____ 0s 20ms/step
Error loading image or mask: [Errno 2] No such file or directory:
'/kaggle/input/dental-x-ray-computacional-vision-segmentation/Dental
X_Ray/test/1337530000-
jpg_png_jpg.rf.fb8cc3c78fd4472daa18a3375ff33037.jpg'
1/1 _____ 0s 21ms/step
Error loading image or mask: [Errno 2] No such file or directory:
'/kaggle/input/dental-x-ray-computacional-vision-segmentation/Dental
X_Ray/test/066c800c-Norozi_syavazan_Atefeh_2022-06-
12142626_jpg.rf.87d0e87af0a6dbafa70ac290e820c38c.jpg'
Error loading image or mask: [Errno 2] No such file or directory:
'/kaggle/input/dental-x-ray-computacional-vision-segmentation/Dental
X_Ray/test/1563320000-
jpg_png_jpg.rf.f49e9d37248a760b6e74e74ca9b3b9f9.jpg'
1/1 _____ 0s 20ms/step

```

```
1/1 _____ 0s 21ms/step
Error loading image or mask: [Errno 2] No such file or directory:
'/kaggle/input/dental-x-ray-computacional-vision-segmentation/Dental
X_Ray/test/1143600000-
jpg_png_jpg.rf.15edaba39711f753237d5f20636b22fe.jpg'
Error loading image or mask: [Errno 2] No such file or directory:
'/kaggle/input/dental-x-ray-computacional-vision-segmentation/Dental
X_Ray/test/22c4857c-
Hoseinian_amiri_Masoumeh_53y_31052021_095302_jpg.rf.4f06b3f340546c1043
b302af0ed753b6.jpg'
1/1 _____ 0s 23ms/step
Error loading image or mask: [Errno 2] No such file or directory:
'/kaggle/input/dental-x-ray-computacional-vision-segmentation/Dental
X_Ray/test/258caa95-
Kheirie_Seyed_mostafa_36y_08062021_121854_jpg.rf.9869claba4ec8fad44b0d
a696ceea3ff.jpg'
1/1 _____ 0s 21ms/step
Error loading image or mask: [Errno 2] No such file or directory:
'/kaggle/input/dental-x-ray-computacional-vision-segmentation/Dental
X_Ray/test/2520700000-
jpg_png_jpg.rf.22208b5f6037cca56bdef4f32c3a36b3.jpg'
1/1 _____ 0s 22ms/step
Error loading image or mask: [Errno 2] No such file or directory:
'/kaggle/input/dental-x-ray-computacional-vision-segmentation/Dental
X_Ray/test/2742280000-
jpg_png_jpg.rf.b615537745873cbebee05fccf1ddbeb5.jpg'
Error loading image or mask: [Errno 2] No such file or directory:
'/kaggle/input/dental-x-ray-computacional-vision-segmentation/Dental
X_Ray/test/2860000000-
jpg_png_jpg.rf.b3d9764c41243e02b02edb9a3d6444b8.jpg'
Error loading image or mask: [Errno 2] No such file or directory:
'/kaggle/input/dental-x-ray-computacional-vision-segmentation/Dental
X_Ray/test/2226710000-
jpg_png_jpg.rf.92c014defe6c424cc7f1bee83b491811.jpg'
1/1 _____ 0s 20ms/step
Error loading image or mask: [Errno 2] No such file or directory:
'/kaggle/input/dental-x-ray-computacional-vision-segmentation/Dental
X_Ray/test/2793d946-RAJABI_MINA_2020-06-
09130704_jpg.rf.1b01cc152dbc9dd007fd7e943c90d0d3.jpg'
1/1 _____ 0s 22ms/step
1/1 _____ 0s 24ms/step
Error loading image or mask: [Errno 2] No such file or directory:
'/kaggle/input/dental-x-ray-computacional-vision-segmentation/Dental
X_Ray/test/1179640000-
jpg_png_jpg.rf.ad9250fbc495c032f387976a6d608900.jpg'
Error loading image or mask: [Errno 2] No such file or directory:
'/kaggle/input/dental-x-ray-computacional-vision-segmentation/Dental
X_Ray/test/2407720000-
jpg_png_jpg.rf.f3c2d556d42a05b6820ce6c1a7c23484.jpg'
```

```
1/1 _____ 0s 20ms/step
1/1 _____ 0s 22ms/step
Error loading image or mask: [Errno 2] No such file or directory:
'/kaggle/input/dental-x-ray-computacional-vision-segmentation/Dental
X_Ray/test/2058800000-
jpg_png_jpg.rf.cc804f2e7221570d805947b40b76d828.jpg'
1/1 _____ 0s 20ms/step
Error loading image or mask: [Errno 2] No such file or directory:
'/kaggle/input/dental-x-ray-computacional-vision-segmentation/Dental
X_Ray/test/1007190000-
jpg_png_jpg.rf.65861d225e41a756c5b85234ca81feca.jpg'
1/1 _____ 0s 20ms/step
Error loading image or mask: [Errno 2] No such file or directory:
'/kaggle/input/dental-x-ray-computacional-vision-segmentation/Dental
X_Ray/test/2308780000-
jpg_png_jpg.rf.ddde82e4b69bbbd32617f4424f9ec6a6.jpg'
1/1 _____ 0s 20ms/step
1/1 _____ 0s 21ms/step
Error loading image or mask: [Errno 2] No such file or directory:
'/kaggle/input/dental-x-ray-computacional-vision-segmentation/Dental
X_Ray/test/00cf39c1-
Karaptiyan_Robert_50yo_13032021_185908_jpg.rf.431ba12a0f81dea1ccf064d4
88dc5f57.jpg'
Error loading image or mask: [Errno 2] No such file or directory:
'/kaggle/input/dental-x-ray-computacional-vision-segmentation/Dental
X_Ray/test/06aceb48-Rahimi_Arefeh_2022-06-
12142023_jpg.rf.2928cac7315c53b134a6872e9f5f35ac.jpg'
1/1 _____ 0s 20ms/step
Error loading image or mask: [Errno 2] No such file or directory:
'/kaggle/input/dental-x-ray-computacional-vision-segmentation/Dental
X_Ray/test/1433980000-
jpg_png_jpg.rf.73300377737a99573622bca3920ealbe.jpg'
Error loading image or mask: [Errno 2] No such file or directory:
'/kaggle/input/dental-x-ray-computacional-vision-segmentation/Dental
X_Ray/test/2103780000-
jpg_png_jpg.rf.d6d3c8a4991079ea92b1ecf30ff08faa.jpg'
1/1 _____ 0s 20ms/step
1/1 _____ 0s 22ms/step
Error loading image or mask: [Errno 2] No such file or directory:
'/kaggle/input/dental-x-ray-computacional-vision-segmentation/Dental
X_Ray/test/003e5f80-MOHAMADI_ATEFEH_2020-06-
01173808_jpg.rf.d58185833fd258d087f0e42cbfdd7c37.jpg'
1/1 _____ 0s 21ms/step
```



```
Error loading image or mask: [Errno 2] No such file or directory:
'/kaggle/input/dental-x-ray-computacional-vision-segmentation/Dental
X_Ray/test/1835960000-
jpg_png_jpg.rf.a86988de8345b0b0d8a15ba11778ca94.jpg'
1/1 _____ 0s 21ms/step
1/1 _____ 0s 21ms/step
Error loading image or mask: [Errno 2] No such file or directory:
'/kaggle/input/dental-x-ray-computacional-vision-segmentation/Dental
X_Ray/test/3154390000-
jpg_png_jpg.rf.5e31cedd5b9c44a05ec850d7e52b1d5a.jpg'
Error loading image or mask: [Errno 2] No such file or directory:
'/kaggle/input/dental-x-ray-computacional-vision-segmentation/Dental
X_Ray/test/3088390000-
jpg_png_jpg.rf.31463fcb2704aae97cb84aa56cd73361.jpg'
Error loading image or mask: [Errno 2] No such file or directory:
'/kaggle/input/dental-x-ray-computacional-vision-segmentation/Dental
X_Ray/test/2297710000-
jpg_png_jpg.rf.51acba280e9d6673c8b7a57eca391086.jpg'
1/1 _____ 0s 20ms/step
Error loading image or mask: [Errno 2] No such file or directory:
'/kaggle/input/dental-x-ray-computacional-vision-segmentation/Dental
X_Ray/test/2868950000-
jpg_png_jpg.rf.da5cf5c8d76e14919e23094454cb336d.jpg'
1/1 _____ 0s 22ms/step
Error loading image or mask: [Errno 2] No such file or directory:
'/kaggle/input/dental-x-ray-computacional-vision-segmentation/Dental
X_Ray/test/1178800000-
jpg_png_jpg.rf.d6a89e46a6a8a8de931ef92ac3b33c39.jpg'
Error loading image or mask: [Errno 2] No such file or directory:
'/kaggle/input/dental-x-ray-computacional-vision-segmentation/Dental
X_Ray/test/227050000-
jpg_png_jpg.rf.3a0f8dace86919174985d46d68ece86b.jpg'
1/1 _____ 0s 20ms/step
1/1 _____ 0s 21ms/step
Error loading image or mask: [Errno 2] No such file or directory:
'/kaggle/input/dental-x-ray-computacional-vision-segmentation/Dental
```




```
X_Ray/test/2103240000-  
jpg_png_jpg.rf.5145f0ca79781287826e4a03ec7ac6f8.jpg'  
1/1 _____ 0s 20ms/step  
1/1 _____ 0s 22ms/step  
1/1 _____ 0s 21ms/step  
Error loading image or mask: [Errno 2] No such file or directory:  
'/kaggle/input/dental-x-ray-computacional-vision-segmentation/Dental  
X_Ray/test/1581220000-  
jpg_png_jpg.rf.2458a06237218fc21a5975f4a137c452.jpg'  
1/1 _____ 0s 21ms/step  
Error loading image or mask: [Errno 2] No such file or directory:  
'/kaggle/input/dental-x-ray-computacional-vision-segmentation/Dental  
X_Ray/test/1226290000-  
jpg_png_jpg.rf.2210c0cc44136ab0fbc78cd83f2c8dd6.jpg'  
Error loading image or mask: [Errno 2] No such file or directory:  
'/kaggle/input/dental-x-ray-computacional-vision-segmentation/Dental  
X_Ray/test/2492790000-  
jpg_png_jpg.rf.4f3acf9c0f6e13db03b0be969c149401.jpg'  
Error loading image or mask: [Errno 2] No such file or directory:  
'/kaggle/input/dental-x-ray-computacional-vision-segmentation/Dental  
X_Ray/test/27fae94e-Sayah_Sobhan_2022-06-  
12140959_jpg.rf.74fdeb3b80f3828fec848b65eabf26e2.jpg'  
1/1 _____ 0s 20ms/step  
Error loading image or mask: [Errno 2] No such file or directory:  
'/kaggle/input/dental-x-ray-computacional-vision-segmentation/Dental  
X_Ray/test/1897920000-  
jpg_png_jpg.rf.8892557f24581baf5c12460e8d6630df.jpg'  
1/1 _____ 0s 22ms/step  
Error loading image or mask: [Errno 2] No such file or directory:  
'/kaggle/input/dental-x-ray-computacional-vision-segmentation/Dental  
X_Ray/test/1640550000-  
jpg_png_jpg.rf.72f64a457535fd76b7ald83dfcef9dfb.jpg'  
Error loading image or mask: [Errno 2] No such file or directory:  
'/kaggle/input/dental-x-ray-computacional-vision-segmentation/Dental  
X_Ray/test/1476450000-  
jpg_png_jpg.rf.b13c98cc58bf6ba1bfd9faac1090467b.jpg'  
Error loading image or mask: [Errno 2] No such file or directory:  
'/kaggle/input/dental-x-ray-computacional-vision-segmentation/Dental  
X_Ray/test/229520000-  
jpg_png_jpg.rf.039b24c255120a67a8fd22ba8b4d900c.jpg'  
Error loading image or mask: [Errno 2] No such file or directory:  
'/kaggle/input/dental-x-ray-computacional-vision-segmentation/Dental  
X_Ray/test/2347790000-  
jpg_png_jpg.rf.f18791f081b1c2ee85b174d1b0f3b325.jpg'  
1/1 _____ 0s 19ms/step  
Error loading image or mask: [Errno 2] No such file or directory:  
'/kaggle/input/dental-x-ray-computacional-vision-segmentation/Dental  
X_Ray/test/2454710000-  
jpg_png_jpg.rf.81f0db0a14fe1067b46db138c7bf4e6f.jpg'
```

```

1/1 _____ 0s 20ms/step
Error loading image or mask: [Errno 2] No such file or directory:
'/kaggle/input/dental-x-ray-computacional-vision-segmentation/Dental
X_Ray/test/1519610000-
jpg_png_jpg.rf.e851d357c81c2c9c3f6e4069cc4ecc97.jpg'
1/1 _____ 0s 20ms/step
Error loading image or mask: [Errno 2] No such file or directory:
'/kaggle/input/dental-x-ray-computacional-vision-segmentation/Dental
X_Ray/test/1553840000-
jpg_png_jpg.rf.09ac2ace05ac6f0181dbc6ee945f6252.jpg'
Error loading image or mask: [Errno 2] No such file or directory:
'/kaggle/input/dental-x-ray-computacional-vision-segmentation/Dental
X_Ray/test/3104030000-
jpg_png_jpg.rf.098cc74395f615a1af5a033ef616ec48.jpg'
Error loading image or mask: [Errno 2] No such file or directory:
'/kaggle/input/dental-x-ray-computacional-vision-segmentation/Dental
X_Ray/test/1993080000-
jpg_png_jpg.rf.7f741610971bcb800397bd2d13b32a6e.jpg'
1/1 _____ 0s 22ms/step
1/1 _____ 0s 21ms/step
Error loading image or mask: [Errno 2] No such file or directory:
'/kaggle/input/dental-x-ray-computacional-vision-segmentation/Dental
X_Ray/test/1733370000-
jpg_png_jpg.rf.48565d2f31af2074fb68cc21a9906b46.jpg'
Error loading image or mask: [Errno 2] No such file or directory:
'/kaggle/input/dental-x-ray-computacional-vision-segmentation/Dental
X_Ray/test/2011860000-
jpg_png_jpg.rf.af0a86498c1d8880ed239605fe9e021f.jpg'
1/1 _____ 0s 20ms/step
1/1 _____ 0s 21ms/step
1/1 _____ 0s 22ms/step

```



```

Error loading image or mask: [Errno 2] No such file or directory:
'/kaggle/input/dental-x-ray-computacional-vision-segmentation/Dental
X_Ray/test/1f5792d4-

```

```
Ghorbani_ahoe_Fateme_40yo_31052021_171708_jpg.rf.2a77f46d1f40a75d78856
3c4d24e8435.jpg'
1/1 _____ 0s 21ms/step
Error loading image or mask: [Errno 2] No such file or directory:
'/kaggle/input/dental-x-ray-computacional-vision-segmentation/Dental
X_Ray/test/1746240000-
jpg_png_jpg.rf.38052bcd357276acd8ff870eb34f5a14.jpg'
Error loading image or mask: [Errno 2] No such file or directory:
'/kaggle/input/dental-x-ray-computacional-vision-segmentation/Dental
X_Ray/test/2579470000-
jpg_png_jpg.rf.18b194b50247ee133d62146b33027298.jpg'
Error loading image or mask: [Errno 2] No such file or directory:
'/kaggle/input/dental-x-ray-computacional-vision-segmentation/Dental
X_Ray/test/0f323795-ASGARI_JAVAD_2020-07-
06201430_jpg.rf.7d0a13b4243523dda4d5bf68fc2a5939.jpg'
1/1 _____ 0s 20ms/step
1/1 _____ 0s 22ms/step
1/1 _____ 0s 21ms/step
Error loading image or mask: [Errno 2] No such file or directory:
'/kaggle/input/dental-x-ray-computacional-vision-segmentation/Dental
X_Ray/test/1907550000-
jpg_png_jpg.rf.3f0c48e689d9751a57d8c394bce32367.jpg'
Error loading image or mask: [Errno 2] No such file or directory:
'/kaggle/input/dental-x-ray-computacional-vision-segmentation/Dental
X_Ray/test/2145150000-
jpg_png_jpg.rf.c67cde5e80de9bd5b461462d13621f1f.jpg'
1/1 _____ 0s 20ms/step
Error loading image or mask: [Errno 2] No such file or directory:
'/kaggle/input/dental-x-ray-computacional-vision-segmentation/Dental
X_Ray/test/23367870-Qanbari_Sosan_2022-06-
12140357_jpg.rf.476f26d4213ab9ba6becd8572b13dcfc.jpg'
Error loading image or mask: [Errno 2] No such file or directory:
'/kaggle/input/dental-x-ray-computacional-vision-segmentation/Dental
X_Ray/test/2842000000-
jpg_png_jpg.rf.2b1b4f163932fc3b0e727d33752425ec.jpg'
1/1 _____ 0s 21ms/step
Error loading image or mask: [Errno 2] No such file or directory:
'/kaggle/input/dental-x-ray-computacional-vision-segmentation/Dental
X_Ray/test/24f61afc-FARHAD_NARJES_2020-06-
13195857_jpg.rf.f371ba2995c9e5a4eb1a218041412e9e.jpg'
Error loading image or mask: [Errno 2] No such file or directory:
'/kaggle/input/dental-x-ray-computacional-vision-segmentation/Dental
X_Ray/test/1293260000-
jpg_png_jpg.rf.bf3a479f5b4d356e8706eb179f559430.jpg'
Error loading image or mask: [Errno 2] No such file or directory:
'/kaggle/input/dental-x-ray-computacional-vision-segmentation/Dental
X_Ray/test/175e59fb-SHIRMOHAMADI_ZAHRA_2020-08-
18191828_jpg.rf.7933470bb570f439abc690ca9d7d61ee.jpg'
1/1 _____ 0s 20ms/step
```

```
Error loading image or mask: [Errno 2] No such file or directory:
'/kaggle/input/dental-x-ray-computacional-vision-segmentation/Dental
X_Ray/test/113600000-
jpg_png_jpg.rf.a20449ebd093841cda7fc4f89c118175.jpg'
Error loading image or mask: [Errno 2] No such file or directory:
'/kaggle/input/dental-x-ray-computacional-vision-segmentation/Dental
X_Ray/test/000dc27f-NAJIB_MARDANLOO_MASUME_2020-07-
12185357_jpg.rf.f00e39f32edbca5c4cf42f39d9b0364c.jpg'
Error loading image or mask: [Errno 2] No such file or directory:
'/kaggle/input/dental-x-ray-computacional-vision-segmentation/Dental
X_Ray/test/2129200000-
jpg_png_jpg.rf.e98f4ef6c823034534b47073d35bd9da.jpg'
1/1 _____ 0s 20ms/step
1/1 _____ 0s 20ms/step
Error loading image or mask: [Errno 2] No such file or directory:
'/kaggle/input/dental-x-ray-computacional-vision-segmentation/Dental
X_Ray/test/1392610000-
jpg_png_jpg.rf.5e0ef9bfd28e7227b11dba07cb3cc079.jpg'
Error loading image or mask: [Errno 2] No such file or directory:
'/kaggle/input/dental-x-ray-computacional-vision-segmentation/Dental
X_Ray/test/3238940000-
jpg_png_jpg.rf.b18286b2bfab54e12027d501ba4135c0.jpg'
1/1 _____ 0s 21ms/step
Error loading image or mask: [Errno 2] No such file or directory:
'/kaggle/input/dental-x-ray-computacional-vision-segmentation/Dental
X_Ray/test/1243780000-
jpg_png_jpg.rf.ee025ea5880fdaace9f98bf1c1b52f20.jpg'
1/1 _____ 0s 21ms/step
1/1 _____ 0s 21ms/step
Error loading image or mask: [Errno 2] No such file or directory:
'/kaggle/input/dental-x-ray-computacional-vision-segmentation/Dental
X_Ray/test/3078830000-
jpg_png_jpg.rf.ca89b6b172d6c3659c91083c19f447f1.jpg'
Error loading image or mask: [Errno 2] No such file or directory:
'/kaggle/input/dental-x-ray-computacional-vision-segmentation/Dental
X_Ray/test/1346740000-
jpg_png_jpg.rf.7db1fb632cd6d9e6441bd8485423e366.jpg'
1/1 _____ 0s 20ms/step
1/1 _____ 0s 22ms/step
Error loading image or mask: [Errno 2] No such file or directory:
'/kaggle/input/dental-x-ray-computacional-vision-segmentation/Dental
X_Ray/test/2573690000-
jpg_png_jpg.rf.1e5fe35ba95ac4b0dfeac4ebcd7583e9.jpg'
1/1 _____ 0s 21ms/step
Error loading image or mask: [Errno 2] No such file or directory:
'/kaggle/input/dental-x-ray-computacional-vision-segmentation/Dental
X_Ray/test/1949510000-
jpg_png_jpg.rf.e4b72a8b9fdcd1ab0ead8a89cc32cf8a.jpg'
Error loading image or mask: [Errno 2] No such file or directory:
```

```
'/kaggle/input/dental-x-ray-computacional-vision-segmentation/Dental
X_Ray/test/2698090000-
jpg_png_jpg.rf.bb8eaa50dd755119807aae3d7285e883.jpg'
1/1 _____ 0s 21ms/step
Error loading image or mask: [Errno 2] No such file or directory:
'/kaggle/input/dental-x-ray-computacional-vision-segmentation/Dental
X_Ray/test/2853940000-
jpg_png_jpg.rf.b894e4332b654f65f8afa519d8c892b4.jpg'
Error loading image or mask: [Errno 2] No such file or directory:
'/kaggle/input/dental-x-ray-computacional-vision-segmentation/Dental
X_Ray/test/3198240000-
jpg_png_jpg.rf.cc39968027b64938439cf30c191ab9f3.jpg'
1/1 _____ 0s 20ms/step
Error loading image or mask: [Errno 2] No such file or directory:
'/kaggle/input/dental-x-ray-computacional-vision-segmentation/Dental
X_Ray/test/2832420000-
jpg_png_jpg.rf.fd9e3bbbe1165acac8f66fd76c3df0dc.jpg'
Error loading image or mask: [Errno 2] No such file or directory:
'/kaggle/input/dental-x-ray-computacional-vision-segmentation/Dental
X_Ray/test/0e39dd1f-SADRI_NAHID_2020-06-
14213242_jpg.rf.f40654b8e66b49d4526718b190c8cc19.jpg'
1/1 _____ 0s 21ms/step
Error loading image or mask: [Errno 2] No such file or directory:
'/kaggle/input/dental-x-ray-computacional-vision-segmentation/Dental
X_Ray/test/1844470000-
jpg_png_jpg.rf.0478f082027c82de6a54e8973dd1a605.jpg'
1/1 _____ 0s 21ms/step
Error loading image or mask: [Errno 2] No such file or directory:
'/kaggle/input/dental-x-ray-computacional-vision-segmentation/Dental
X_Ray/test/1795790000-
jpg_png_jpg.rf.c8f12a4ab1c8a88d7336d1ddabd24e12.jpg'
Error loading image or mask: [Errno 2] No such file or directory:
'/kaggle/input/dental-x-ray-computacional-vision-segmentation/Dental
X_Ray/test/1372210000-
jpg_png_jpg.rf.eb8e189e29964a2ce48249838f9e4ed7.jpg'
Error loading image or mask: [Errno 2] No such file or directory:
'/kaggle/input/dental-x-ray-computacional-vision-segmentation/Dental
X_Ray/test/1114550000-
jpg_png_jpg.rf.ff92f3aa6f9bf4c65784ddabac766b20.jpg'
1/1 _____ 0s 19ms/step
```



```
Error loading image or mask: [Errno 2] No such file or directory:
'/kaggle/input/dental-x-ray-computacional-vision-segmentation/Dental
X_Ray/test/1508700000-
jpg_png_jpg.rf.10194482b41f04fcfc64e3e7ecb3dc5d.jpg'
1/1 _____ 0s 21ms/step
Error loading image or mask: [Errno 2] No such file or directory:
'/kaggle/input/dental-x-ray-computacional-vision-segmentation/Dental
X_Ray/test/1373350000-
jpg_png_jpg.rf.43feb324c8d9ecc68b0045d16b891d30.jpg'
Error loading image or mask: [Errno 2] No such file or directory:
'/kaggle/input/dental-x-ray-computacional-vision-segmentation/Dental
X_Ray/test/3207240000-
jpg_png_jpg.rf.139d5dbf1979354ae659470d4c29715f.jpg'
Error loading image or mask: [Errno 2] No such file or directory:
'/kaggle/input/dental-x-ray-computacional-vision-segmentation/Dental
X_Ray/test/1990130000-
jpg_png_jpg.rf.1028e379c782169ce60d4329df84c938.jpg'
1/1 _____ 0s 20ms/step
Error loading image or mask: [Errno 2] No such file or directory:
'/kaggle/input/dental-x-ray-computacional-vision-segmentation/Dental
X_Ray/test/2856790000-
jpg_png_jpg.rf.f21c91b9372e66f050b46f8687298e9e.jpg'
1/1 _____ 0s 21ms/step
1/1 _____ 0s 22ms/step
Error loading image or mask: [Errno 2] No such file or directory:
'/kaggle/input/dental-x-ray-computacional-vision-segmentation/Dental
X_Ray/test/2928980000-
jpg_png_jpg.rf.9edde711278fda040d0b55d35f33166f.jpg'
1/1 _____ 0s 25ms/step
Error loading image or mask: [Errno 2] No such file or directory:
'/kaggle/input/dental-x-ray-computacional-vision-segmentation/Dental
X_Ray/test/2028300000-
jpg_png_jpg.rf.1129617be9e1d142d211d0ea26e4ad49.jpg'
1/1 _____ 0s 22ms/step
Error loading image or mask: [Errno 2] No such file or directory:
'/kaggle/input/dental-x-ray-computacional-vision-segmentation/Dental
```

```

X_Ray/test/3221990000-
jpg_png_jpg.rf.d353bb09b636f684da433b968a538ce7.jpg'
1/1 _____ 0s 20ms/step
Error loading image or mask: [Errno 2] No such file or directory:
'/kaggle/input/dental-x-ray-computacional-vision-segmentation/Dental
X_Ray/test/3111110000-
jpg_png_jpg.rf.129509edbb9beae509b97fac9900059e.jpg'
Error loading image or mask: [Errno 2] No such file or directory:
'/kaggle/input/dental-x-ray-computacional-vision-segmentation/Dental
X_Ray/test/3016880000-
jpg_png_jpg.rf.59573de0d7e5e47be10c24e130277af2.jpg'
1/1 _____ 0s 20ms/step
1/1 _____ 0s 23ms/step
Error loading image or mask: [Errno 2] No such file or directory:
'/kaggle/input/dental-x-ray-computacional-vision-segmentation/Dental
X_Ray/test/2764390000-
jpg_png_jpg.rf.f7dd3e7d77d8e970749ce084afde5f0e.jpg'
1/1 _____ 0s 21ms/step
1/1 _____ 0s 21ms/step
1/1 _____ 0s 21ms/step
Error loading image or mask: [Errno 2] No such file or directory:
'/kaggle/input/dental-x-ray-computacional-vision-segmentation/Dental
X_Ray/test/2648530000-
jpg_png_jpg.rf.06756bc0b0f620050a6cale2116772a4.jpg'
1/1 _____ 0s 20ms/step
Error loading image or mask: [Errno 2] No such file or directory:
'/kaggle/input/dental-x-ray-computacional-vision-segmentation/Dental
X_Ray/test/2740430000-
jpg_png_jpg.rf.af3c4bebb861cdb679d66b16a5c1c568.jpg'
Error loading image or mask: [Errno 2] No such file or directory:
'/kaggle/input/dental-x-ray-computacional-vision-segmentation/Dental
X_Ray/test/0d49ddb0-ZAFARY_ELAHEH_2020-08-
04121209_jpg.rf.0482562e5a11bda655443337bac4f22e.jpg'
1/1 _____ 0s 20ms/step
1/1 _____ 0s 21ms/step
Error loading image or mask: [Errno 2] No such file or directory:
'/kaggle/input/dental-x-ray-computacional-vision-segmentation/Dental
X_Ray/test/2364920000-
jpg_png_jpg.rf.7d601576b22a46021bb935321f661a5c.jpg'
1/1 _____ 0s 21ms/step
Unique values in y_true: [0.          0.00392157 0.00784314 0.01176471
0.01568627 0.01960784
0.02352941 0.02745098 0.03137255 0.03529412 0.03921569 0.04313725
0.04705882 0.05098039 0.05490196 0.05882353 0.0627451  0.06666667
0.07058824 0.0745098  0.07843137 0.08235294 0.08627451 0.09019608
0.09411765 0.09803922 0.10196078 0.10588235 0.10980392 0.11372549
0.11764706 0.12156863 0.1254902  0.12941176 0.13333333 0.1372549
0.14117647 0.14509804 0.14901961 0.15294118 0.15686275 0.16078431
0.16470588 0.16862745 0.17254902 0.17647059 0.18039216 0.18431373

```

```
0.18823529 0.19215686 0.19607843 0.2          0.20392157 0.20784314
0.21176471 0.21568627 0.21960784 0.22352941 0.22745098 0.23137255
0.23529412 0.23921569 0.24313725 0.24705882 0.25098039 0.25490196
0.25882353 0.2627451  0.26666667 0.27058824 0.2745098  0.27843137
0.28235294 0.28627451 0.29019608 0.29411765 0.29803922 0.30196078
0.30588235 0.30980392 0.31372549 0.31764706 0.32156863 0.3254902
0.32941176 0.33333333 0.3372549  0.34117647 0.34509804 0.34901961
0.35294118 0.35686275 0.36078431 0.36470588 0.36862745 0.37254902
0.37647059 0.38039216 0.38431373 0.38823529 0.39215686 0.39607843
0.4          0.40392157 0.40784314 0.41176471 0.41568627 0.41960784
0.42352941 0.42745098 0.43137255 0.43529412 0.43921569 0.44313725
0.44705882 0.45098039 0.45490196 0.45882353 0.4627451  0.46666667
0.47058824 0.4745098  0.47843137 0.48235294 0.48627451 0.49019608
0.49411765 0.49803922 0.50196078 0.50588235 0.50980392 0.51372549
0.51764706 0.52156863 0.5254902  0.52941176 0.53333333 0.5372549
0.54117647 0.54509804 0.54901961 0.55294118 0.55686275 0.56078431
0.56470588 0.56862745 0.57254902 0.57647059 0.58039216 0.58431373
0.58823529 0.59215686 0.59607843 0.6          0.60392157 0.60784314
0.61176471 0.61568627 0.61960784 0.62352941 0.62745098 0.63137255
0.63529412 0.63921569 0.64313725 0.64705882 0.65098039 0.65490196
0.65882353 0.6627451  0.66666667 0.67058824 0.6745098  0.67843137
0.68235294 0.68627451 0.69019608 0.69411765 0.69803922 0.70196078
0.70588235 0.70980392 0.71372549 0.71764706 0.72156863 0.7254902
0.72941176 0.73333333 0.7372549  0.74117647 0.74509804 0.74901961
0.75294118 0.75686275 0.76078431 0.76470588 0.76862745 0.77254902
0.77647059 0.78039216 0.78431373 0.78823529 0.79215686 0.79607843
0.8          0.80392157 0.80784314 0.81176471 0.81568627 0.81960784
0.82352941 0.82745098 0.83137255 0.83529412 0.83921569 0.84313725
0.84705882 0.85098039 0.85490196 0.85882353 0.8627451  0.86666667
0.87058824 0.8745098  0.87843137 0.88235294 0.88627451 0.89019608
0.89411765 0.89803922 0.90196078 0.90588235 0.90980392 0.91372549
0.91764706 0.92156863 0.9254902  0.92941176 0.93333333 0.9372549
0.94117647 0.94509804 0.94901961 0.95294118 0.95686275 0.96078431
0.96470588 0.96862745 0.97254902 0.97647059 0.98039216 0.98431373
0.98823529 0.99215686 0.99607843 1.          ]
```

Unique values in y_pred: [0 1]

Error: y_true or y_pred is not in the expected binary format.