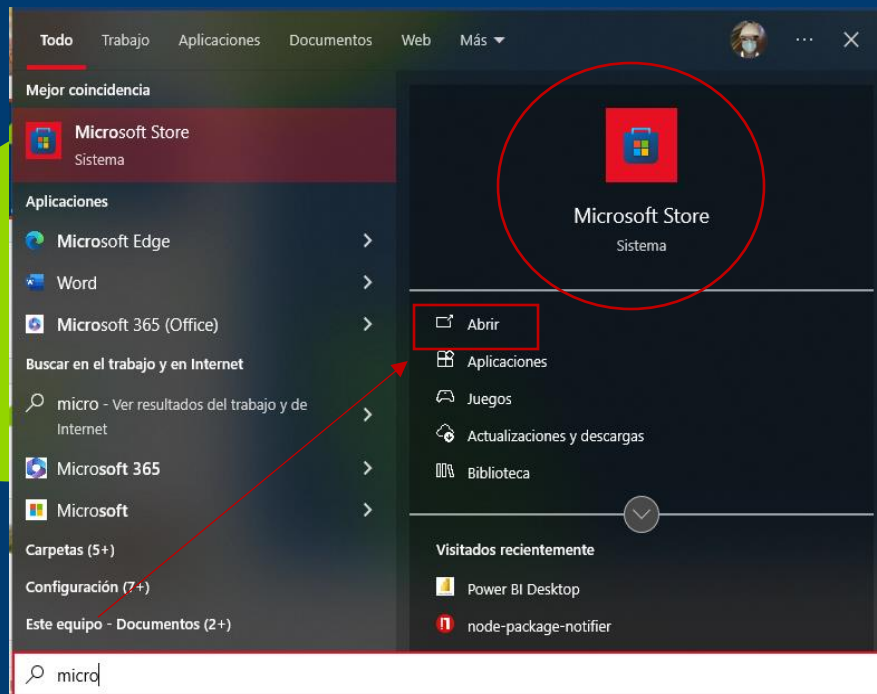




Manual de instalación de "aplicación para gestión de inventarios para centros de distribución"

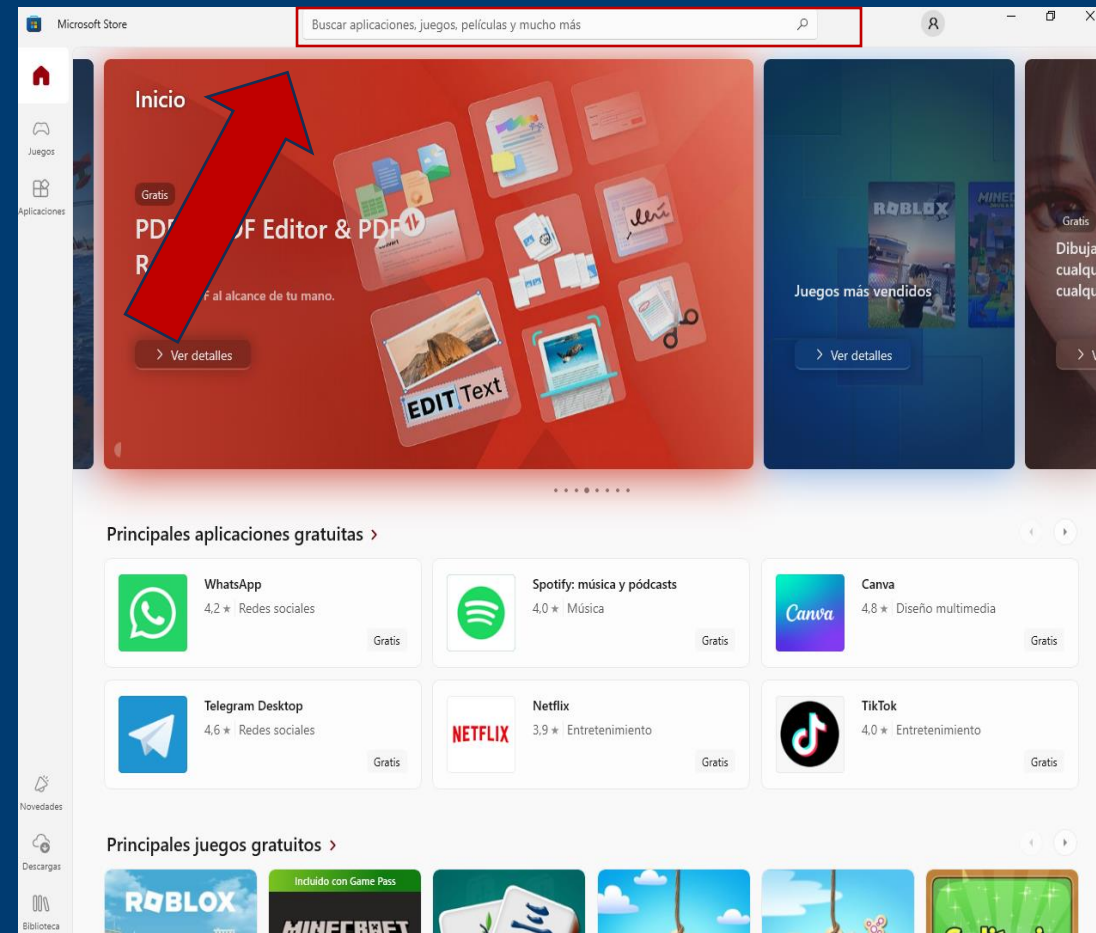




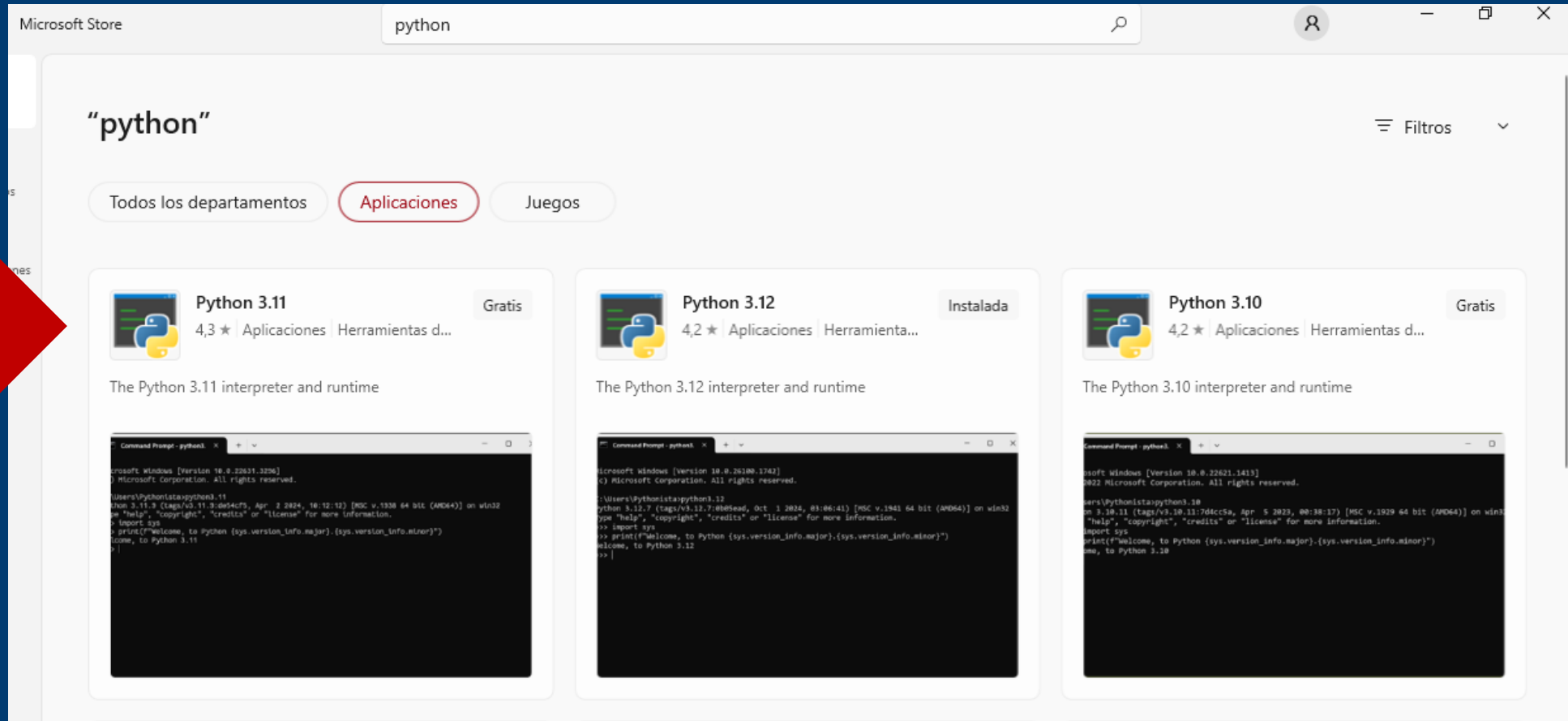
Después de abrir la Microsoft store te enviará a su página principal donde debes escribir en el buscador la palabra "Python"

Paso 1 : Instalación de Python

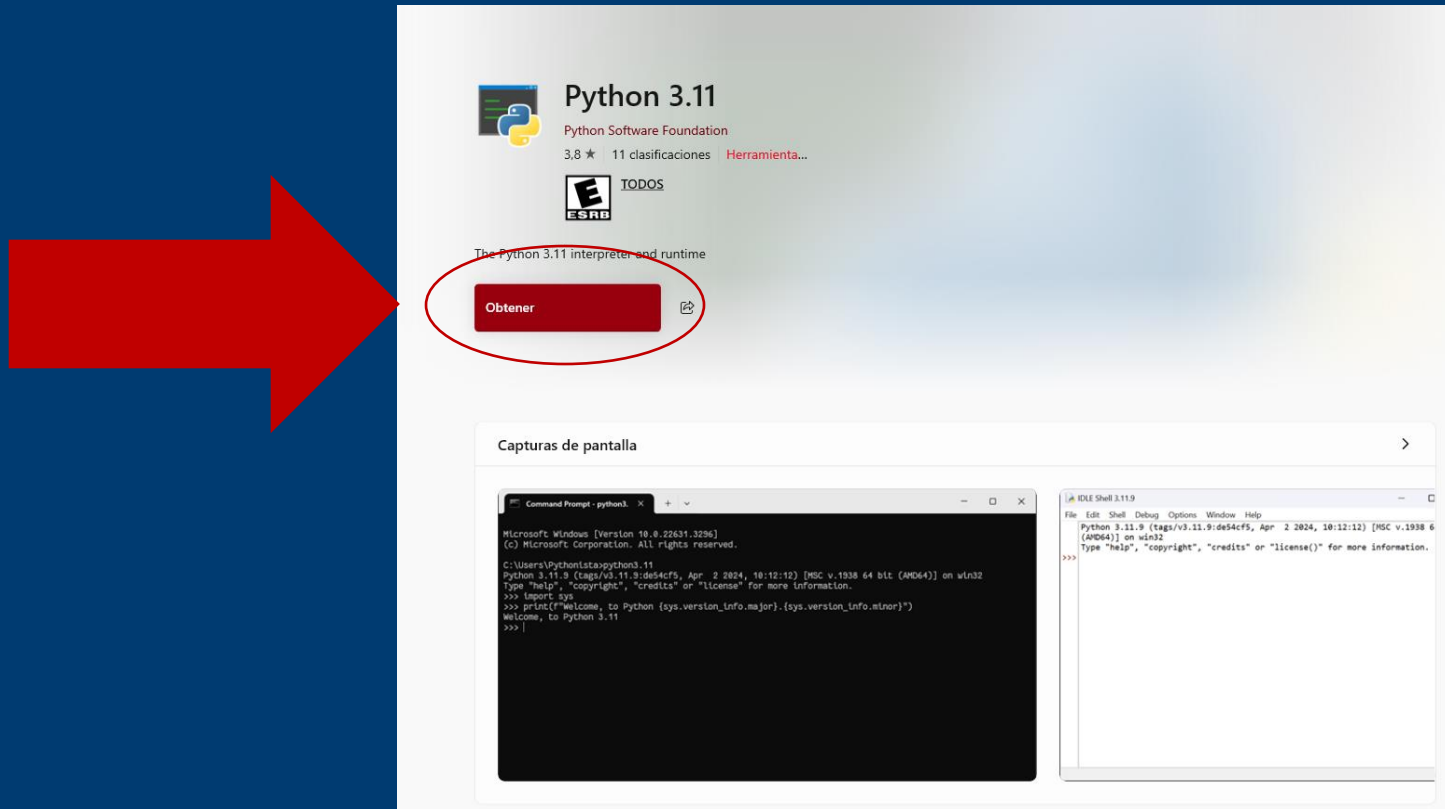
La aplicación fue desarrollada en el lenguaje de programación "Python", por lo que para usarla debe dirigirse a la Microsoft store e instalar Python



Después de buscar la aplicación le hacemos Clic a la versión más Actual




Le damos clic a "Obtener" para instalación





Luego de darle obtener esperamos a que termina la instalación, cuando termine cambiara el estado del botón obtener a "Instalada".

Paso 2: "Instalación del programa".

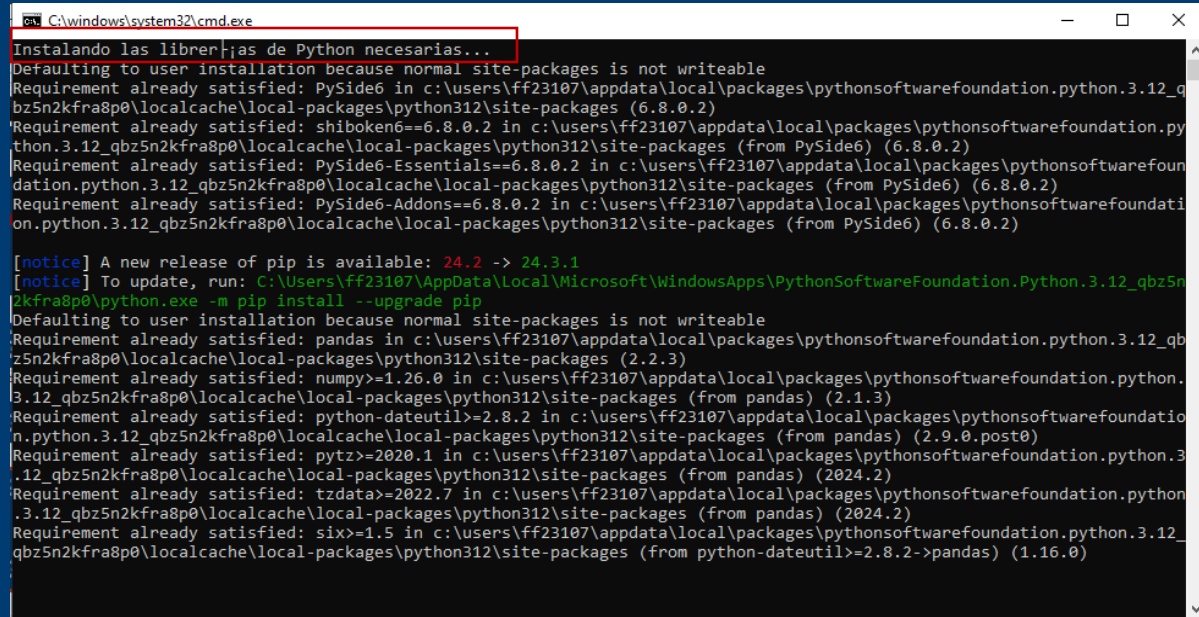
Luego de instalar Python en tu máquina, ahora debes instalar la aplicación, esto lo hará ejecutando el archivo "Instalador" dentro de la carpeta del programa



Nombre	Estado	Fecha de modificación	Tipo	Tamaño
 Aplicacion	✓	28/11/2024 9:07	Python File (no co...	19 KB
 instalador	✓	8/11/2024 4:08	Archivo por lotes ...	1 KB

Al darle clic al instalador este abrirá una ventana de comandos que descargará e instalará las dependencias necesarias para utilizar el programa

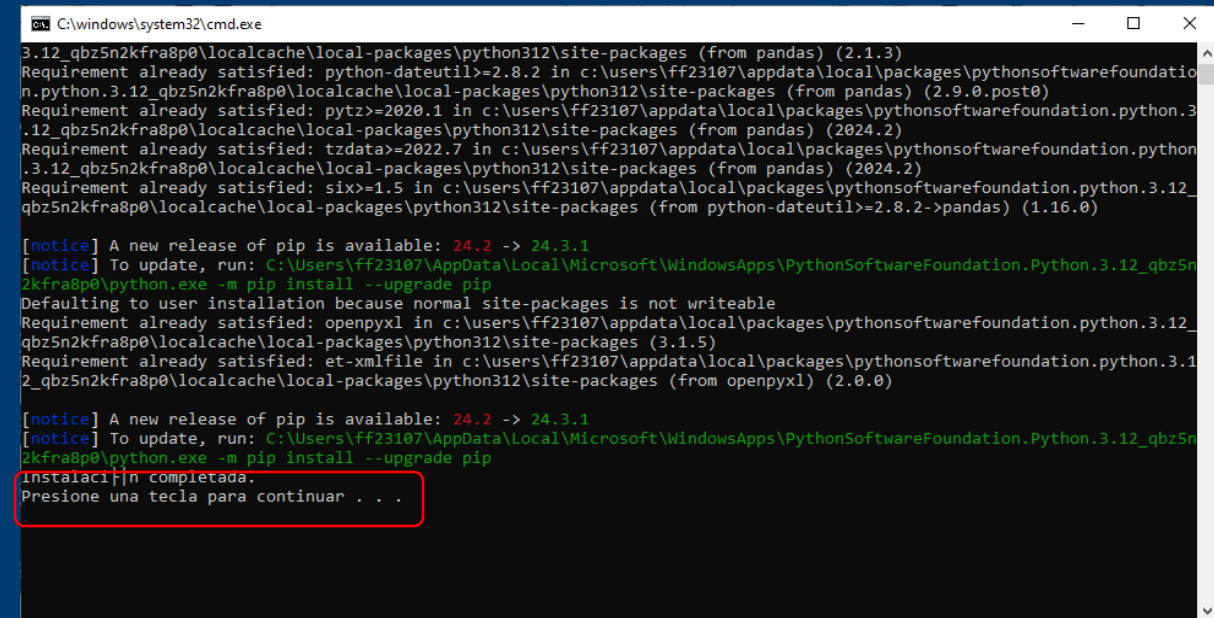
Cuando la ventana se abre, lanzara un mensaje cual es "Instalando las librerías de Python necesarias..."



```
C:\windows\system32\cmd.exe
Instalando las librerías de Python necesarias...
Defaulting to user installation because normal site-packages is not writeable
Requirement already satisfied: PySide6 in c:\users\ff23107\appdata\local\packages\pythonsoftwarefoundation.python.3.12_qbz5n2kfra8p0\localcache\local-packages\python312\site-packages (6.8.0.2)
Requirement already satisfied: shiboken6==6.8.0.2 in c:\users\ff23107\appdata\local\packages\pythonsoftwarefoundation.python.3.12_qbz5n2kfra8p0\localcache\local-packages\python312\site-packages (from PySide6) (6.8.0.2)
Requirement already satisfied: PySide6-Essentials==6.8.0.2 in c:\users\ff23107\appdata\local\packages\pythonsoftwarefoundation.python.3.12_qbz5n2kfra8p0\localcache\local-packages\python312\site-packages (from PySide6) (6.8.0.2)
Requirement already satisfied: PySide6-Addons==6.8.0.2 in c:\users\ff23107\appdata\local\packages\pythonsoftwarefoundation.python.3.12_qbz5n2kfra8p0\localcache\local-packages\python312\site-packages (from PySide6) (6.8.0.2)

[notice] A new release of pip is available: 24.2 -> 24.3.1
[notice] To update, run: C:\Users\ff23107\AppData\Local\Microsoft\WindowsApps\PythonSoftwareFoundation.Python.3.12_qbz5n2kfra8p0\python.exe -m pip install --upgrade pip
Defaulting to user installation because normal site-packages is not writeable
Requirement already satisfied: pandas in c:\users\ff23107\appdata\local\packages\pythonsoftwarefoundation.python.3.12_qbz5n2kfra8p0\localcache\local-packages\python312\site-packages (2.2.3)
Requirement already satisfied: numpy>=1.26.0 in c:\users\ff23107\appdata\local\packages\pythonsoftwarefoundation.python.3.12_qbz5n2kfra8p0\localcache\local-packages\python312\site-packages (from pandas) (2.1.3)
Requirement already satisfied: python-dateutil>=2.8.2 in c:\users\ff23107\appdata\local\packages\pythonsoftwarefoundation.python.3.12_qbz5n2kfra8p0\localcache\local-packages\python312\site-packages (from pandas) (2.9.0.post0)
Requirement already satisfied: pytz>=2020.1 in c:\users\ff23107\appdata\local\packages\pythonsoftwarefoundation.python.3.12_qbz5n2kfra8p0\localcache\local-packages\python312\site-packages (from pandas) (2024.2)
Requirement already satisfied: tzdata>=2022.7 in c:\users\ff23107\appdata\local\packages\pythonsoftwarefoundation.python.3.12_qbz5n2kfra8p0\localcache\local-packages\python312\site-packages (from pandas) (2024.2)
Requirement already satisfied: six>=1.5 in c:\users\ff23107\appdata\local\packages\pythonsoftwarefoundation.python.3.12_qbz5n2kfra8p0\localcache\local-packages\python312\site-packages (from python-dateutil>=2.8.2->pandas) (1.16.0)
```

Al darle clic al instalador este abrirá una ventana de comandos que descargará e instalará las dependencias necesarias para utilizar el programa



```
C:\windows\system32\cmd.exe
3.12_qbz5n2kfra8p0\localcache\local-packages\python312\site-packages (from pandas) (2.1.3)
Requirement already satisfied: python-dateutil>=2.8.2 in c:\users\ff23107\appdata\local\packages\pythonsoftwarefoundation.python.3.12_qbz5n2kfra8p0\localcache\local-packages\python312\site-packages (from pandas) (2.9.0.post0)
Requirement already satisfied: pytz>=2020.1 in c:\users\ff23107\appdata\local\packages\pythonsoftwarefoundation.python.3.12_qbz5n2kfra8p0\localcache\local-packages\python312\site-packages (from pandas) (2024.2)
Requirement already satisfied: tzdata>=2022.7 in c:\users\ff23107\appdata\local\packages\pythonsoftwarefoundation.python.3.12_qbz5n2kfra8p0\localcache\local-packages\python312\site-packages (from pandas) (2024.2)
Requirement already satisfied: six>=1.5 in c:\users\ff23107\appdata\local\packages\pythonsoftwarefoundation.python.3.12_qbz5n2kfra8p0\localcache\local-packages\python312\site-packages (from python-dateutil>=2.8.2->pandas) (1.16.0)

[notice] A new release of pip is available: 24.2 -> 24.3.1
[notice] To update, run: C:\Users\ff23107\AppData\Local\Microsoft\WindowsApps\PythonSoftwareFoundation.Python.3.12_qbz5n2kfra8p0\python.exe -m pip install --upgrade pip
Defaulting to user installation because normal site-packages is not writeable
Requirement already satisfied: openpyxl in c:\users\ff23107\appdata\local\packages\pythonsoftwarefoundation.python.3.12_qbz5n2kfra8p0\localcache\local-packages\python312\site-packages (3.1.5)
Requirement already satisfied: et-xmlfile in c:\users\ff23107\appdata\local\packages\pythonsoftwarefoundation.python.3.12_qbz5n2kfra8p0\localcache\local-packages\python312\site-packages (from openpyxl) (2.0.0)

[notice] A new release of pip is available: 24.2 -> 24.3.1
[notice] To update, run: C:\Users\ff23107\AppData\Local\Microsoft\WindowsApps\PythonSoftwareFoundation.Python.3.12_qbz5n2kfra8p0\python.exe -m pip install --upgrade pip
Instalación Completa.
Presione una tecla para continuar . . .
```

El tiempo variará dependiendo de la velocidad del internet, pero cuando termine lanzará el mensaje de "Instalación Completa, Presione cualquier tecla para continuar..", esto cerrara la ventana y estarás listo para usar el programa