

Credit Card Transaction Report

Revenue

57M

Transaction Amt

46M

Total Interest

7.98M

Transaction cnt

667K

Card_Category	Sum of Revenue	Sum of Total_Trans_Amt	Sum of Interest_Earned
Blue	47188612	37840749	66,14,172.62
Silver	5659109	4647596	8,21,922.98
Gold	2533682	2091362	3,84,755.16
Platinum	1135608	953314	1,61,629.05
Total	56517011	45533021	79,82,479.81

Q4

Q3

Q2

Q1

Week_Start_Date

All

F

M

Low

Med

High

Gold

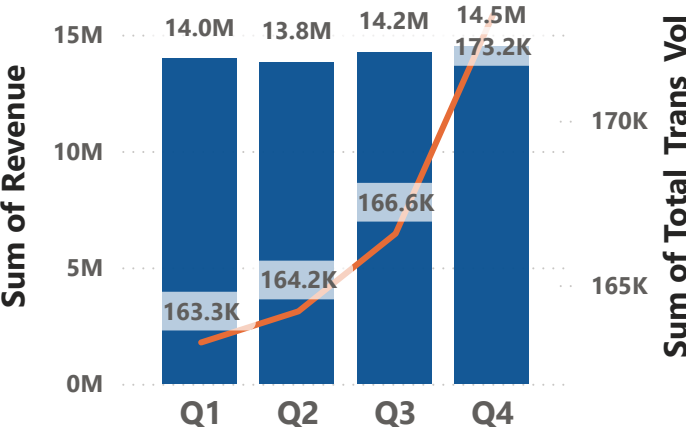
Silver

Blue


Platin...

Qtr Revenue and Total Trans Count

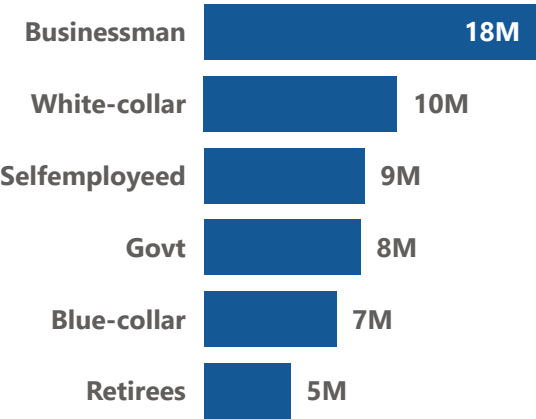
Sum of Revenue Sum of Total_Trans_Vol



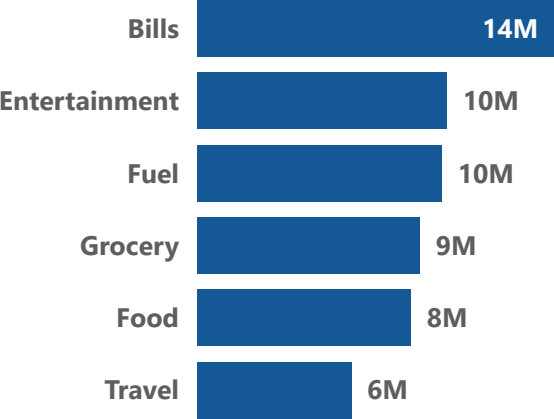
Revenue by Card Category



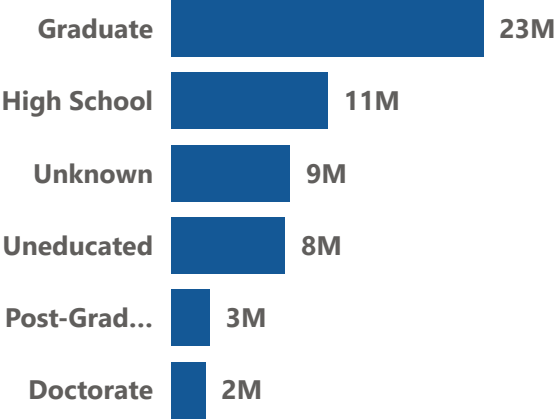
Revenue by Customer Job



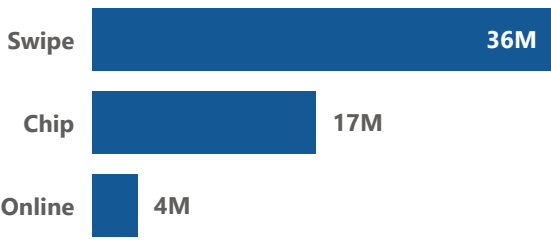
Revenue by Exp Type



Revenue by Education Level



Revenue by Use chip



Credit Card Customer Report

Q4

Q3

Q2

Q1

Week_Start_Date

All

Revenue

57M

Income

588M

Total Interest

7.98M

CSS

3.19

M

31M

F

26M

Swipe

Online

Chip

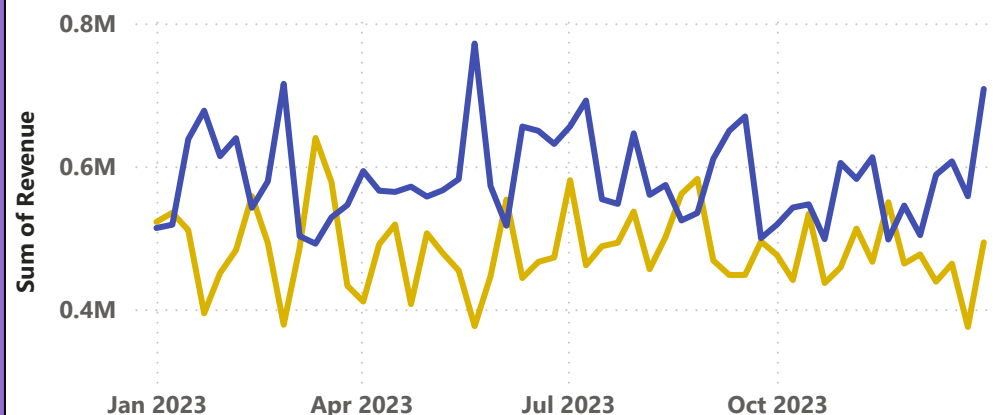
Gold

Silver

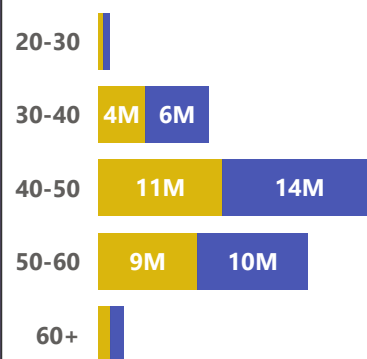
Blue

Platin...

Revenue by Week

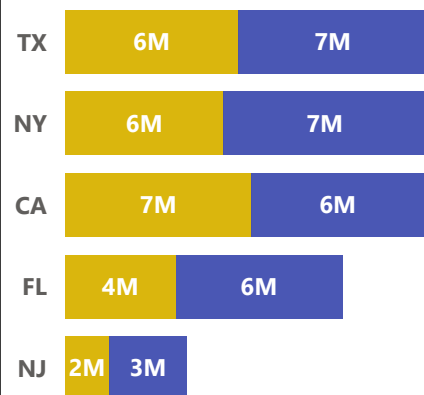


Revenue by Age Group

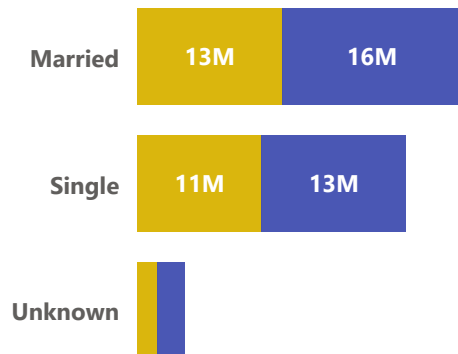


Customer_Job	Sum of Revenue	Sum of Interest_Earned	Sum of Income
White-collar	10283124	14,64,690.92	105618475
Selfemployed	8542826	11,41,510.40	77659931
Retirees	4617448	6,41,692.22	49619308
Govt	8335534	11,82,230.84	90834727
Businessman	17697472	25,84,604.01	190350431
Blue-collar	7040606	9,67,751.42	73516911
Total	56517011	79,82,479.81	587599783

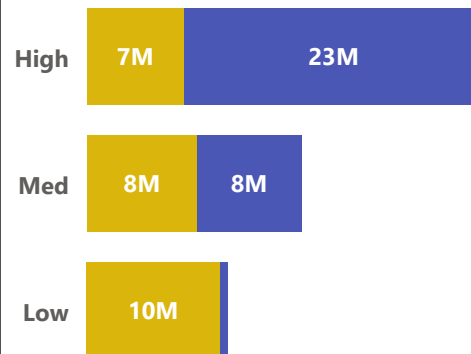
Revenue by State_cd



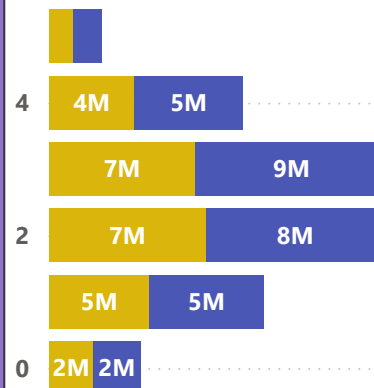
Revenue by Marital Status



Revenue by Income Group



Revenue by Dependent Count



Revenue by Dependent Count

