

Cucumber Report

Jul 20, 2024, 6:39:45 PM

Start : Jul 20, 6:39:14.963 PM

End : Jul 20, 6:39:43.935 PM

Duration : 28.972 s

Features

Scenarios

Steps

PASSED - 1
FAILED - 0
SKIPPED - 0

PASSED - 1
FAILED - 0
SKIPPED - 0

PASSED - 8
FAILED - 0
SKIPPED - 0







#	Feature Name	T	P	F	S	Duration
1	Verify the Diagnostic Screen for M262 PLC	1	1	0	0	28.972 s

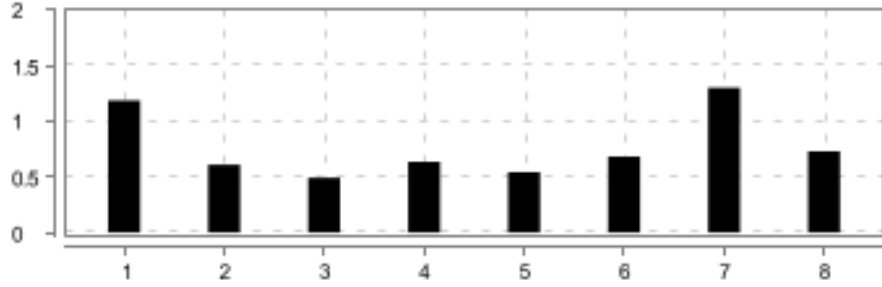



#	Feature Name	Scenario Name	T	P	F	S	Duration
1	<u>Verify the Diagnostic Screen for M262 PLC</u>	<u>Launch the Industrial Mobile Device and update the credentials under M262 PLC</u>	8	8	0	0	28.967 s

(F)- Verify the Diagnostic Screen for M262 PLC

PASSED	DURATION - 28.972 s	Scenarios		Steps	
/ 6:39:14.963 PM // 6:39:43.935 PM /		Total - 1		Total - 8	
		Pass - 1		Pass - 8	
		Fail - 0		Fail - 0	
		Skip - 0		Skip - 0	

(S)- Launch the Industrial Mobile Device and update the credentials under M262 PLC

<div>PASSED</div> <div>DURATION - 28.967 s</div>		<div>Steps</div> <div>Total - 8</div> <div>Pass - 8</div> <div>Fail - 0</div> <div>Skip - 0</div>	
/ 6:39:14.968 PM // 6:39:43.935 PM /			
Verify the Diagnostic Screen for M262 PLC			
@Author_SESA698287 @Device_Android			
@Verify_Diagnose			

#	Step / Hook Details	Status	Duration
1	Given Launch the Application and do accept and agree	PASSED	1.188 s
2	When Click on plus button under home screen of Industrial Device	PASSED	0.610 s
3	Then Click on Select product option on the connection popup	PASSED	0.494 s
4	Then Click On PLC	PASSED	0.636 s
5	And Click On M262	PASSED	0.542 s
6	And Click On TM262M25MESS8T	PASSED	0.684 s
7	Then Click on the Cancel button at the top-left	PASSED	1.302 s
8	Then Click on the Diagnostic tile under M262 Dashboard	PASSED	0.730 s