

BANK LOAN REPORT | SUMMARY



Summary

Overview

Details

Grade
All

Purpose
All

Verification Status
All

Total Loan Applications

38.6K

MTD

4.3K

MoM

6.9%

Total Funded Amount

\$435.8M

MTD

\$54.0M

MoM

13.0%

Total Amount Received

\$473.1M

MTD

\$58.1M

MoM

15.8%

Avg Interest Rate

12.0%

MTD

12.4%

MoM

3.5%

Avg DTI

13.3%

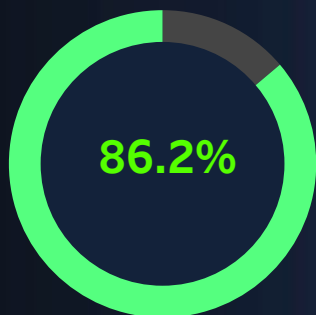
MTD

13.7%

MoM

2.7%

GOOD LOAN ISSUED



Good Loan Applications

33.2K

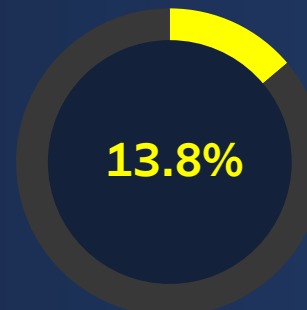
Good Loan Funded Amount

\$370.2M

Good Loan Amount Received

\$435.8M

BAD LOAN ISSUED



Bad Loan Applications

5.3K

Bad Loan Funded Amount

\$65.5M

Bad Loan Amount Received

\$37.3M

LOAN STATUS

Loan Status	Total Loan Applications	Total Funded Amount	Total Amount Received	MTD Total Funded Amount	MTD Total Amount Received	Avg Interest rate	Avg DTI
Charged Off	5.3K	\$65.5M	\$37.3M	\$8.7M	\$5.3M	13.9%	14.0%
Current	1.1K	\$18.9M	\$24.2M	\$3.9M	\$4.9M	15.1%	14.7%
Fully Paid	32.1K	\$351.4M	\$411.6M	\$41.3M	\$47.8M	11.6%	13.2%
Grand Total	38.6K	\$435.8M	\$473.1M	\$54.0M	\$58.1M	12.0%	13.3%

BANK LOAN REPORT | OVERVIEW



Summary

Overview

Details

Select Measure

Total Loan Applications

Grade

All

Purpose

All

Verification Status

All

Total Loan Applications

38.6K

MTD

4.3K

MoM

6.9%

Total Funded Amount

\$435.8M

MTD

\$54.0M

MoM

13.0%

Total Amount Received

\$473.1M

MTD

\$58.1M

MoM

15.8%

Avg Interest Rate

12.0%

MTD

12.4%

MoM

3.5%

Avg DTI

13.3%

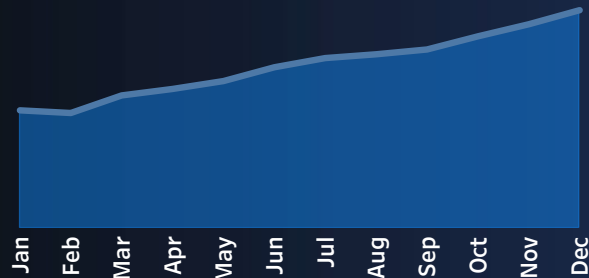
MTD

13.7%

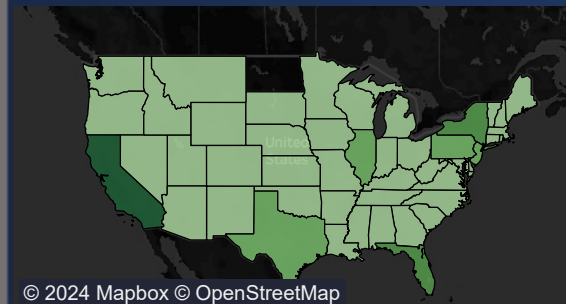
MoM

2.7%

Total Loan Applications by Month

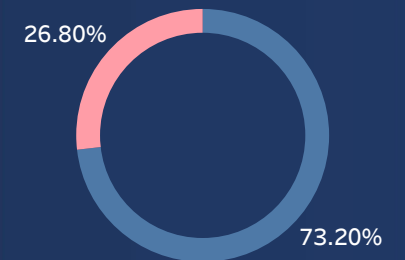


Total Loan Applications by State



Total Loan Applications by Term

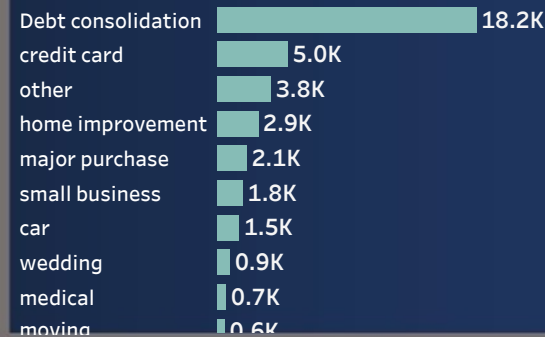
36 months 60 months



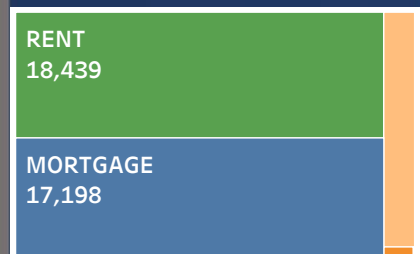
Total Loan Applications by Employee Length



Total Loan Applications by Purpose



Total Loan Applications by Home Ownership



BANK LOAN REPORT | DETAILS



Total Loan Applications

38.6K

MTD 4.3K
MoM 6.9%

Total Funded Amount

\$435.8M

MTD \$54.0M
MoM 13.0%

Total Amount Received

\$473.1M

MTD \$58.1M
MoM 15.8%

Avg Interest Rate

12.0%

MTD 12.4%
MoM 3.5%

Avg DTI

13.3%

MTD 13.7%
MoM 2.7%

Summary

Overview

Details

Select Measure

Total Loan Applications

Grade

All

Purpose

All

Verification Status

All

Id	Purpose	Home Ow..	Grade	Sub Gr..	Issue Date	Loan Amount	Int Rate	Installment	Total Payment
54734	Debt consolidati..	RENT	B	B4	8/9/2021	25,000	0	829	29,330
55742	credit card	RENT	B	B5	5/8/2021	7,000	0	228	8,216
57245	Debt consolidati..	OWN	C	C2	3/10/2021	1,200	0	41	1,458
57416	Debt consolidati..	RENT	C	C3	11/9/2021	10,800	0	367	13,208
58915	Debt consolidati..	RENT	B	B3	4/8/2021	7,500	0	162	5,844
59006	credit card	MORTGAGE	C	C5	9/9/2021	3,000	0	103	3,705
61390	credit card	MORTGAGE	A	A5	2/10/2021	4,000	0	125	4,452
61419	Debt consolidati..	RENT	D	D2	2/10/2021	5,600	0	194	6,475
62102	Debt consolidati..	RENT	B	B1	4/10/2021	3,200	0	103	3,414
65426	car	MORTGAGE	B	B1	8/9/2021	4,000	0	131	2,755
65640	home improvem..	MORTGAGE	C	C2	5/8/2021	5,000	0	87	3,154
66431	Debt consolidati..	RENT	B	B5	2/9/2021	2,525	0	84	3,028
66749	Debt consolidati..	MORTGAGE	C	C4	12/8/2021	10,625	0	360	12,975
66943	Debt consolidati..	RENT	B	B4	8/10/2021	2,800	0	62	3,144
66964	Debt consolidati..	MORTGAGE	D	D3	6/8/2021	7,500	0	254	9,129
67503	Debt consolidati..	MORTGAGE	A	A4	10/9/2021	10,000	0	316	11,280
68163	small business	MORTGAGE	A	A3	2/10/2021	3,000	0	93	3,342
68381	Debt consolidati..	RENT	A	A5	3/8/2021	6,625	0	210	7,542
68817	major purchase	MORTGAGE	C	C1	3/8/2021	10,000	0	328	11,709
68926	moving	RENT	D	D2	8/8/2021	2,300	0	78	2,797
69001	credit card	MORTGAGE	A	A5	9/9/2021	15,000	0	477	17,136
69124	Debt consolidati..	MORTGAGE	B	B4	3/8/2021	18,000	0	584	21,028
69168	major purchase	RENT	E	E4	4/8/2021	5,000	0	174	6,251