

# Credit Card Transaction Report

Revenue

57M

Amount

46M

Tital Intrest

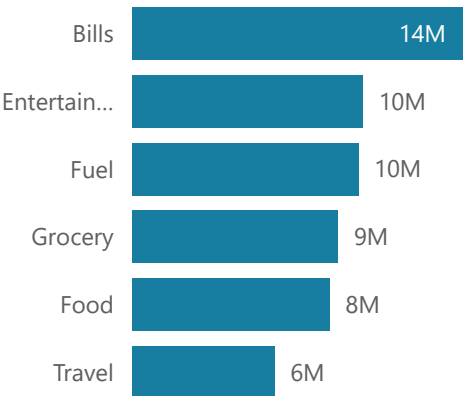
8M

Count

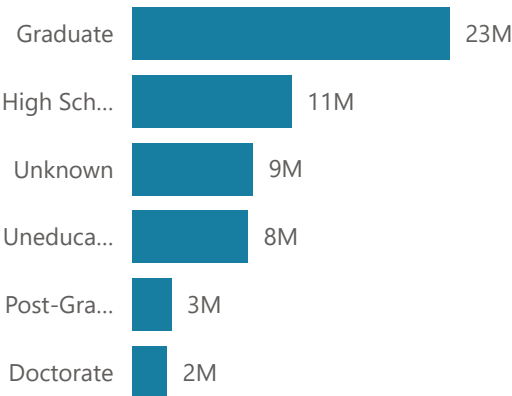
667K

card_category	Sum of Revenue	Sum of total_trans_amt	Sum of interest_earned
Blue	47188612	37840749	6614173
Silver	5659109	4647596	821923
Gold	2533682	2091362	384755
Platinum	1135608	953314	161629
Total	56517011	45533021	7982480

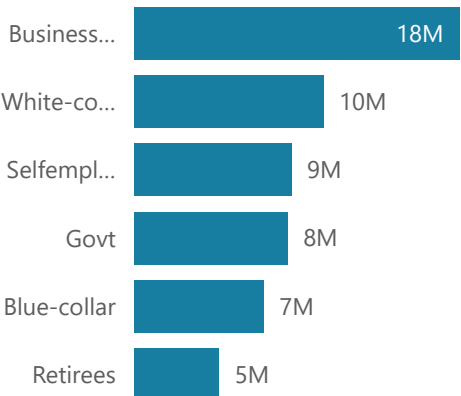
## Revenue by Expenditure type



## Revenue by Educational Level



## Revenue by Customer Job



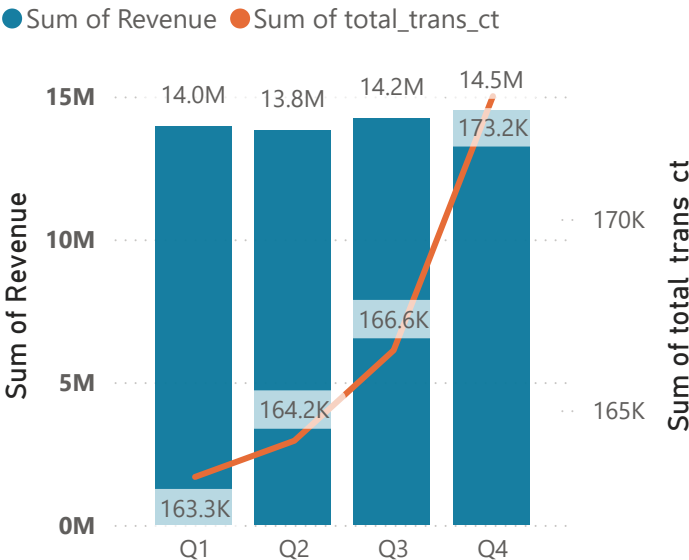
Gold

Silver

Blue

Platinum

## QTR Revenue and total trans count



week\_start\_date

All

Q4

Q3

Q2

Q1

F

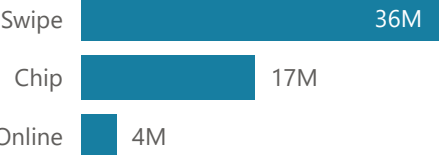
M

Low

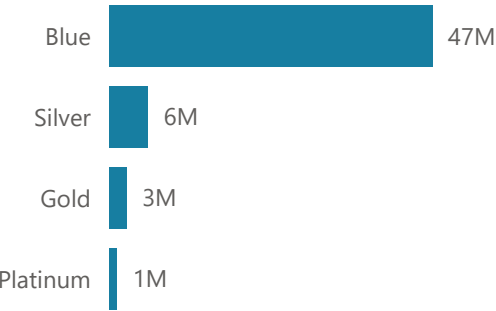
Med

High

## Revenue by Use chip



## Revenue by Card



# Credit Card Customer Report

Gold

Silver

Blue

Platinum

Q4

Q3

Q2

Q1

Revenue

57M

Tital Intrest

8M

Income

588M

CSS

3.19

week\_start\_date

All

M

31M

F

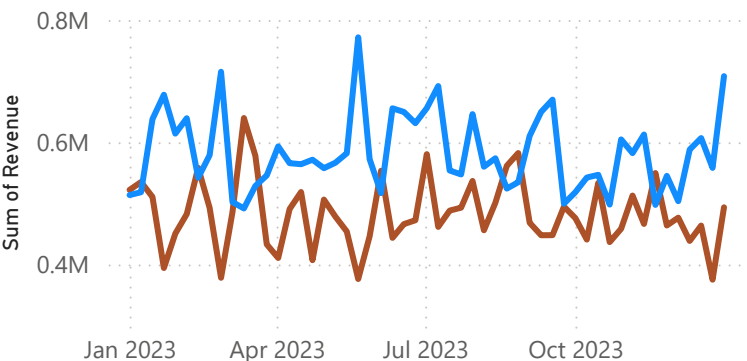
26M

Swipe

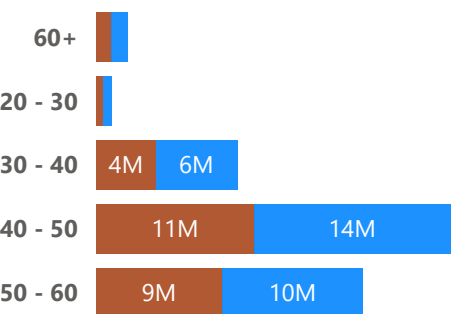
Online

Chip

Revenue by Week

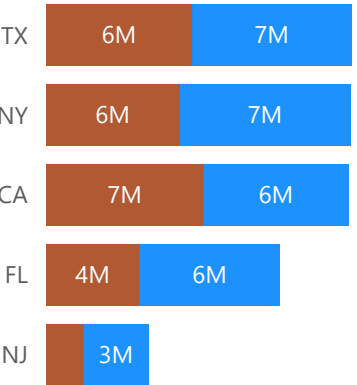


Revenue by Expenditure type

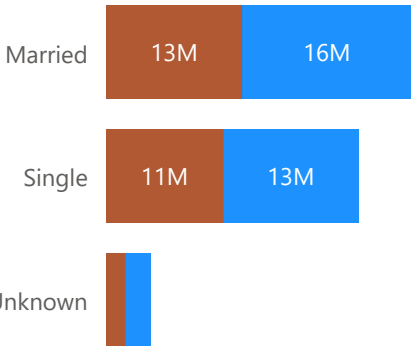


customer_job	Sum of Revenue	Sum of interest_earned	Sum of income
Blue-collar	7040606	967751	73516911
Businessman	17697472	2584604	190350431
Govt	8335534	1182231	90834727
Retirees	4617448	641692	49619308
Selfemployed	8542826	1141510	77650031
<b>Total</b>	<b>56517011</b>	<b>7982480</b>	<b>587599783</b>

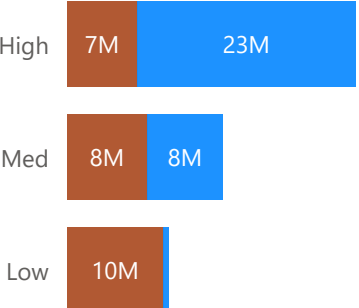
Top 5 States



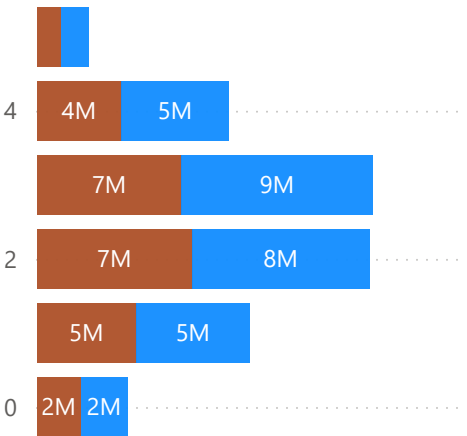
Revenue by Marital



Revenue by Income Group



Revenue by Dependent



Revenue by Education

