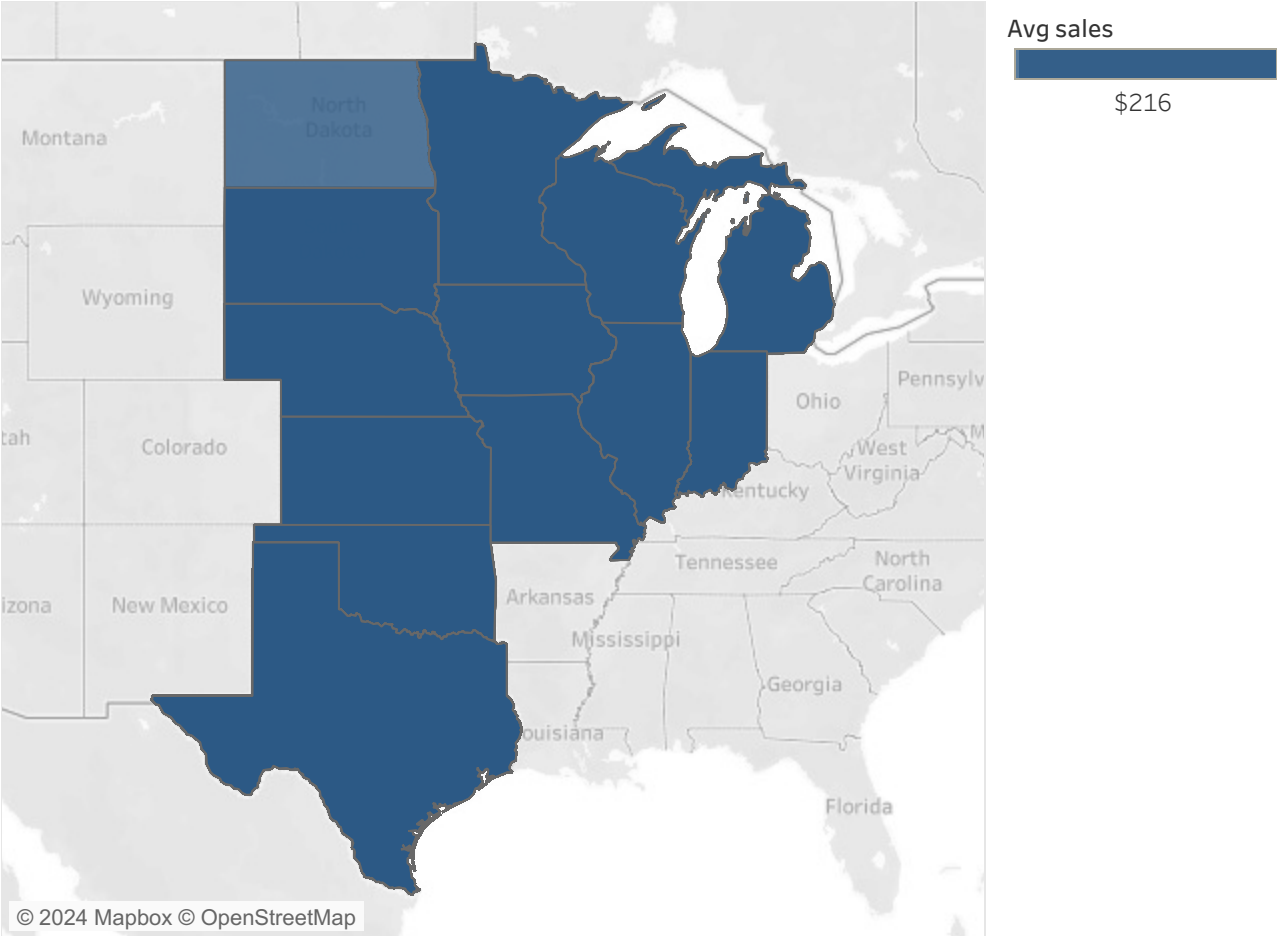
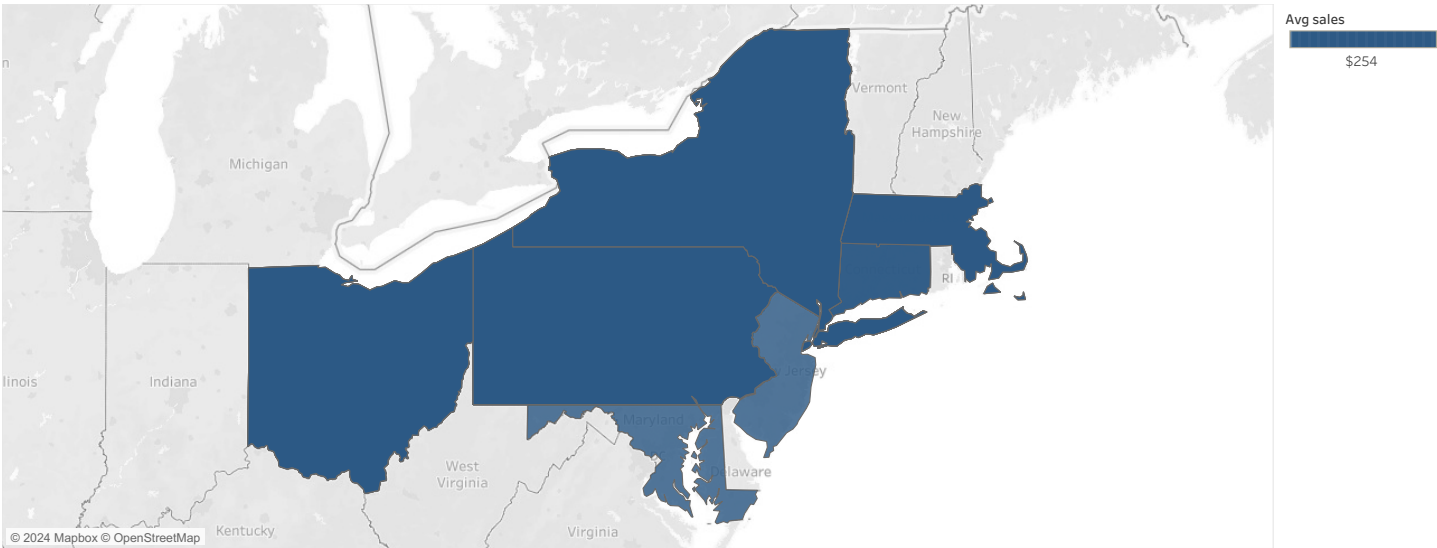


Primary region Map



Secondary Region Map



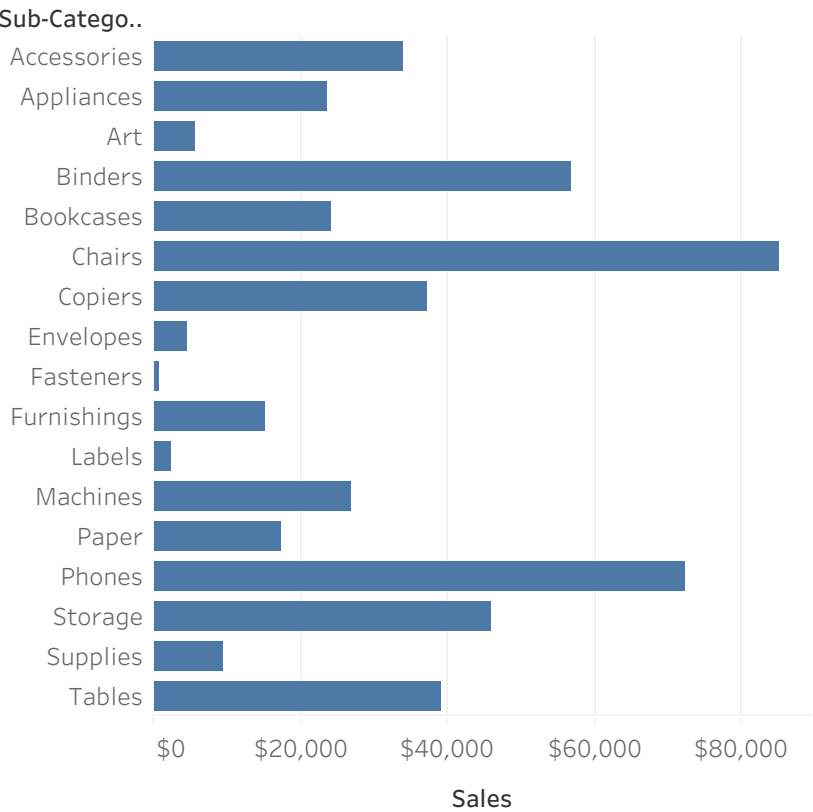
Primary region Table

| Sub-Catego.. | Sales | Min sales | Max sales |
|--------------|----------|-----------|-----------|
| Accessories | \$33,956 | \$2 | \$1,929 |
| Appliances | \$23,582 | \$0 | \$2,405 |
| Art | \$5,765 | \$1 | \$210 |
| Binders | \$56,923 | \$1 | \$9,893 |
| Bookcases | \$24,157 | \$68 | \$2,396 |
| Chairs | \$85,231 | \$27 | \$3,505 |
| Copiers | \$37,260 | \$320 | \$17,500 |
| Envelopes | \$4,637 | \$2 | \$605 |
| Fasteners | \$778 | \$2 | \$58 |
| Furnishings | \$15,254 | \$2 | \$1,336 |
| Labels | \$2,451 | \$2 | \$492 |
| Machines | \$26,797 | \$84 | \$8,160 |
| Paper | \$17,492 | \$4 | \$629 |
| Phones | \$72,403 | \$6 | \$2,736 |
| Storage | \$45,930 | \$9 | \$1,555 |
| Supplies | \$9,467 | \$2 | \$4,164 |
| Tables | \$39,155 | \$67 | \$2,679 |

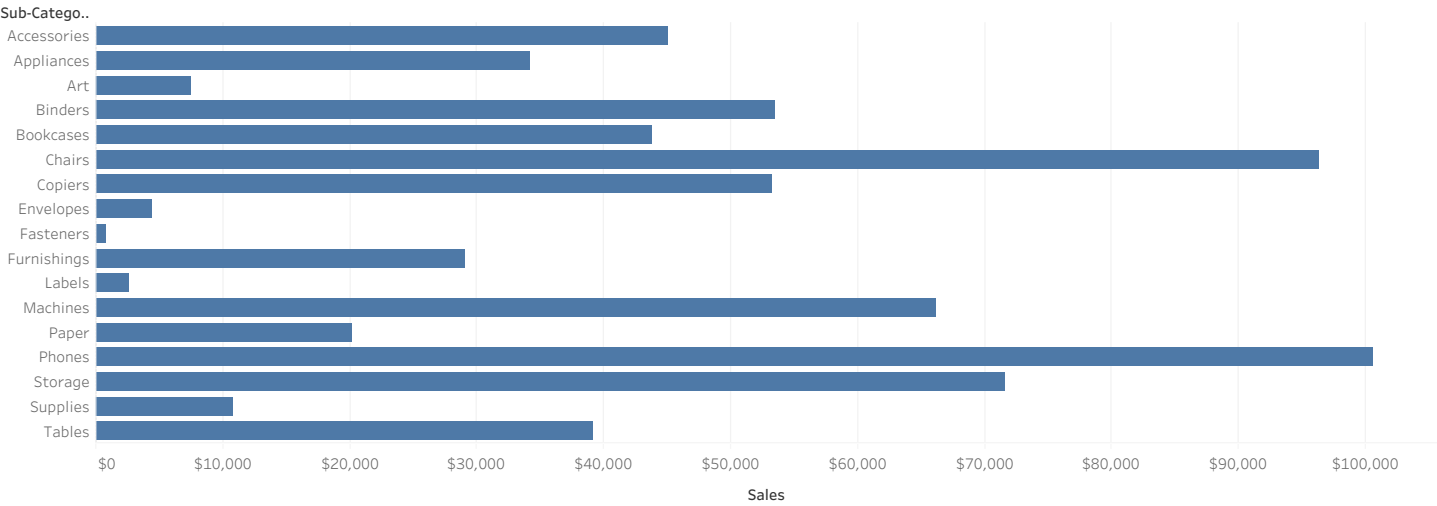
Secondary region Table

| Sub-Catego.. | Max sales | Min sales | Sales |
|--------------|-----------|-----------|-----------|
| Accessories | \$2,310 | \$3 | \$45,033 |
| Appliances | \$2,625 | \$2 | \$34,188 |
| Art | \$289 | \$2 | \$7,486 |
| Binders | \$4,355 | \$1 | \$53,498 |
| Bookcases | \$4,405 | \$35 | \$43,819 |
| Chairs | \$4,416 | \$48 | \$96,261 |
| Copiers | \$11,200 | \$480 | \$53,219 |
| Envelopes | \$362 | \$2 | \$4,376 |
| Fasteners | \$41 | \$1 | \$820 |
| Furnishings | \$1,049 | \$3 | \$29,071 |
| Labels | \$122 | \$3 | \$2,603 |
| Machines | \$9,100 | \$13 | \$66,106 |
| Paper | \$448 | \$3 | \$20,173 |
| Phones | \$4,549 | \$3 | \$100,615 |
| Storage | \$2,934 | \$8 | \$71,613 |
| Supplies | \$4,664 | \$3 | \$10,760 |
| Tables | \$2,065 | \$27 | \$39,140 |

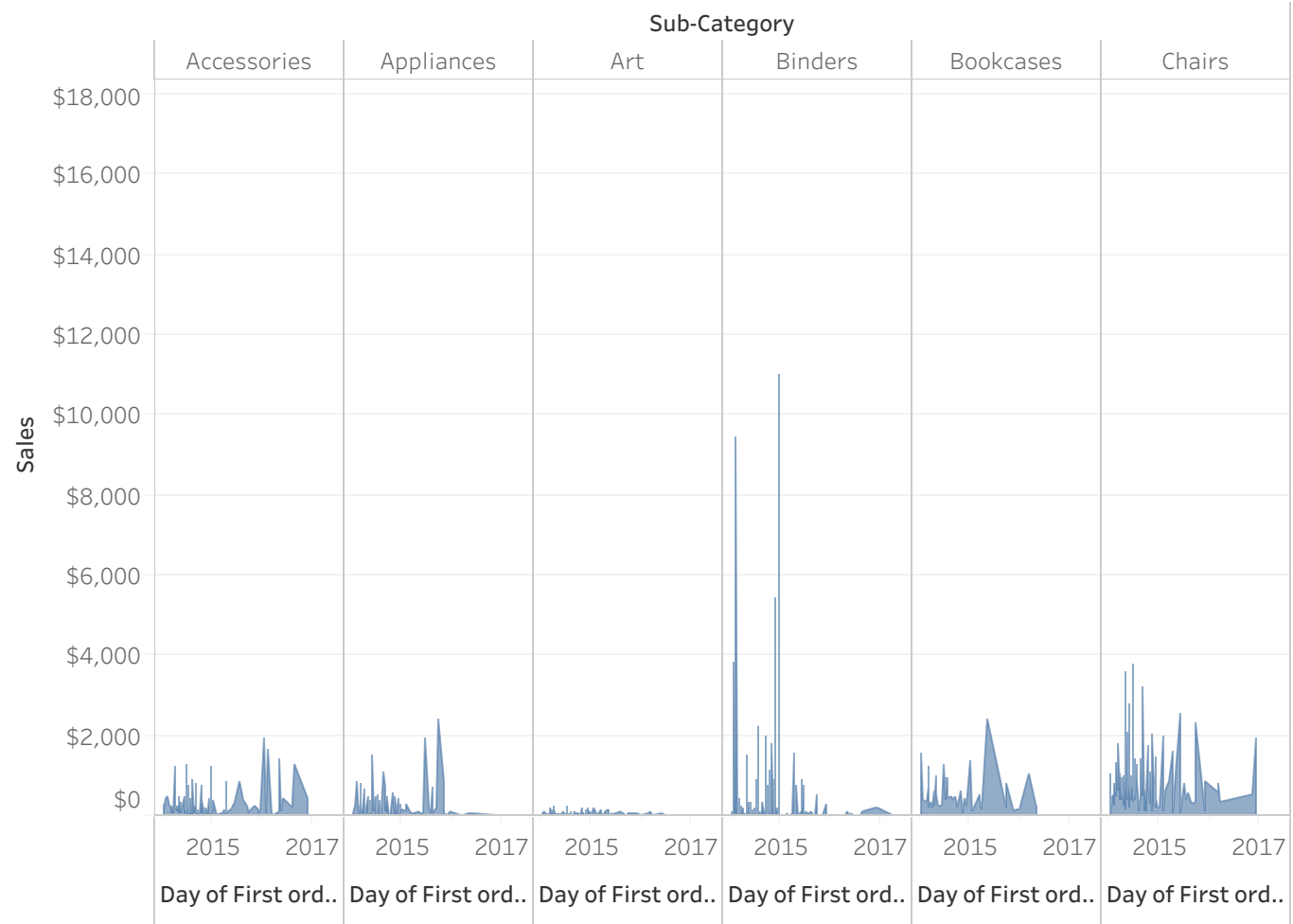
PrimReg barchart



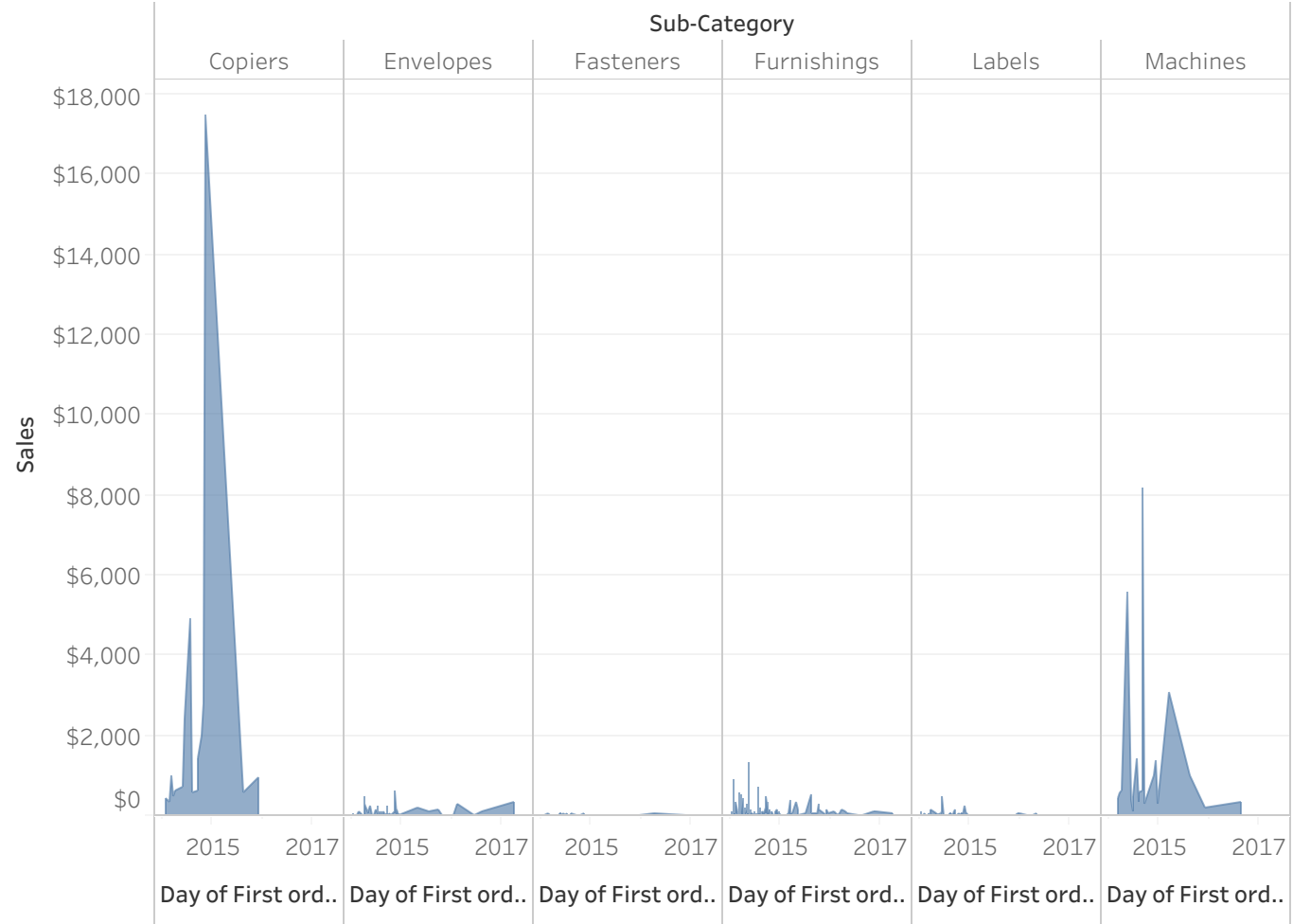
secreg barchart



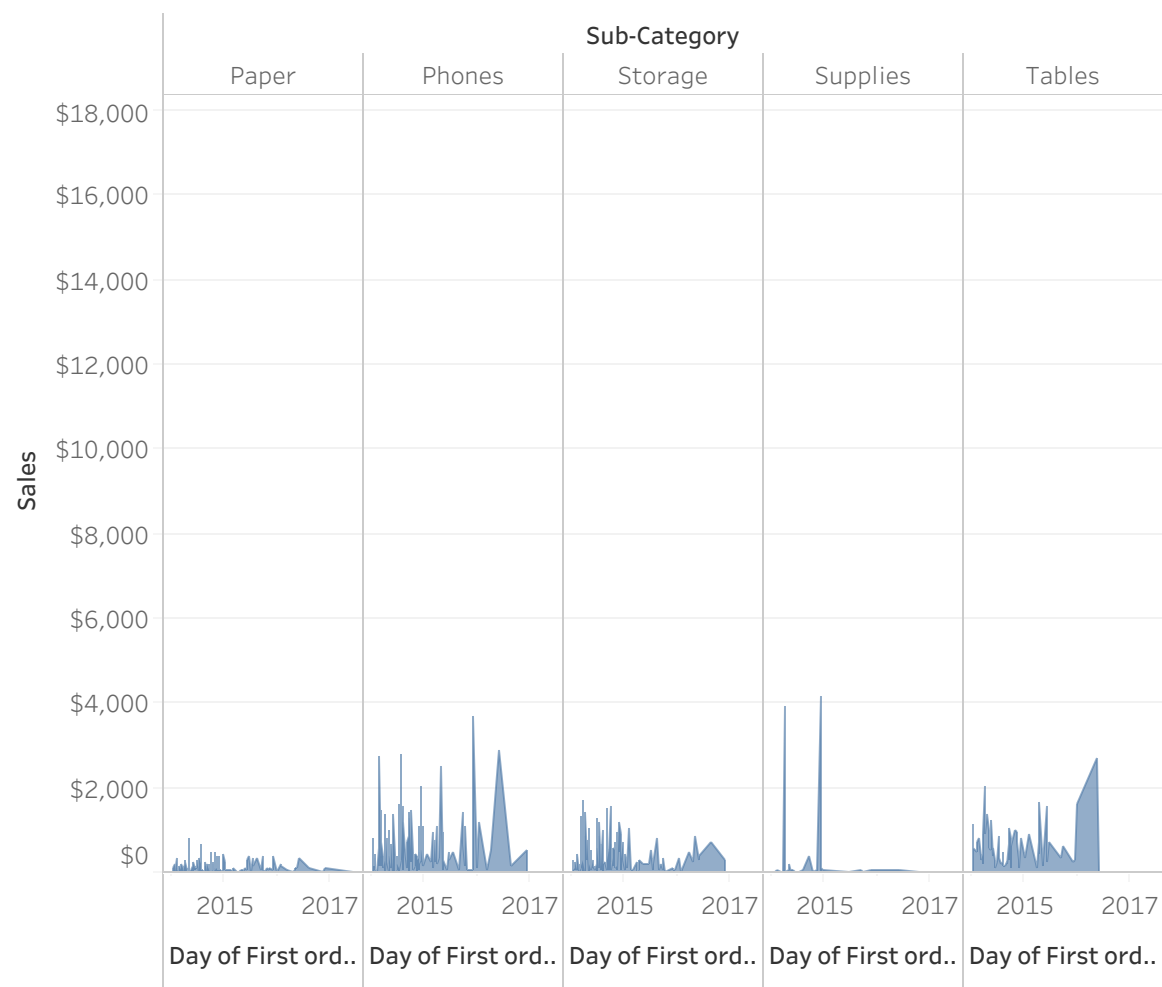
Prime linechart



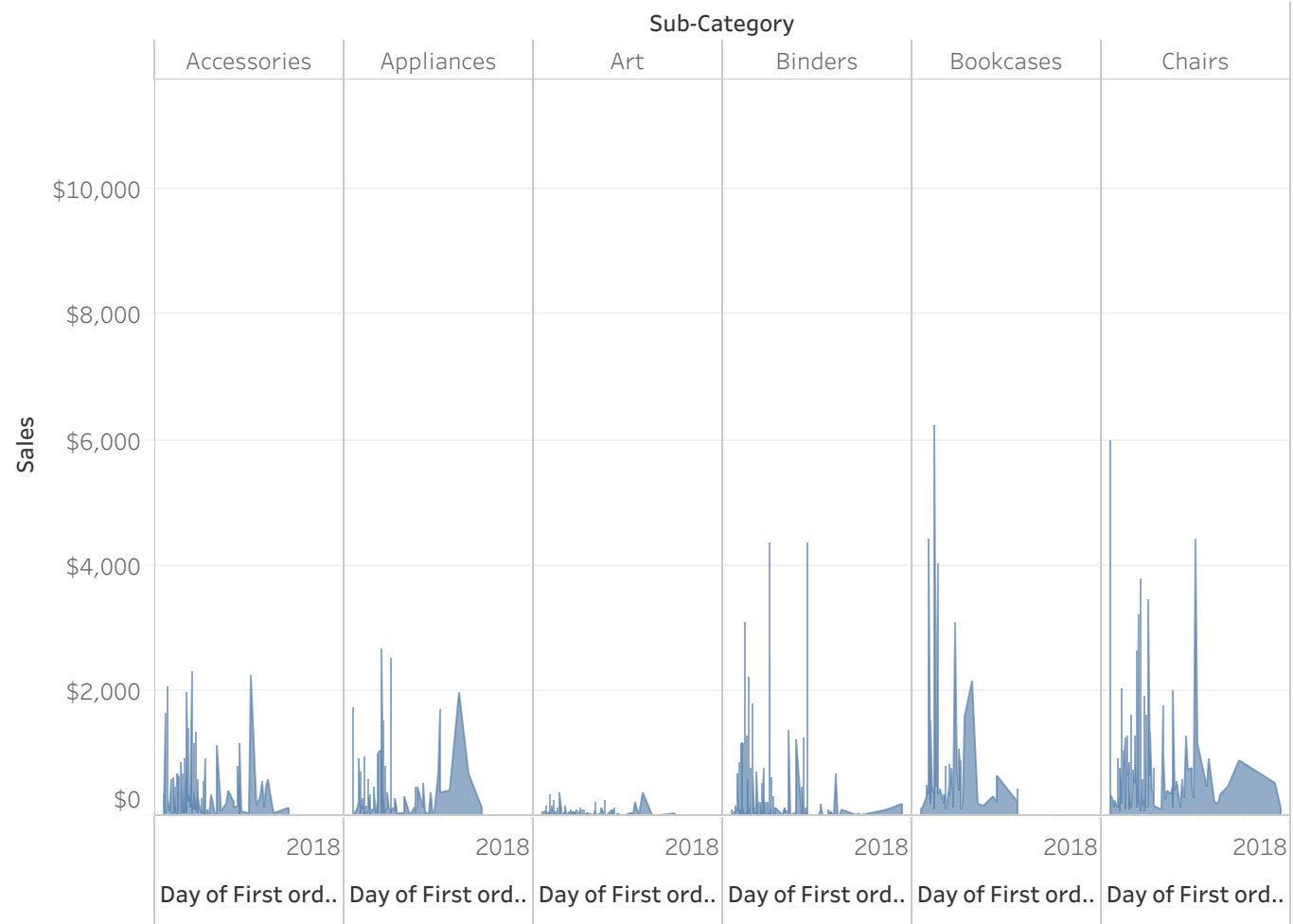
Prime linechart



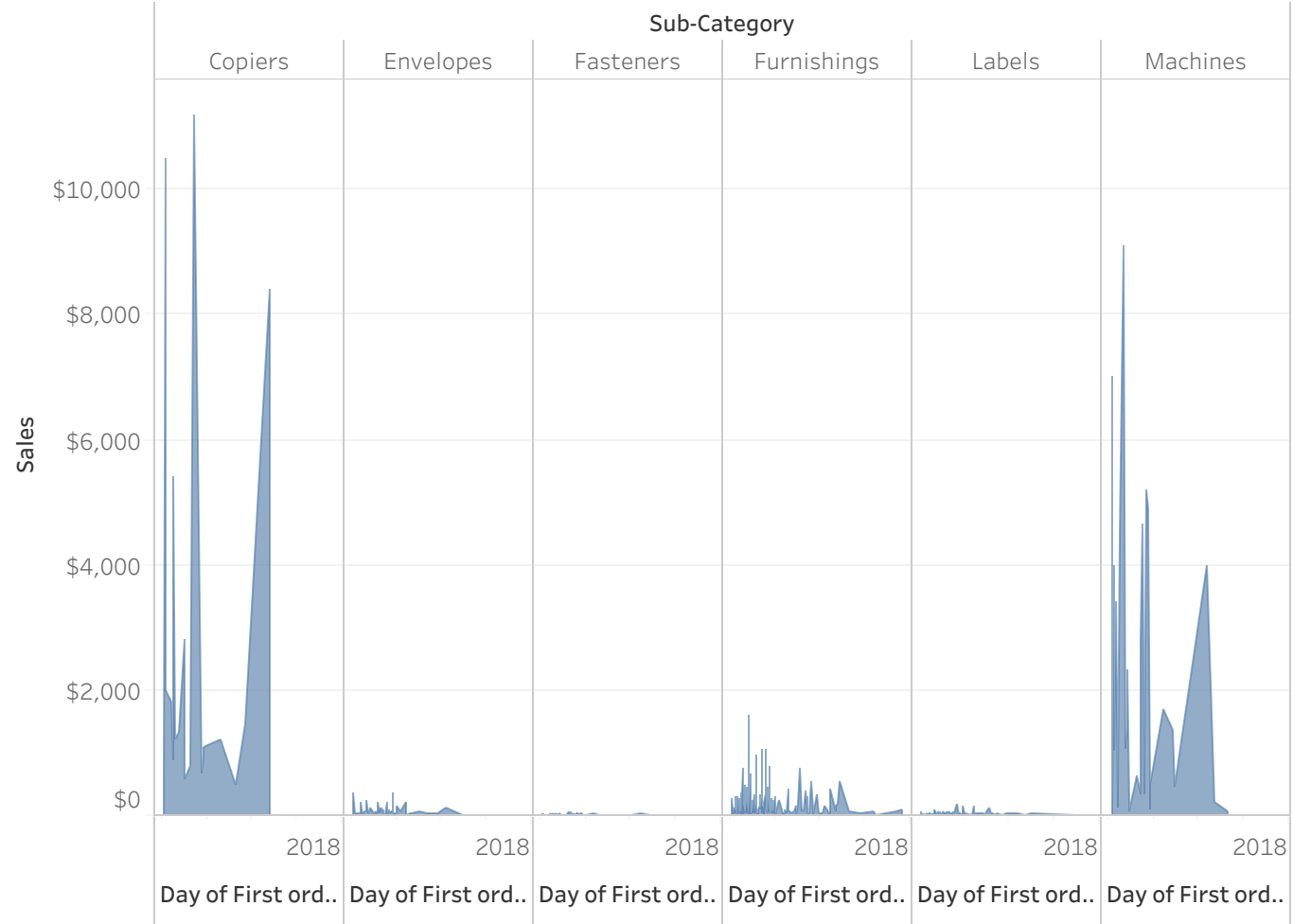
Prime linechart



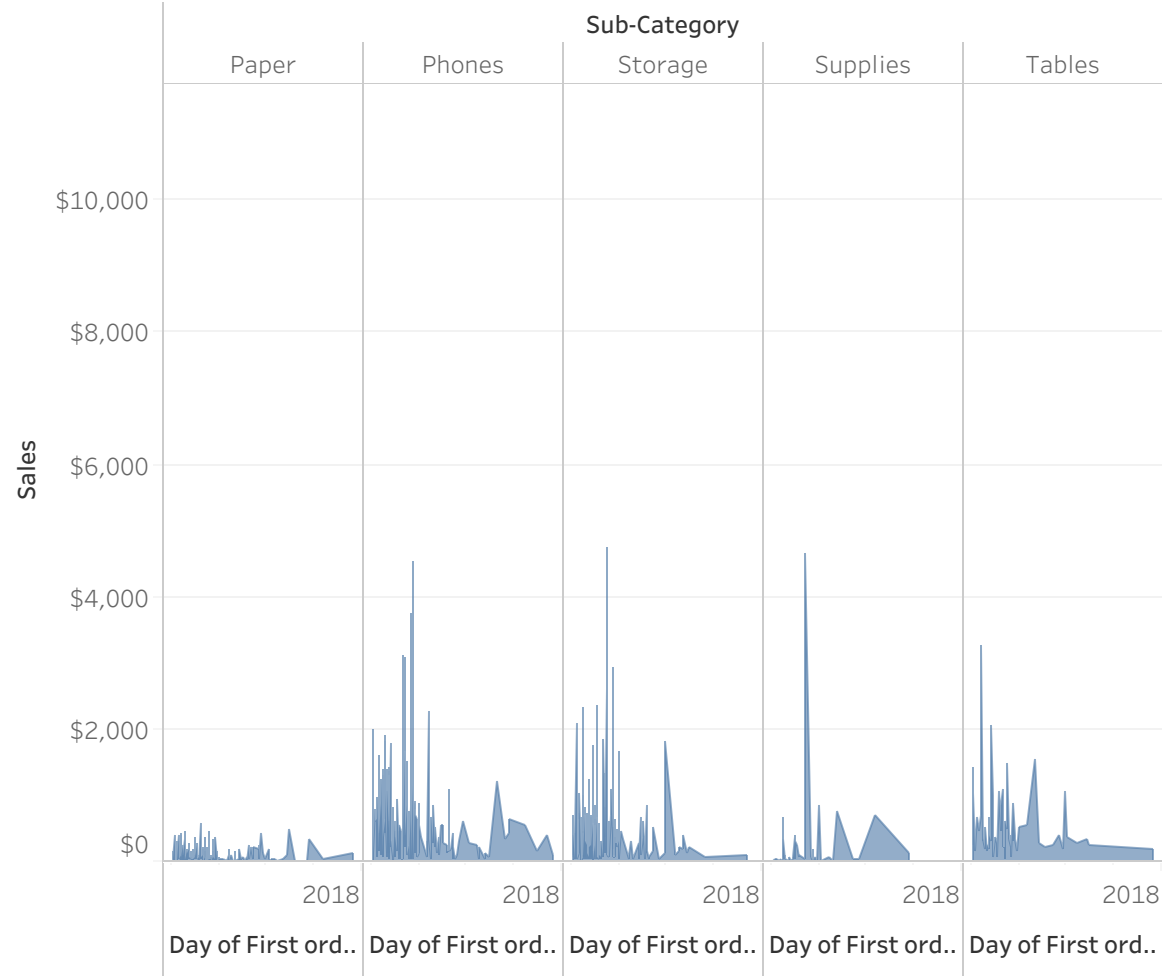
sec linechart



sec linechart



sec linechart

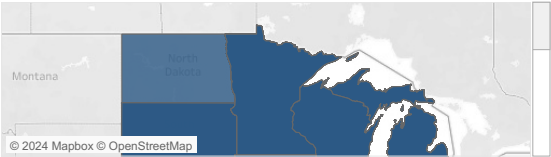


Sales Comparisons by Region

primary data

| Region |
|----------------------------|
| Central |
| First order date :1/3/2014 |
| Total of sales :\$501,240 |
| No of orders :1,175 |
| Avg sales :\$216 |
| No of customers :629 |
| No of products :1,310 |

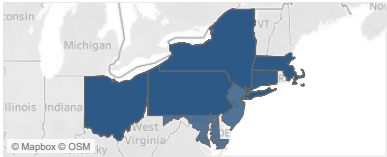
Primary region Map



secondary data

| Region |
|-----------------------------|
| East |
| First order date : 5/3/2016 |
| Total of Sales : \$678,781 |
| No of orders :1,401 |
| Avg Sales : \$238 |
| No of customers: 674 |
| No of products :1,422 |

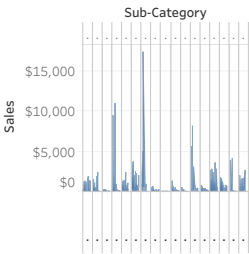
Secondary Region Map



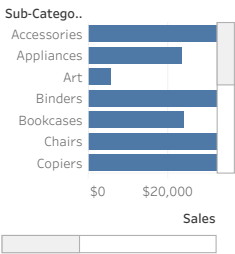
Primary region Table

| Sub-Catego.. | Sales | Min sales | M sales |
|--------------|----------|-----------|---------|
| Accessories | \$33,956 | \$2 | \$ |
| Appliances | \$23,582 | \$0 | \$ |
| Art | \$5,765 | \$1 | \$ |
| Binders | \$56,923 | \$1 | \$ |
| Bookcases | \$24,157 | \$68 | \$ |
| Chairs | \$85,231 | \$27 | \$ |
| Copiers | \$37,260 | \$320 | \$ |
| Envelopes | \$4,637 | \$2 | \$ |
| Fasteners | \$778 | \$2 | \$ |

Prime linechart



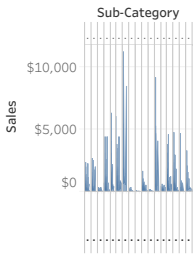
PrimReg barchart



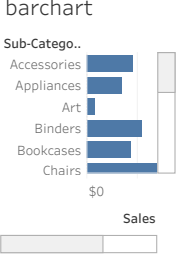
Secondary region Table

| Sub-Catego.. | Max sales | Min sales |
|--------------|-----------|-----------|
| Accessories | \$2,310 | \$ |
| Appliances | \$2,625 | \$ |
| Art | \$289 | \$ |
| Binders | \$4,355 | \$ |
| Bookcases | \$4,405 | \$ |
| Chairs | \$4,416 | \$ |
| Copiers | \$11,200 | \$ |
| Envelopes | \$362 | \$ |

sec linechart



secreg barchart



primary data

Region

Central

First order date :1/3/2014
Total of sales :\$501,240
No of orders :1,175
Avg sales :\$216
No of customers :629
No of products :1,310

secondary data

Region

East

First order date : 5/3/2016
Total of Sales : \$678,781
No of orders : 1,401
Avg Sales : \$238
No of customers: 674
No of products : 1,422