



GoodCabs

GoodCabs Performance Dashboard Tier-II Growth

Domain – Transportation & Mobility

Notes:

- All amounts in INR (₹)
- Distance measured in Km
- Use slicers on each page to filter by city, month & passenger type

Finance

See revenue, new vs repeat revenue, and weekday/weekend trends by city.

Sales

Analyse total trips and revenue split by city and passenger type.

Marketing

Explore new vs repeat passengers and repeat trip patterns by city.

Operations

Monitor trip distance, fares, driver ratings and operational KPIs.

Executive

High-level summary for leadership with key performance indicators.



GoodCabs

Finance

Sales

Marketing

Operations

Executive



HOME

Filter Pane

Passenger Type

new

repeated

Day Type

Weekday

Weekend

month

All

city_name

All

Clear all slicers

Abbreviations:

- PM-Previous Month
- BM-Bench Mark

108.19M

Total Revenue

53.46M

New Passenger Revenue

54.72M

Repeat Passenger Revenue

47.43M

Weekday Revenue

60.76M

Weekend Revenue

city_name	Total Revenue	PM Revenue	MoM %	City Revenue Contribution %
Chandigarh	11058401			0.10
Coimbatore	3523992			0.03
Indore	7635228			0.07
Jaipur	37207497			0.34
Kochi	16997596			0.16
Lucknow	9463551			0.09
Mysore	4054745			0.04
Surat	6431599			0.06
Vadodara	3797200			0.04
Visakhapatnam	8018282			0.07

Monthly Revenue %



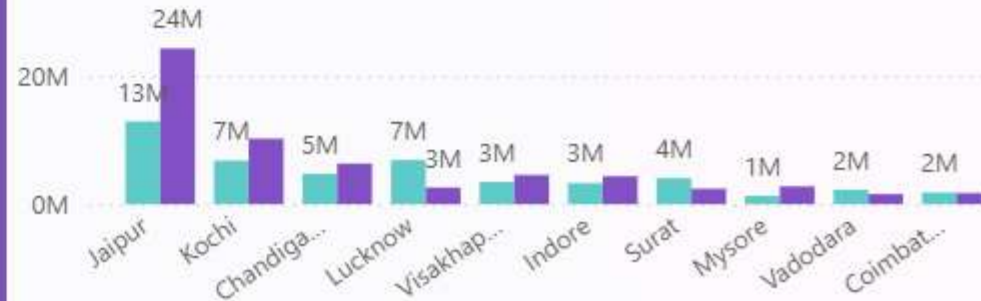
Total Revenue

passenger_type new repeated



Total Revenue

day_type Weekday Weekend





GoodCabs

Finance

Sales

Marketing

Operations

Executive



HOME

Filter Pane

Passenger Type

new

repeated

Day Type

Weekday

Weekend

month

All

city_name

All

Clear all slicers

Abbreviations:

- PM-Previous Month
- BM-Bench Mark

425.90K

Total Trips

177.00K

New Trips

248.91K

Repeated Trips

0.42

New vs Repeat Trip Ratio

city_name	City Trip Count	BM Trips	Trip Change %	Trip Contribution %
Chandigarh	38.98K			0.09
Coimbatore	21.10K			0.05
Indore	42.46K			0.10
Jaipur	76.89K			0.18
Kochi	50.70K			0.12
Lucknow	64.30K			0.15
Mysore	16.24K			0.04
Surat	54.84K			0.13
Vadodara	32.03K			0.08
Visakhapatnam	28.37K			0.07
Total	425.90K			1.00

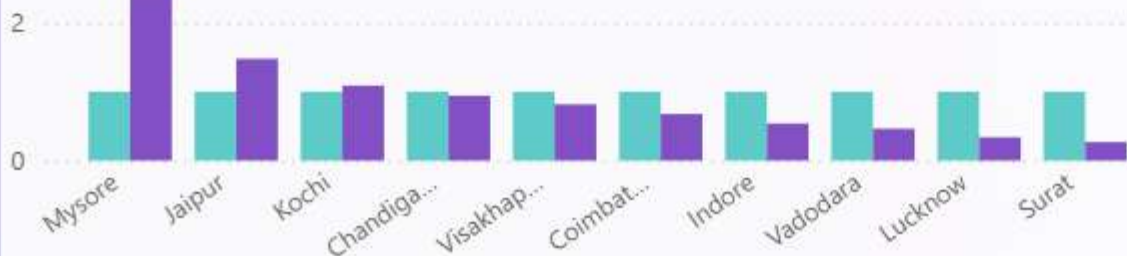
Revenue and City Trip Count

Revenue by City City Trip Count



New vs Repeat Trip Ratio

passenger_type new repeated



New Passenger Revenue and New Trips

New Passenger Revenue New Trips





GoodCabs

Finance

Sales

Marketing

Operations

Executive



Filter Pane

Passenger Type

new

repeated

Day Type

Weekday

Weekend

month

All

city_name

All

Clear all slicers

Abbreviations:

- * PM-Previous Month
- * BM-Bench Mark

238.31K

Total Passengers

177.00K

New Passengers

61.31K

Repeat Passengers

0.26

RPR %

city_name	Total Passengers	Repeat Passengers	New Passengers
Chandigarh	23978	5070	18908
Coimbatore	11065	2551	8514
Indore	22079	7216	14863
Jaipur	55538	9682	45856
Kochi	34042	7626	26416
Lucknow	25857	9597	16260
Mysore	13158	1477	11681
Surat	20264	8638	11626
Vadodara	14473	4346	10127
Visakhapatnam	17855	5108	12747

Revenue and Trip Count

Revenue by City City Trip Count



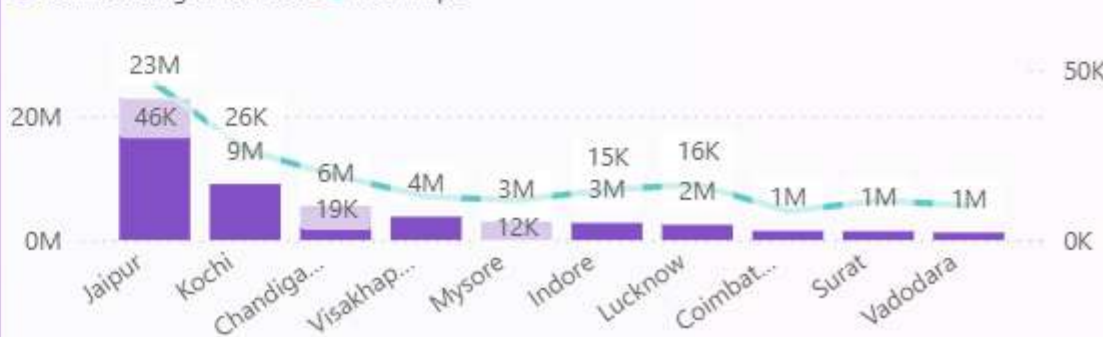
Trip Ratio

passenger_type new repeated



New Passenger Revenue and New Trips

New Passenger Revenue New Trips





GoodCabs

Finance

Sales

Marketing

Operations

Executive



HOME

Filter Pane

Passenger Type

new

repeated

Day Type

Weekday

Weekend

month

All

city_name

All

Clear all slicers

Abbreviations:

- PM-Previous Month
- BM-Bench Mark

8.15M

Total Distance

19.13

Avg Trip Distance

45

Max Trip Distance

5

Min Trip Distance

city_name	Total Trips	Avg Fare per Trip	Total Distance	Max Trip Distance	Min Trip Distance
Jaipur	77K	483.92	2308K	45	15
Kochi	51K	335.25	1220K	38	10
Chandigarh	39K	283.69	917K	35	12
Visakhapatnam	28K	282.67	640K	35	10
Mysore	16K	249.71	268K	25	8
Indore	42K	179.84	701K	25	8
Coimbatore	21K	166.98	316K	22	8
Lucknow	64K	147.18	805K	20	5
Vadodara	32K	118.57	369K	18	5
Surat	55K	117.27	603K	17	5

Weekend Trips and Weekend Revenue by city_name

Weekend Trips Weekend Revenue



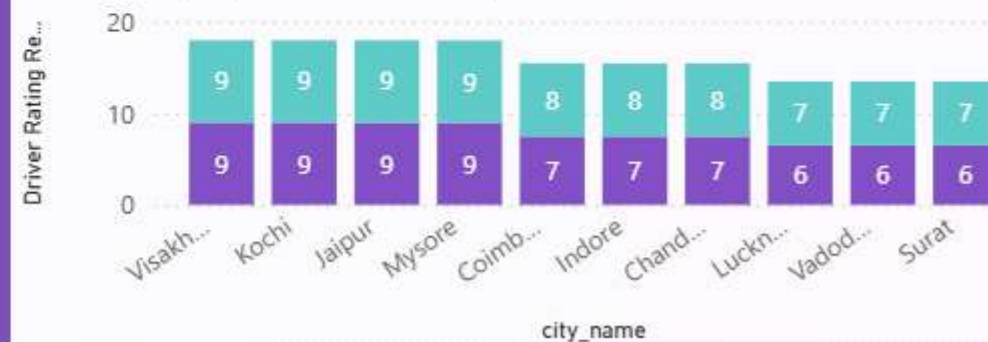
Avg Fare per Km and Avg Trip Distance by city_name

Avg Fare per Km Avg Trip Distance



Driver Rating Repeated and Driver Rating New by city_name

Driver Rating Repeated Driver Rating New





GoodCabs

Finance

Sales

Marketing

Operations

Executive



HOME

Filter Pane

Passenger Type

new

repeated

Day Type

Weekday

Weekend

month

All

city_name

All

Clear all slicers

Abbreviations:

- PM-Previous Month
- BM-Bench Mark

108.19M

Total Revenue

425.90K

Total Trips

45

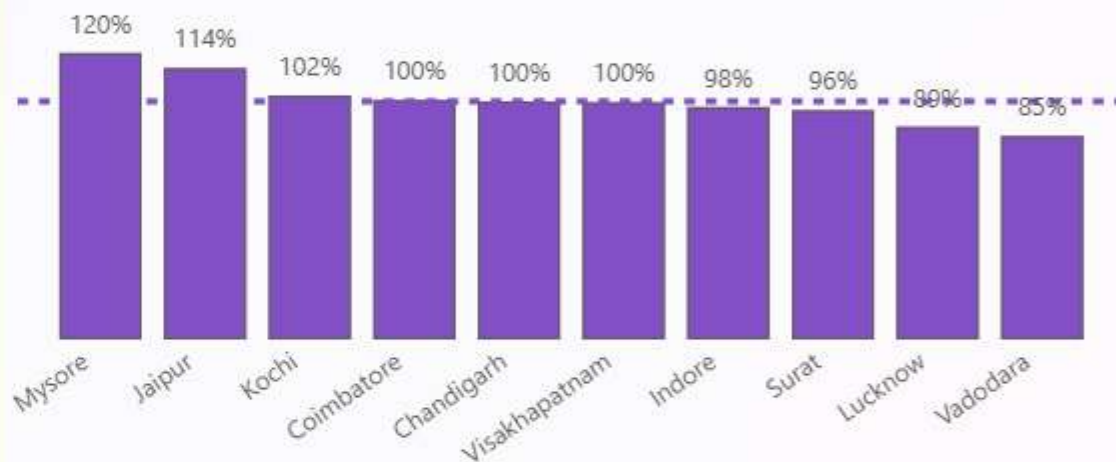
Max Trip Distance

7.66

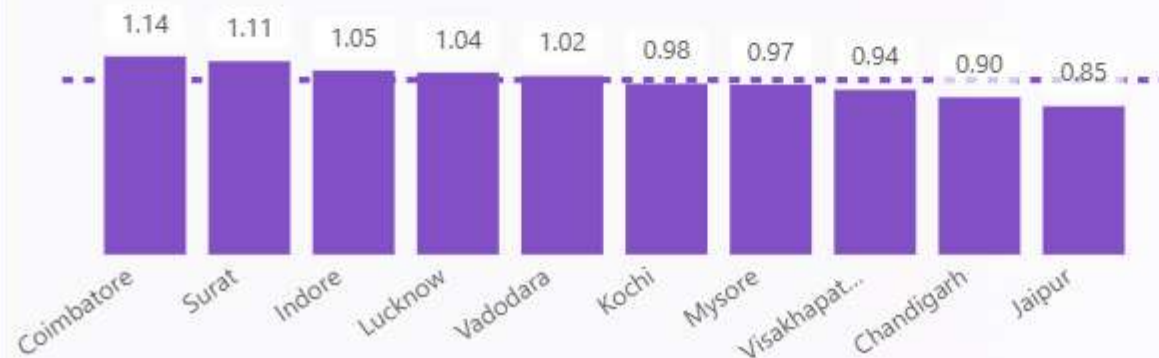
Avg Passenger Rating

city_name	Total Trips	Revenue by City	Total Passengers	City RPR %
Chandigarh	39K	11.06M	23.98K	0.21
Coimbatore	21K	3.52M	11.07K	0.23
Indore	42K	7.64M	22.08K	0.33
Jaipur	77K	37.21M	55.54K	0.17
Kochi	51K	17.00M	34.04K	0.22
Lucknow	64K	9.46M	25.86K	0.37
Mysore	16K	4.05M	13.16K	0.11
Surat	55K	6.43M	20.26K	0.43
Vadodara	32K	3.80M	14.47K	0.30
Visakhapatnam	28K	8.02M	17.86K	0.29

Trips Target Achievement Rate



New Passenger Target Achievement Rate



Passenger Rating Target Achievement Rate

