

India's Agricultural Crop Production Analysis (1997-2021)

1. INTRODUCTION

1.1 Overview

A brief description about your project

This report delves into the captivating realm of India's agricultural cultivation, providing a comprehensive visual exploration of key aspects and trends in the agricultural sector. Through the visual representations, readers can gain valuable insights into crop production, seasonal variations, regional distribution, and overall production trends. These visualizations enable intuitive analysis, allowing stakeholders to uncover patterns, identify areas of growth or concern, and make data-driven decisions.

By harnessing the power of Tableau, this report not only presents the data in a visually appealing manner but also provides an interactive experience for readers to explore the intricacies of India's agricultural cultivation. To Extract the Insights from the data and put the data in the form of visualizations, Dashboards and Story we employed Tableau tool.

1.2 PURPOSE

The use of this project. What can be achieved using this.

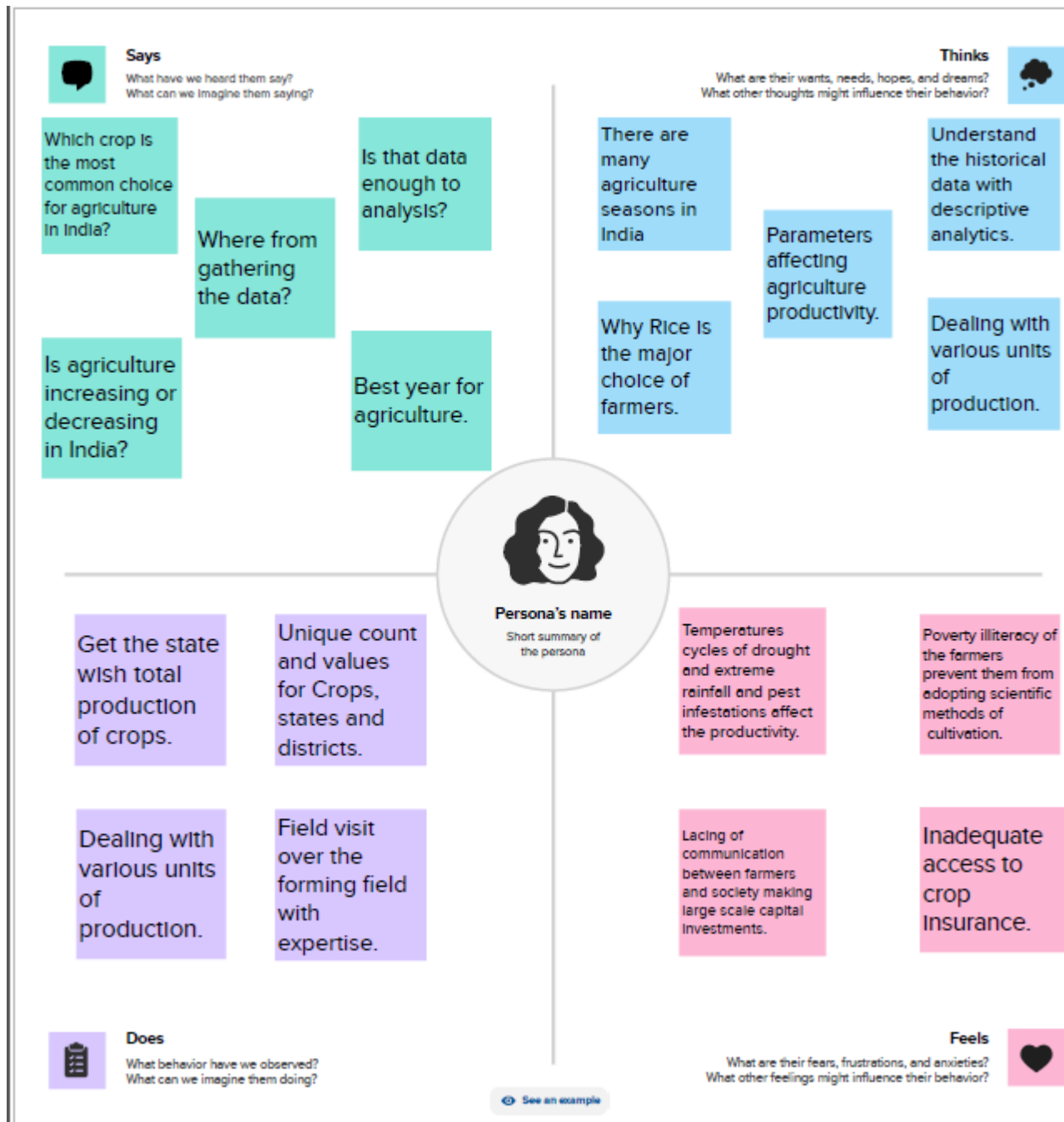
1. **Optimizing Crop Yields:** By analyzing historical data on crop production, weather patterns, and soil quality, farmers can make informed decisions about which crops to plant, when to plant them, and how to manage them for maximum yield.
2. **Resource Allocation:** Data analysis helps in efficient allocation of resources like water, fertilizers, and pesticides. Farmers can use data to determine the right amount of inputs required, reducing waste and cost.
3. **Risk Assessment:** It allows for the assessment of risks associated with crop production, including the potential impact of adverse weather conditions, pests, and diseases. This enables farmers to implement risk mitigation strategies.

4. **Market Planning:** Analyzing crop production data can help farmers anticipate market demand, make pricing decisions, and plan for the marketing of their crops.
5. **Research and Innovation:** Data analysis aids agricultural researchers in identifying trends and patterns, leading to innovations in crop varieties, farming techniques, and pest control methods.
6. **Environmental Sustainability:** It assists in assessing the environmental impact of agricultural practices and promotes sustainable farming practices that minimize negative effects on the environment.
7. **Food Security:** By analyzing crop production data, policymakers can assess the country's food security situation and take appropriate measures to ensure a stable food supply.


In summary, data analysis in agricultural crop production is essential for improving productivity, reducing risks, ensuring food security, and promoting sustainable farming practices in India.

2.Problem Definition & Design Thinking

2.1.Empathy Map



2.2.IDEATION & BRAINSTORMING:



3.RESULT

Profile - sivasakthi.m2506 | Table x +

public.tableau.com/app/profile/sivasakthi.m2506/vizzes

Gmail YouTube Maps

salesforce

tableau public Create v Learn

Want to take your data skills to the next level? Connect with the Tableau Community to accelerate your learning. [Show me](#)

Customize Banner

Sivasakthi M

Edit Profile

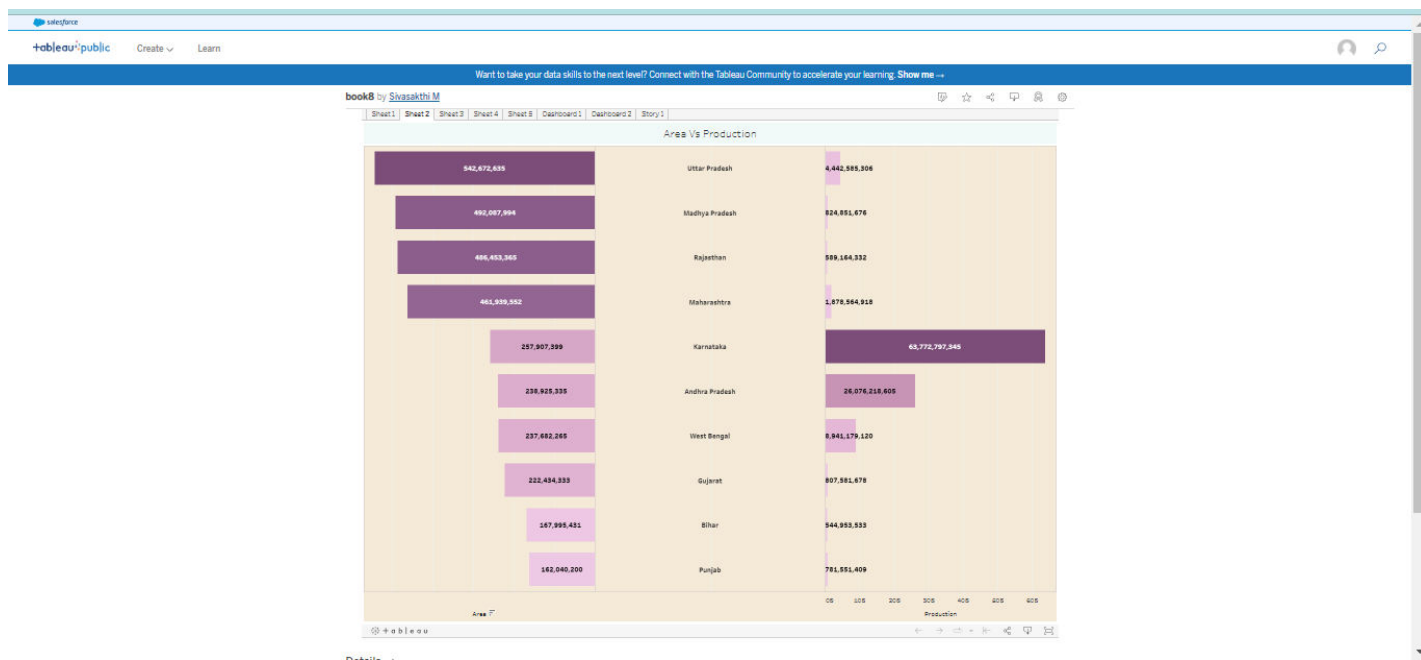
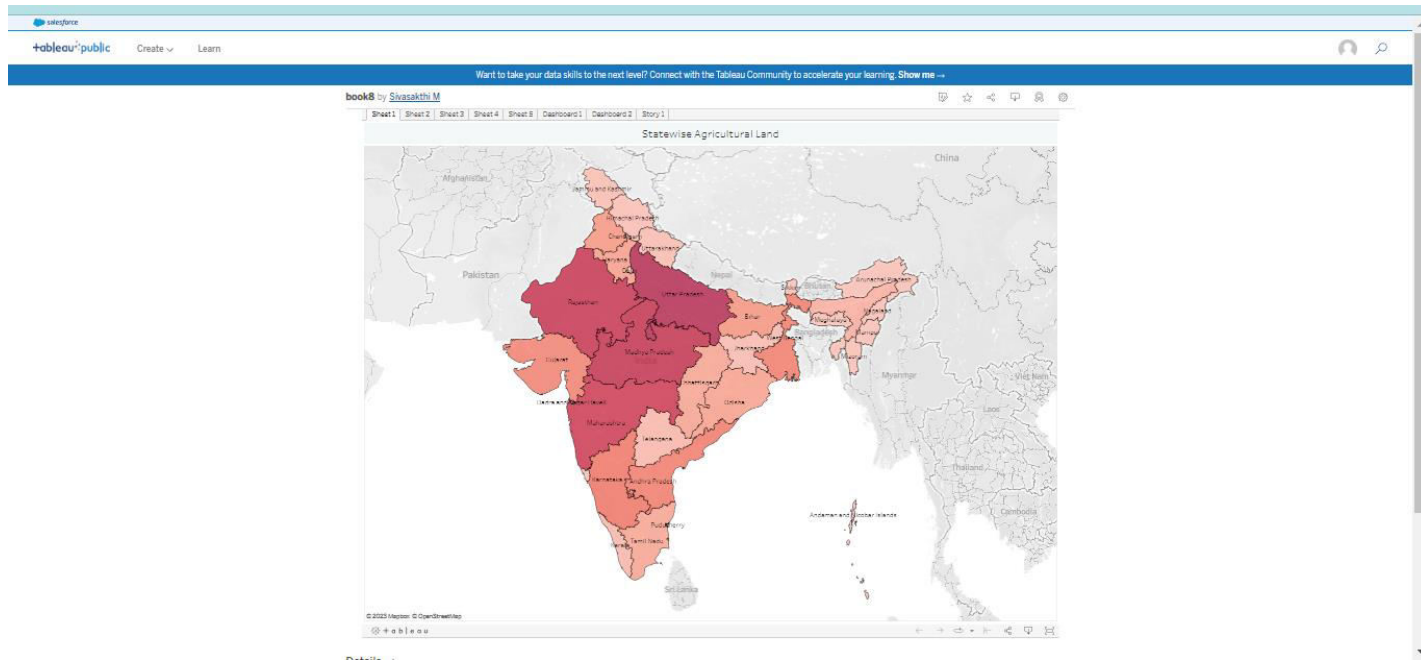
Vizzes Favorites Following Followers

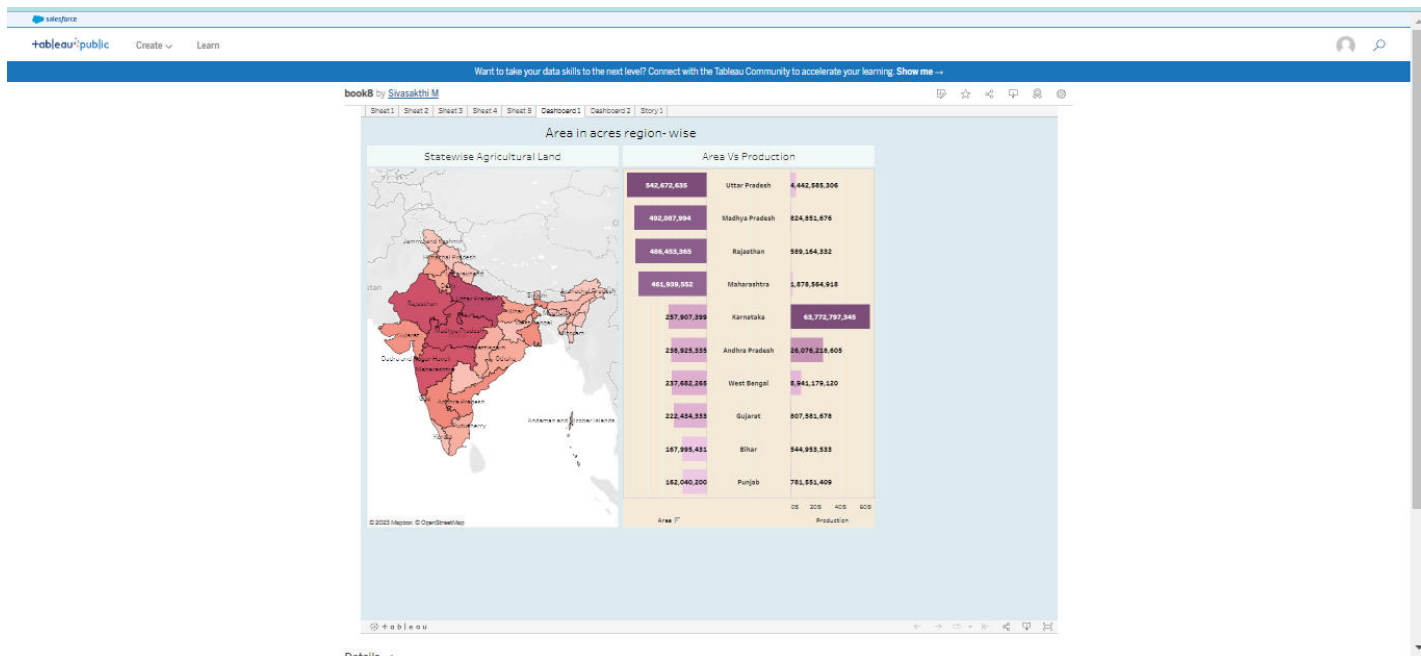
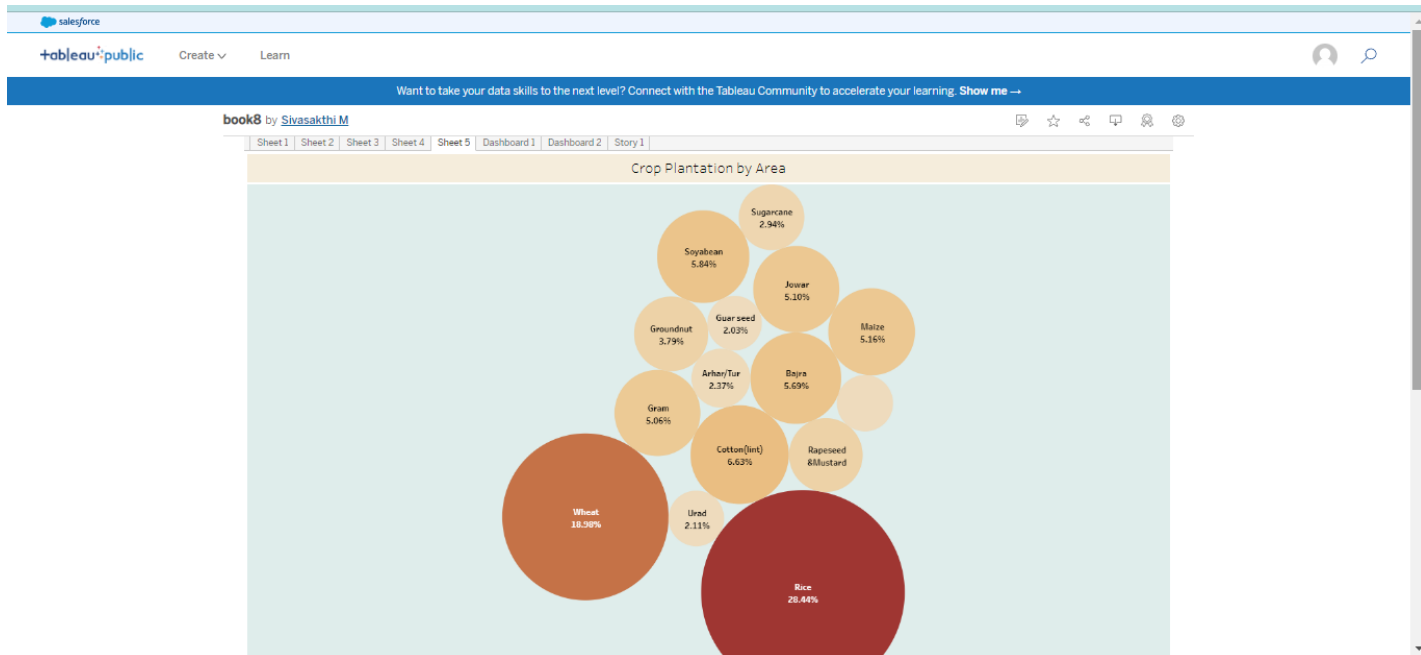
Create a Viz

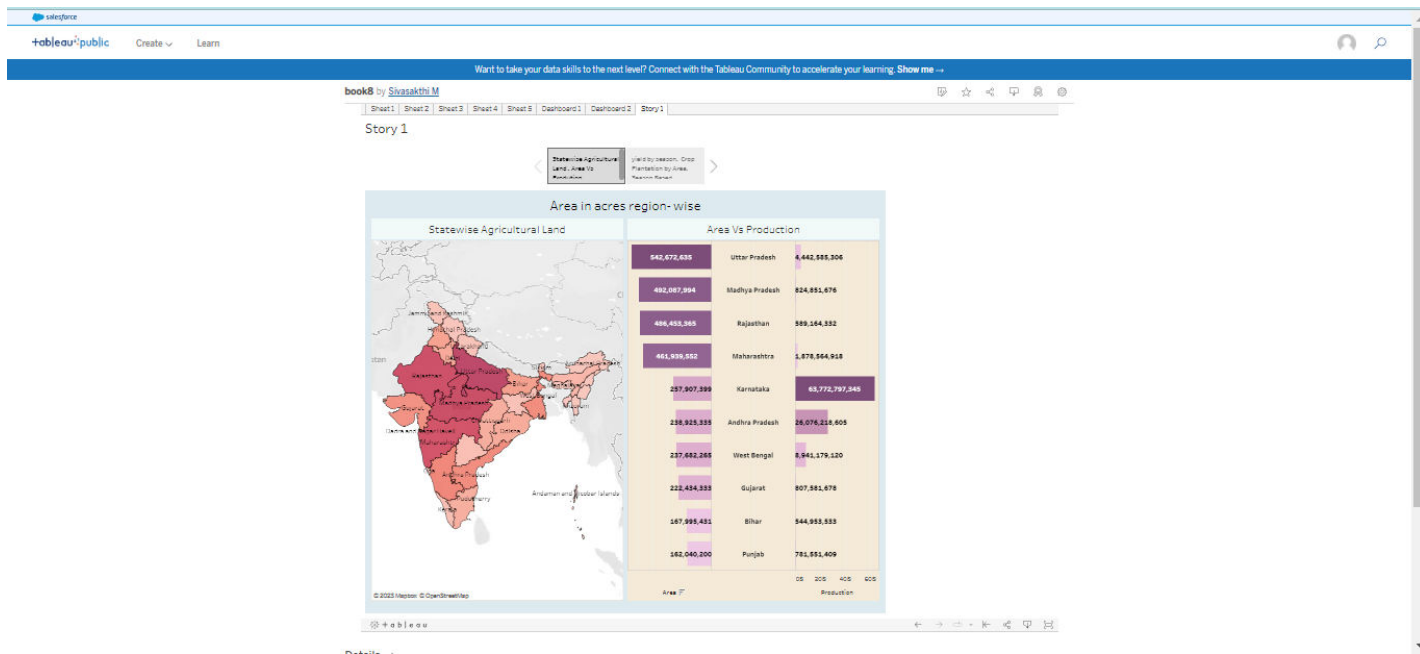
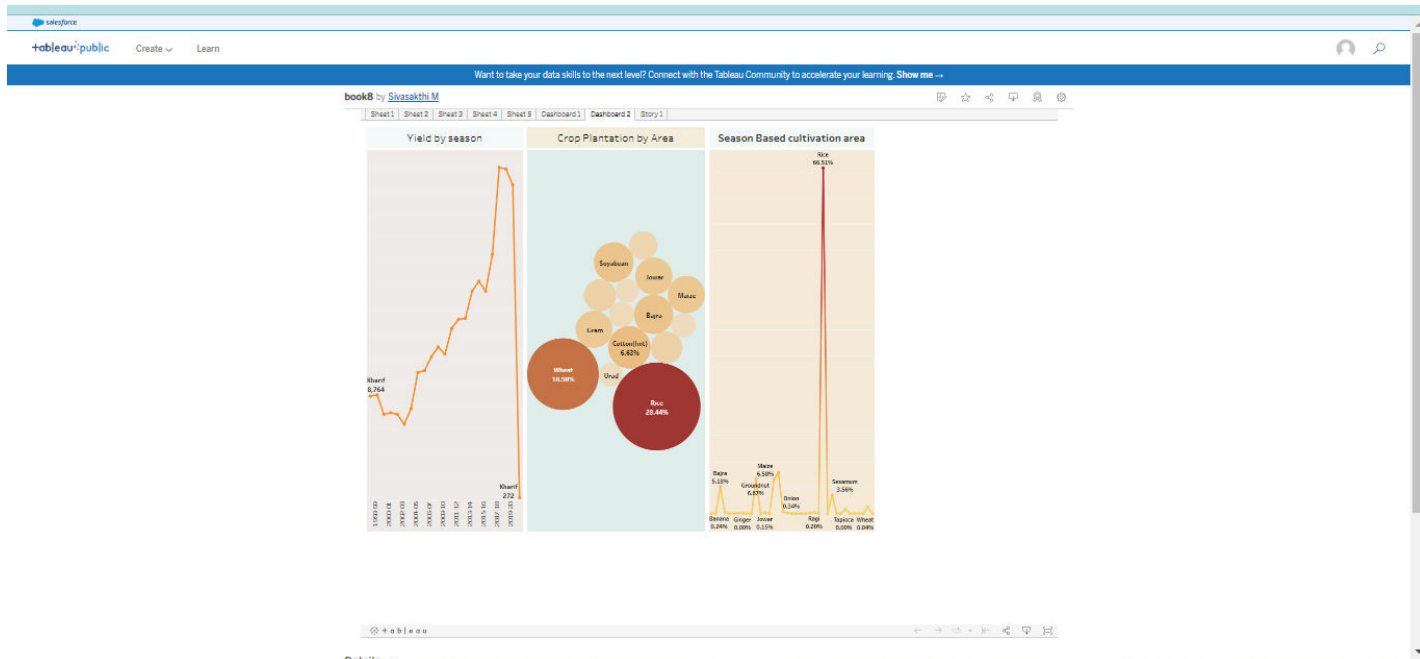
Story 1

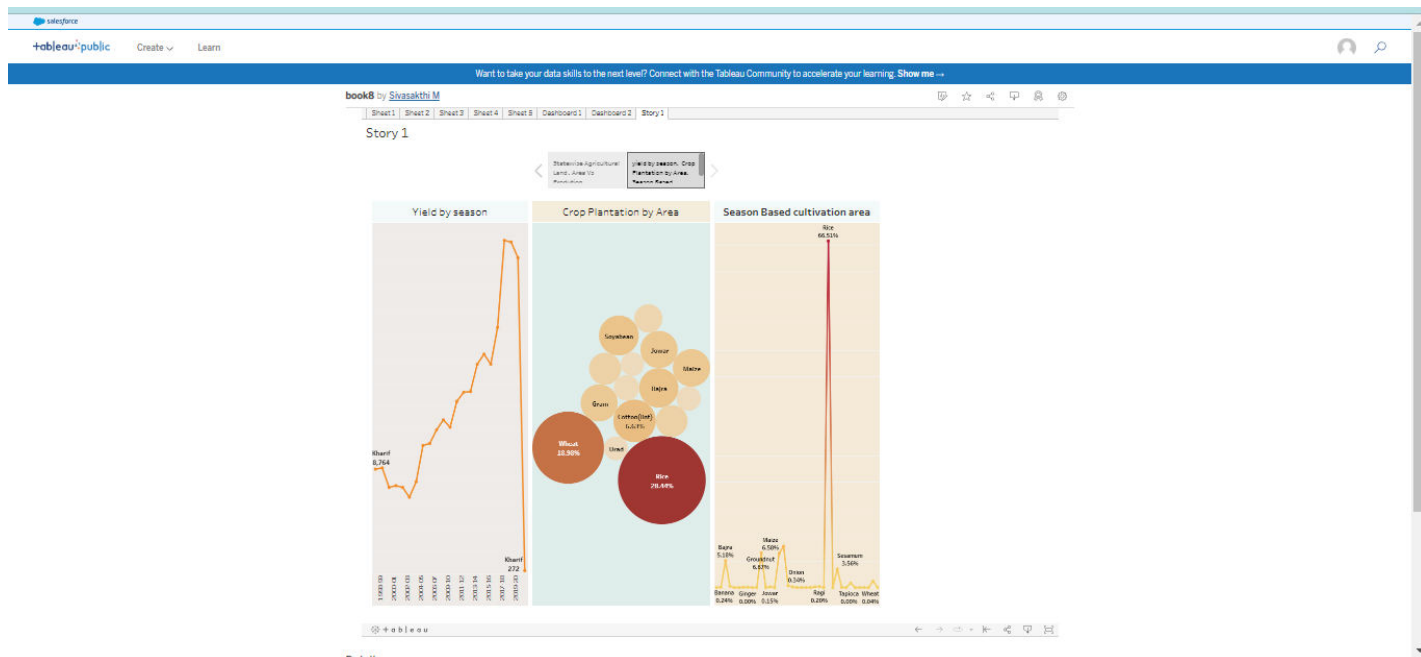
book8

Sivasakthi M









2 ADVANTAGES AND DISADVANTAGES.

Advantages:

1. **Food Security:** It helps ensure a stable food supply for the country's large population, reducing the risk of food shortages.
2. **Economic Growth:** Agriculture contributes significantly to India's GDP, and analysis aids in optimizing production for economic growth.

3. **Policy Formulation:** Data-driven analysis informs government policies, subsidies, and support measures for farmers.
4. **Risk Management:** Understanding crop yields and patterns helps farmers and policymakers manage risks related to weather, pests, and market fluctuations.
5. **Sustainability:** Analysis can promote sustainable farming practices by identifying areas with overuse of resources or environmental concerns.
6. **Trade Opportunities:** Crop data informs export-import decisions, fostering international trade opportunities.
7. **Rural Development:** It supports rural livelihoods by improving crop productivity and income for farmers.
8. **Innovation:** Analysis drives technological advancements and innovation in agriculture.
9. **Research and Education:** It aids in agricultural research and provides educational insights for future generations of farmers.

Climate Resilience: Crop production analysis can help adapt to climate change by identifying suitable crops and practices for changing conditions.

Disadvantages:

1. **Data Quality:** Inaccurate or incomplete data can lead to unreliable analysis, hindering effective decision-making.

2. **Resource Constraints:** Limited resources, both human and financial, can restrict the scope and depth of analysis.
3. **Time-Consuming:** Gathering and analyzing data from a vast and diverse agricultural landscape can be time-consuming.
4. **Technological Gaps:** Many farmers lack access to advanced technology, making it difficult to collect accurate data from all regions.
5. **Variability:** Agricultural conditions vary widely across India, making it challenging to develop one-size-fits-all strategies.
6. **Privacy Concerns:** Collecting farm-level data raises privacy concerns for farmers, who may be reluctant to share sensitive information.
7. **Policy Implementation:** Effective policy implementation based on analysis findings can be challenging due to bureaucratic hurdles.
8. **Market Dynamics:** Crop analysis may not always account for rapidly changing market dynamics, affecting pricing and sales.
9. **Resistance to Change:** Farmers may resist adopting recommended practices, even when analysis suggests they would be beneficial.

Environmental Impact: Focusing solely on production may lead to environmental degradation if sustainable practices are not considered.

5.APPLICATIONS

India's agricultural crop production analysis has multifaceted applications, serving as the cornerstone of informed decision-making across the agricultural sector. It empowers policymakers to formulate effective strategies, allocate resources, and manage risks, thus ensuring food security and rural development.

Additionally, it aids in market forecasting, enabling farmers and traders to make economically sound choices. This analysis also fosters sustainability by identifying areas for resource optimization and supporting climate adaptation. Moreover, it plays a pivotal role in driving innovation, enhancing financial planning, and promoting transparency, thereby contributing significantly to India's agricultural growth, economic stability, and the welfare of its farming community

6.CONCLUSION

In conclusion, India's agricultural crop production analysis is a crucial tool that underpins the nation's food security, economic growth, and rural development. It serves as the foundation for informed decision-making, guiding policies, resource allocation, and risk management in the agricultural sector. From market forecasting to climate adaptation and sustainability initiatives, this analysis plays a versatile role in addressing the diverse challenges faced by Indian agriculture. Furthermore, it fosters innovation, financial planning, and transparency, ultimately contributing to the overall well-being of farmers and the sustainable growth of the nation's agricultural landscape. As India continues to evolve as a global agricultural player, the importance of robust crop production analysis remains paramount for shaping its future in agriculture

7.FUTURE SCOPE

The future scope of agricultural crop production analysis in India is exceptionally promising, marked by the integration of cutting-edge technologies, big data analytics, and sustainable farming practices. Precision agriculture, powered by IoT and AI, will enable farmers to maximize crop yields while conserving resources. Climate-resilient crop

varieties and innovative practices will become essential in the face of climate change. Blockchain technology will ensure transparency and traceability in the supply chain, bolstering consumer confidence. Market intelligence tools will guide farmers in responding to market dynamics, while government initiatives and international collaborations will further elevate the importance of data-driven decision-making. This evolving landscape will not only secure India's food supply but also bolster the nation's position in global agriculture and foster rural development

8.APPENDIX

Dashboard-1 link

https://public.tableau.com/views/book8_16958892921910/Dashboard1?:language=en-US&:display_count=n&:origin=viz_share_link

Dashboard-2 link

https://public.tableau.com/views/book8_16958892921910/Dashboard2?:language=en-US&:display_count=n&:origin=viz_share_linknk

Storyboard link

https://public.tableau.com/views/book8_16958892921910/Story1?:language=en-US&:display_count=n&:origin=viz_share_link

Project presentation link

https://drive.google.com/file/d/1nSEyu_loVI9hM0UNwmEIJxhf3awYsKaJ/view?usp=drivesdk

