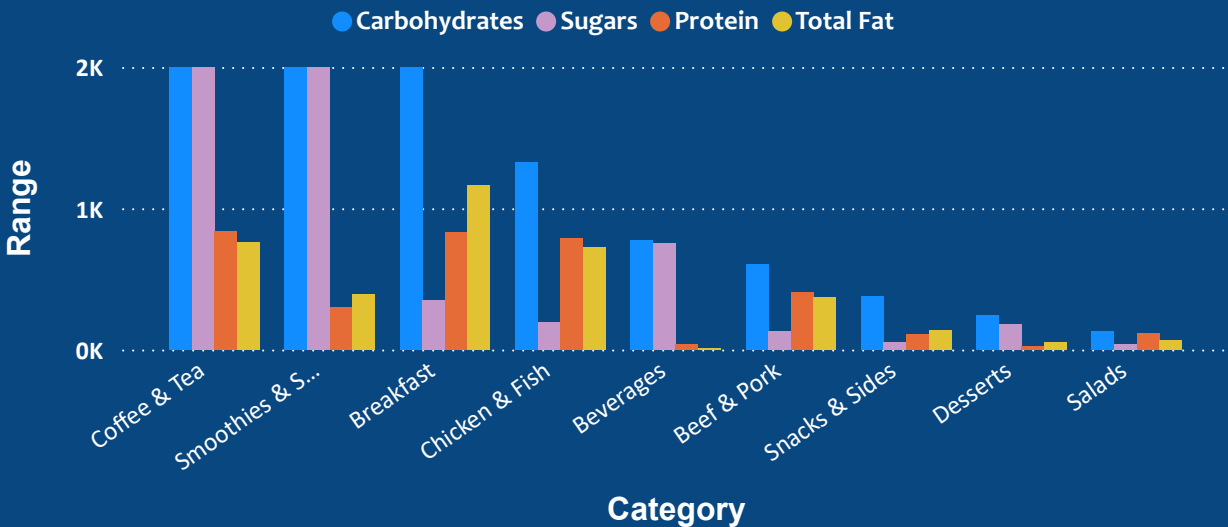



Nutrition Insights Dashboard

Nutrient Distribution based on Category



Categories



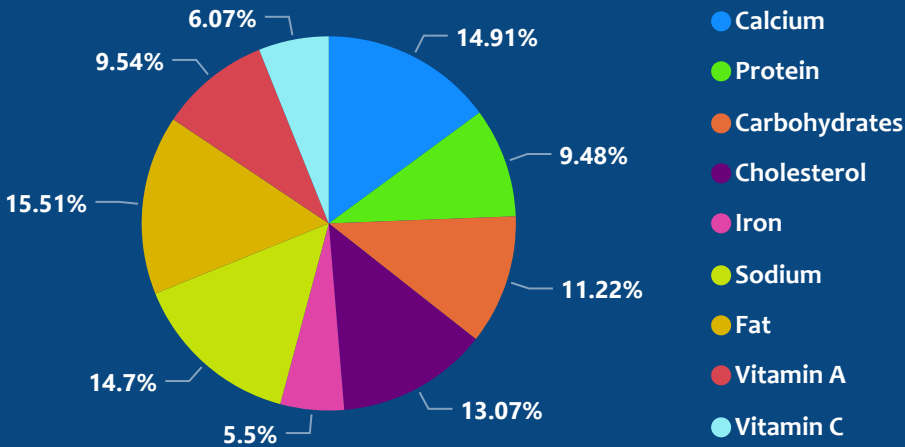
Total Category

9

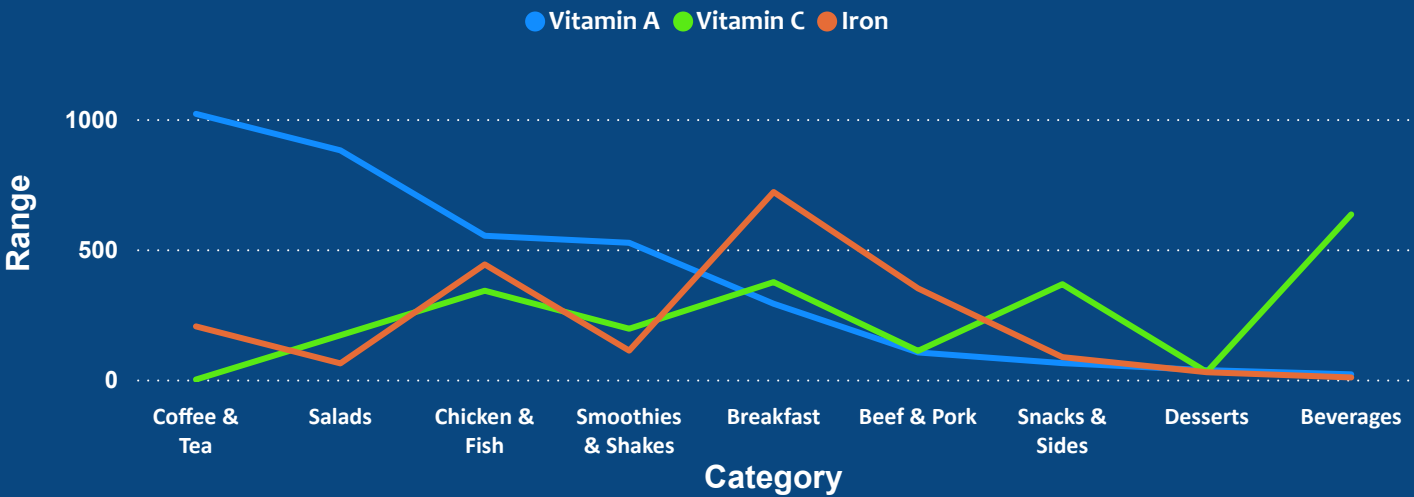
Total Items

260

Distribution of Nutrients



Vitamins and Iron Trends Across Categories



Distribution of Nutrients for Items

Category

- ☐ Beef & Pork
- ☐ Beverages
- ☐ Breakfast
- ☐ Chicken & Fish
- ☐ Coffee & Tea
- ☐ Desserts
- ☒ Salads
- ☐ Smoothies & Shak...
- ☐ Snacks & Sides

Item

- ☐ Premium Bacon Ranch Salad (without Chicken)
- ☐ Premium Bacon Ranch Salad with Crispy Chic...
- ☐ Premium Bacon Ranch Salad with Grilled Chi...
- ☐ Premium Southwest Salad (without Chicken)
- ☐ Premium Southwest Salad with Crispy Chicken
- ☐ Premium Southwest Salad with Grilled Chicken

Calories

1620

Sugar

41

Protein

119

Cholesterol

310

Carbohydrates

130

Fat

70

Sodium

3530

Dietary Fiber

27

Daily Value in Percentage

90	43	104	62
Calcium	Carbohydr...	Cholesterol	Iron
111	111	147	110
Saturated ...	Fiber	Sodium	Total Fat
880	170		
Vitamin A	Vitamin C		