

# Hospitality Domain

Filter by room

All

Filter by City

All

Revenue

0.00

May 22

Jun 22

Jul 22

W  
19

W  
20

W  
21

W  
22

W  
23

W  
24

W  
25

W  
26

W  
27

W  
28

W  
29

W  
30

W  
31

Revenue

1.69bn

ADR

12.70K

Realisation %

70.14%

Occupation %

57.79%

RevPAR

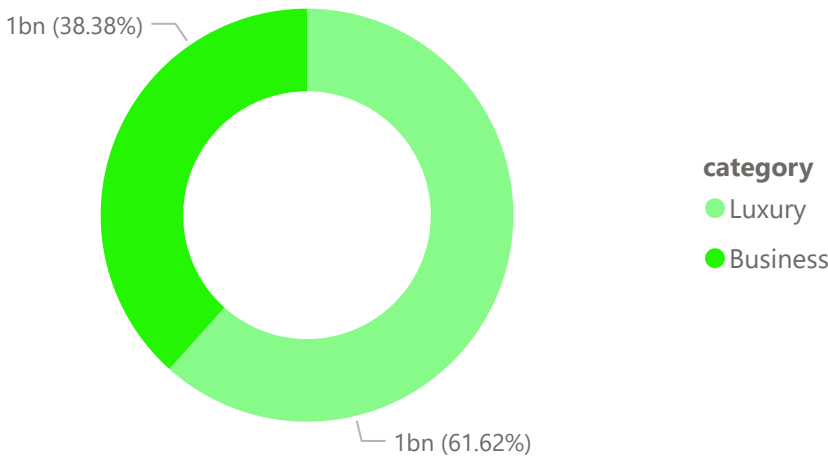
7.34K

DSRN

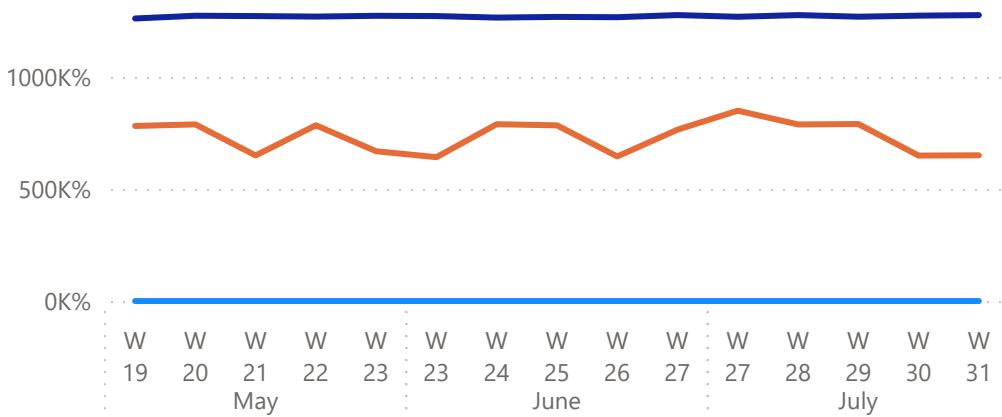
2.53K

day type	RevPAR	Occupancy %	ADR	Realisation %
Weekend	7,971.63	62.64%	12,725.49	70.59%
Weekday	7,082.53	55.85%	12,682.41	69.94%
Total	7,336.56	57.79%	12,695.75	70.14%

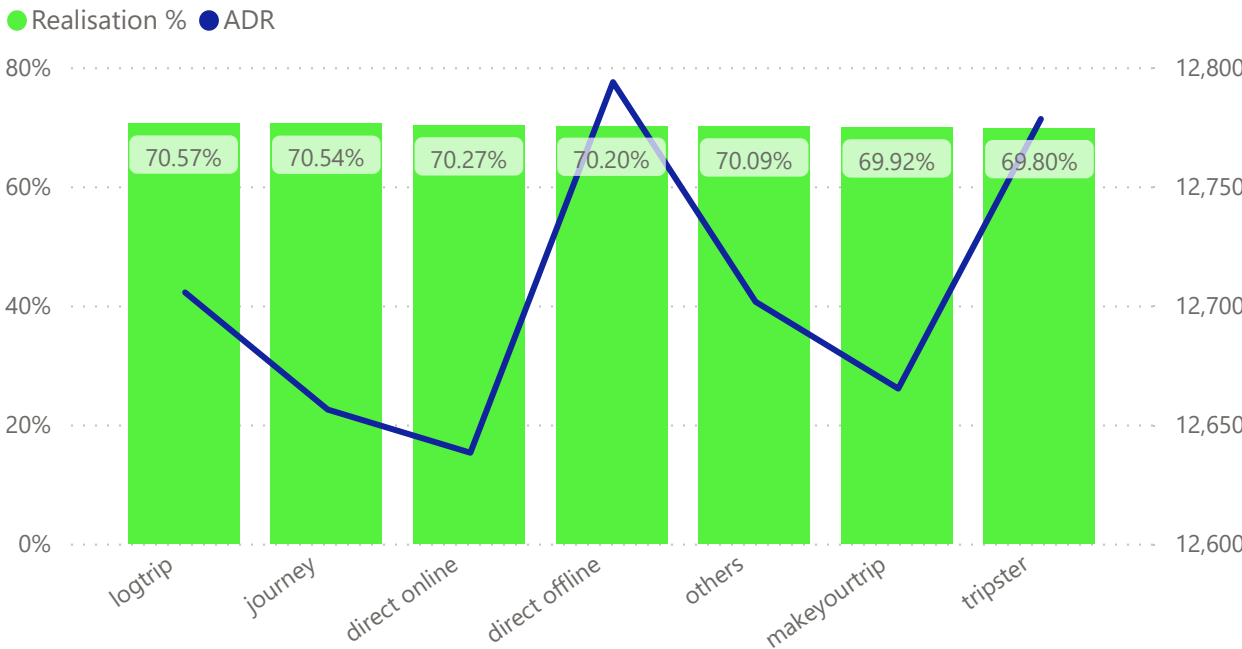
% Revenue by category



Trends of Matrix



Realisation % and ADR by booking\_platform



property_id	property_name	city	Revenue	RevPAR	Occupancy %	DBRN	DSRN	DURN	Realisation %	Cancellation %	Average Rating	ADR	Occupancy %
19560	Atliq City	Bangalore	81M	8,965	65.53%	65	99	45	69.00%	26.46%	4.28	13,680	65.53%
18563	Atliq Palace	Hyderabad	44M	5,014	52.89%	51	97	36	69.57%	26.00%	3.07	9,480	52.89%
17558	Atliq Grands	Mumbai	74M	7,953	53.60%	55	102	38	69.91%	25.67%	3.05	14,839	53.60%
16561	Atliq Blu	Delhi	57M	8,612	65.66%	48	73	33	69.85%	25.56%	4.28	13,115	65.66%
17562	Atliq Bay	Mumbai	51M	6,803	44.86%	37	83	26	69.60%	25.44%	2.37	15,167	44.86%
19563	Atliq Palace	Bangalore	68M	6,768	53.42%	59	110	41	69.50%	25.36%	3.02	12,670	53.42%
16562	Atliq Bay	Delhi	56M	6,254	53.40%	52	98	36	69.34%	25.24%	3.07	11,712	53.40%
16563	Atliq Palace	Delhi	88M	8,269	66.25%	78	117	54	70.02%	25.19%	4.27	12,480	66.25%
17560	Atliq City	Mumbai	87M	7,763	53.07%	65	123	45	69.51%	25.12%	3.04	14,629	53.07%
16558	Atliq Grands	Delhi	36M	7,525	65.81%	34	52	24	70.01%	25.08%	4.25	11,436	65.81%
18558	Atliq Grands	Hyderabad	46M	5,514	53.38%	49	91	34	69.73%	25.07%	3.06	10,331	53.38%
17564	Atliq Seasons	Mumbai	65M	7,397	44.57%	43	97	31	70.59%	24.81%	2.30	16,597	44.57%
18562	Atliq Bay	Hyderabad	68M	6,216	65.81%	80	121	56	70.20%	24.68%	4.31	9,446	65.81%
19561	Atliq Blu	Bangalore	72M	6,774	53.25%	62	117	43	69.80%	24.64%	3.08	12,722	53.25%
16559	Atliq Exotica	Mumbai	117M	10,629	65.85%	80	121	56	70.39%	24.63%	4.32	16,141	65.85%
19559	Atliq Exotica	Bangalore	59M	6,851	53.73%	51	95	36	70.76%	24.54%	3.04	12,751	53.73%
19558	Atliq Grands	Bangalore	54M	5,527	44.33%	47	107	33	70.06%	24.49%	2.37	12,468	44.33%
Total			1688M	7,337	57.79%	1,461	2,528	1,025	70.14%	24.84%	3.62	12,696	57.79%