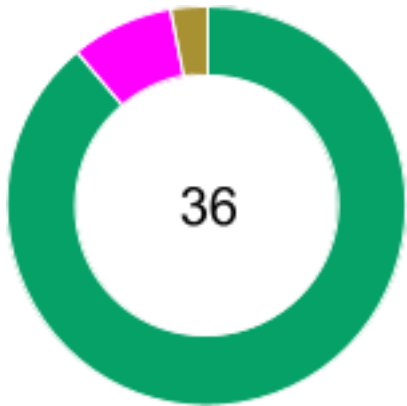


Specific_Debit_Regression_Report

11 Jun 2023, 15:01:43

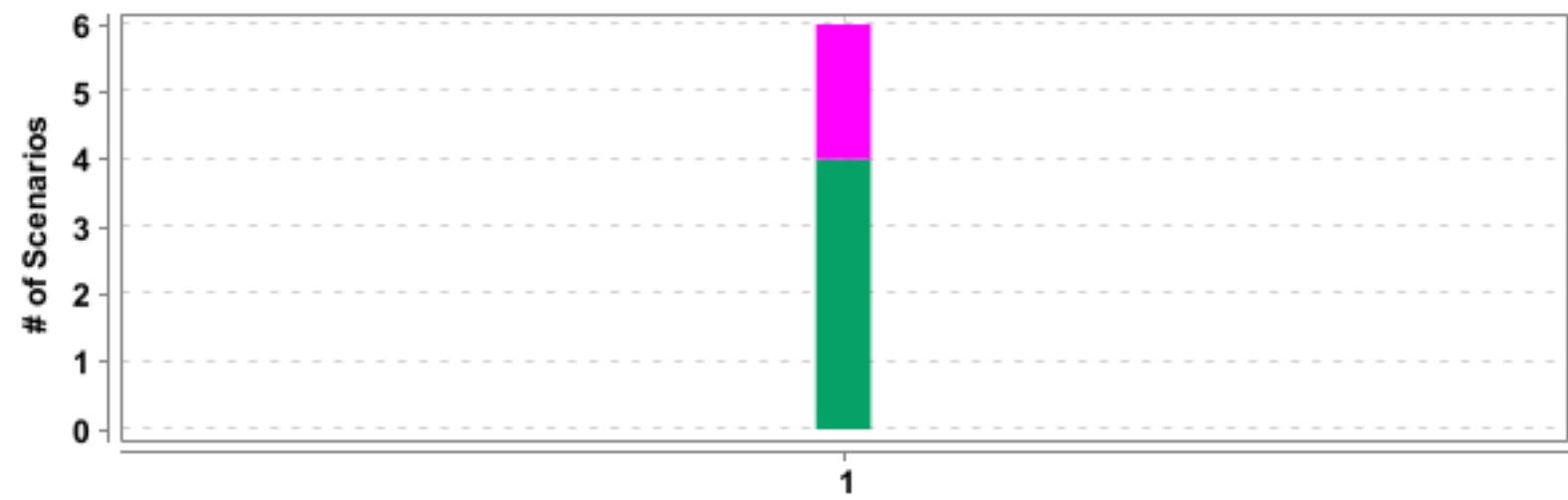
Start : Jun 11, 2:57:01.990 pm	End : Jun 11, 3:01:39.999 pm	Duration : 4 m 38.009 s
Features	Scenarios	Steps
PASSED - 0 FAILED - 1 SKIPPED - 0	PASSED - 4 FAILED - 2 SKIPPED - 0	PASSED - 32 FAILED - 3 SKIPPED - 1



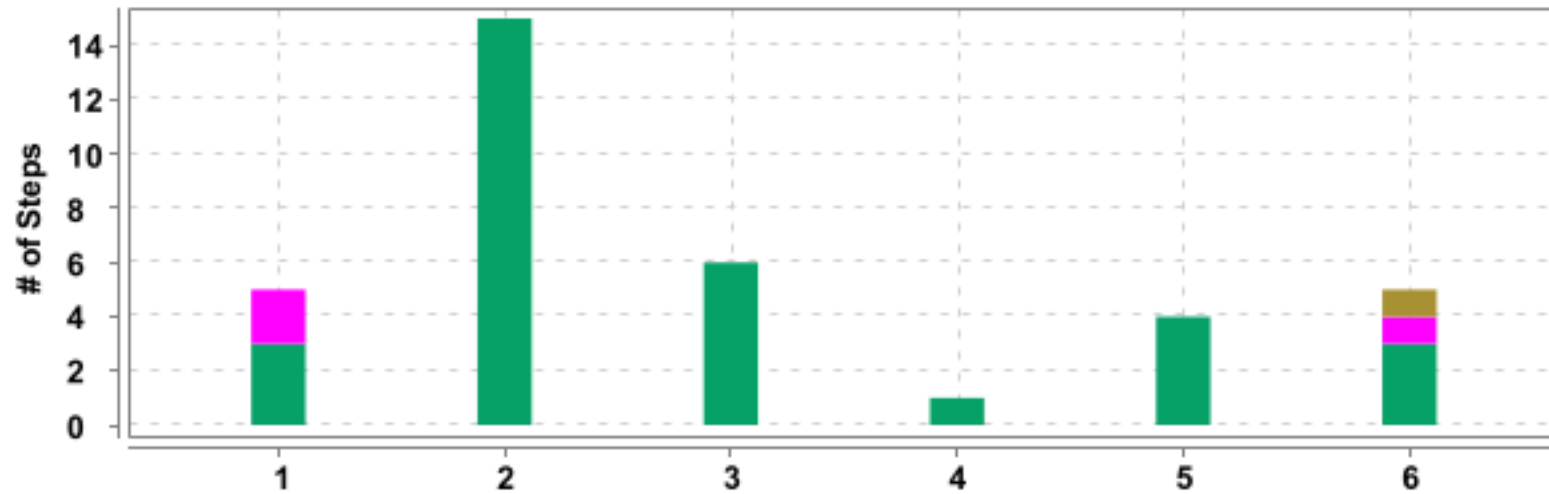
Feature		Scenario				Step			
Name	Duration	T	P	F	S	T	P	F	S
<u>Specific Debit</u>	4 m 38.009 s	6	4	2	0	36	32	3	1

#	Feature Name	Scenario Name
1	<u>Specific Debit</u>	<u>Successful login</u>
2		<u>Delete Specific Debit</u>

TAG	Scenario				Feature			
Name	T	P	F	S	T	P	F	S
@SuccessfulScenario	2	1	1	0	1	0	1	0
@Done	6	4	2	0	1	0	1	0


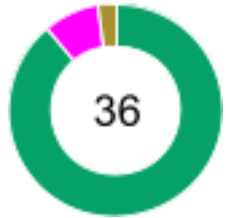


#	Feature Name	T	P	F	S	Duration
1	<u>Specific Debit</u>	6	4	2	0	4 m 38.009 s




#	Feature Name	Scenario Name	T	P	F	S	Duration
1	<u>Specific Debit</u>	<u>Successful login</u>	5	3	2	0	36.245 s
2		<u>Add Specific Debit</u>	15	15	0	0	3 m 11.111 s
3		<u>Add Specific Debit without filling in fields</u>	6	6	0	0	28.106 s
4		<u>Action Date</u>	1	1	0	0	3.726 s
5		<u>Check Submitted</u>	4	4	0	0	0.920 s
6		<u>Delete Specific Debit</u>	5	3	1	1	17.219 s

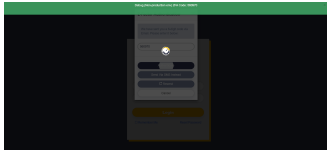
Specific Debit

FAILED	DURATION - 4 m 38.009 s	Scenarios		Steps	
/ 2:57:01.990 pm // 3:01:39.999 pm /		Total - 6 Pass - 4 Fail - 2 Skip - 0		Total - 36 Pass - 32 Fail - 3 Skip - 1	

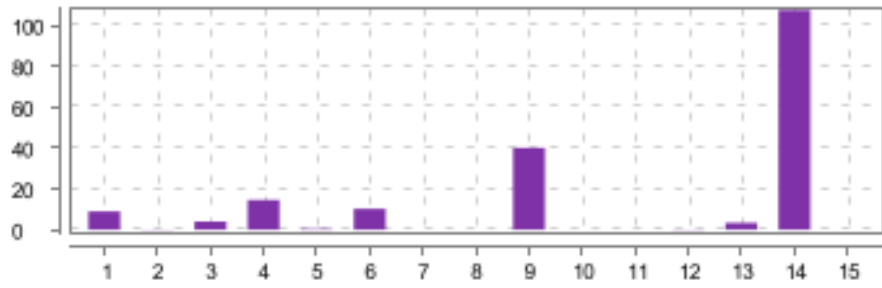
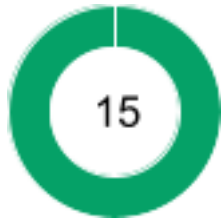
Successful login

FAILED		DURATION - 36.245 s		<div>Steps</div> <div>Total - 5</div> <div>Pass - 3</div> <div>Fail - 2</div> <div>Skip - 0</div> <div></div>
/ 2:57:01.997 pm // 2:57:38.242 pm /				
Specific Debit				
@SuccessfulScenario @Done				

1	2	3	4	5
3.269	15.681	0.521	6.032	5.279

#	Step / Hook Details	Status	Duration
	BEFORE - com.mobilife.automation.glue.StepDefinition.setUp(io.cucumber.java.Scenario)	PASSED	0.002 s
	Successful login		
1	Given I am on the login page	PASSED	3.269 s
2	When I enter my valid username and password	PASSED	15.681 s
3	And click the "Login" button	FAILED	0.521 s
	image		
	Hasn't Authenticated		
			
4	Then I should be redirected to the homepage	FAILED	6.032 s
	Not on the homepage		
5	And see a welcome message with my "Welcome"	PASSED	5.279 s

Add Specific Debit

<div>PASSED</div>	<div>DURATION - 3 m 11.111 s</div>	<div></div>	<div>Steps</div> <div>Total - 15</div> <div>Pass - 15</div> <div>Fail - 0</div> <div>Skip - 0</div>	<div></div>
/ 2:57:38.441 pm // 3:00:49.552 pm /				
Specific Debit				
@SuccessfulScenario @Done				

#	Step / Hook Details	Status	Duration
	BEFORE - com.mobilife.automation.glue.StepDefinition.setUp(io.cucumber.java.Scenario)	PASSED	0.001 s
	Add Specific Debit		
1	Given I am on Specific Debit Tab	PASSED	8.981 s
2	When I Add a Specific Debit	PASSED	0.142 s
3	Then Specific Debit Details window appears	PASSED	4.074 s
4	Then Find the policy	PASSED	14.545 s
5	Then the policy is "Selected"	PASSED	0.472 s
6	Then Policy number filed is populated	PASSED	10.240 s
7	And Policy number is uneditable	PASSED	0.034 s
8	And Collection Method Should be "SSVS"	PASSED	0.052 s
9	And Premium Month date picker translates to MM/YY	PASSED	40.022 s
10	And The Amount is automatically populated	PASSED	0.052 s
11	And Matches the current Nett Premium	PASSED	0.031 s
12	And Nett Premium cannot be negative	PASSED	0.210 s
13	Then Enter Action Date	PASSED	3.457 s
14	Then Click Save	PASSED	1 m 47.456 s
	if there's an error we can change action date		
	Can Save the Specific Debit		
	Can Save the Specific Debit		
15	And If it's after "14:30" Mobility will show an error text	PASSED	0.036 s
	AFTER - com.mobilife.automation.glue.StepDefinition.cleanUpScenario()	PASSED	0.448 s
	Close		

Add Specific Debit without filling in fields

PASSED	DURATION - 28.106 s		Steps Total - 6 Pass - 6 Fail - 0 Skip - 0	
/ 3:00:49.661 pm // 3:01:17.767 pm /				
Specific Debit				
@Done				

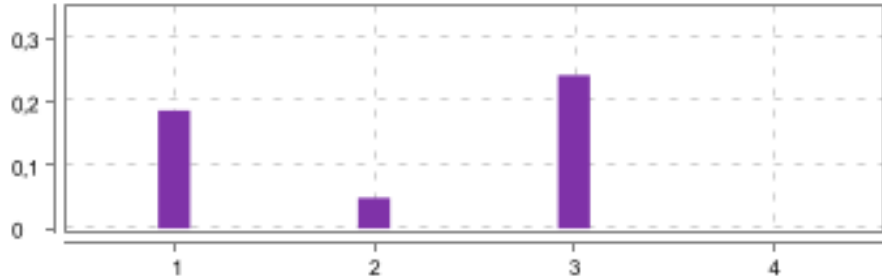

#	Step / Hook Details	Status	Duration
	BEFORE - com.mobilife.automation.glue.StepDefinition.setUp(io.cucumber.java.Scenario)	PASSED	0.003 s
	Add Specific Debit without filling in fields		
1	When I Add a Specific Debit	PASSED	0.123 s
2	Then Specific Debit Details window appears	PASSED	4.074 s
3	And Find the policy	PASSED	14.404 s
4	Then the policy is "Selected"	PASSED	0.280 s
5	And Click Save	PASSED	0.241 s
6	Then Error message will show below the empty textboxes	PASSED	8.333 s

Action Date

PASSED	DURATION - 3.726 s		Steps Total - 1 Pass - 1 Fail - 0 Skip - 0	
/ 3:01:17.795 pm // 3:01:21.521 pm /				
Specific Debit				
@Done				

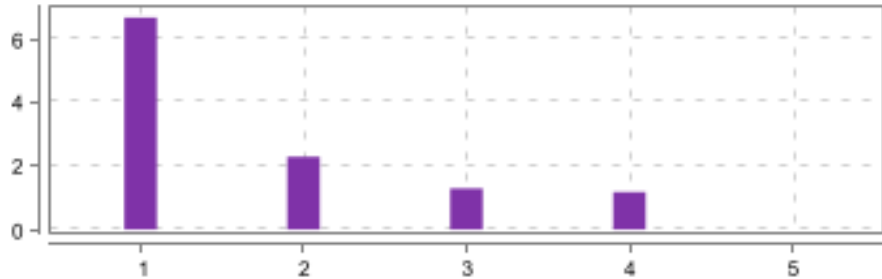
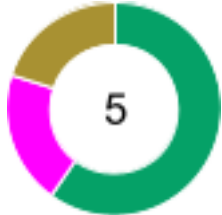
#	Step / Hook Details	Status	Duration
	BEFORE - com.mobilife.automation.glue.StepDefinition.setUp(io.cucumber.java.Scenario)	PASSED	0.009 s
	Action Date		
1	Then Enter Action Date	PASSED	3.320 s

Check Submitted

<div>PASSED</div>	<div>DURATION - 0.920 s</div>	<div></div>	<div><div>Steps</div><div>Total - 4</div><div>Pass - 4</div><div>Fail - 0</div><div>Skip - 0</div></div>	<div></div>
<div>/ 3:01:21.786 pm // 3:01:22.706 pm /</div>				
<div>Specific Debit</div>				
<div>@Done</div>				

#	Step / Hook Details	Status	Duration
	BEFORE - com.mobilife.automation.glue.StepDefinition.setUp(io.cucumber.java.Scenario)	PASSED	0.002 s
	Check Submitted		
1	When Submitted checkbox empty(no tick) before the linked collection item is Submitted	PASSED	0.186 s
2	And Cannot tick Submitted checkbox	PASSED	0.048 s
3	And Can add notes	PASSED	0.241 s
4	Then Submitted checkbox ticked after the linked collection item is submitted	PASSED	0.000 s

Delete Specific Debit

FAILED		DURATION - 17.219 s			<div>Steps</div> <div>Total - 5</div> <div>Pass - 3</div> <div>Fail - 1</div> <div>Skip - 1</div>	
/ 3:01:22.780 pm // 3:01:39.999 pm /						
Specific Debit						
@Done						

#	Step / Hook Details	Status	Duration
	BEFORE - com.mobilife.automation.glue.StepDefinition.setUp(io.cucumber.java.Scenario)	PASSED	5.093 s
	Delete Specific Debit		
1	When Allow Edit Specific Debit before Submission	PASSED	6.674 s
2	And delete a saved specific debit before it has been submitted	PASSED	2.290 s
3	Then deleting a Specific Debit the 'Deleted' column in the database table gets populated	PASSED	1.291 s
4	And Deny Edit Specific Debit after Submission	FAILED	1.177 s
	org.openqa.selenium.StaleElementReferenceException: stale element reference: stale element not found (Session info: chrome=114.0.5735.110) For documentation on this error, please visit: https://selenium.dev/exceptions/#stale_element_reference Build info:		

#	Step / Hook Details	Status	Duration
	<p>version: '4.9.1', revision: 'eb2032df7f' System info: os.name: 'Windows 11', os.arch: 'amd64', os.version: '10.0', java.version: '20.0.1' Driver info: org.openqa.selenium.chrome.ChromeDriver Command: [2e39140cee3403e93c5c344f8ed751be, findChildElements {id=DD5C7E9464696FB35B45C71EA1BBD3D2_element_395, using=tag name, value=tr}] Capabilities {acceptInsecureCerts: false, browserName: chrome, browserVersion: 114.0.5735.110, chrome: {chromedriverVersion: 114.0.5735.90 (386bc09e8f4f..., userDataDir: C:\Users\lymxab\AppData\Loca...}, goog:chromeOptions: {debuggerAddress: localhost:57354}, networkConnectionEnabled: false, pageLoadStrategy: normal, platformName: windows, proxy: Proxy(), se:cdp: ws://localhost:57354/devtoo..., se:cdpVersion: 114.0.5735.110, setWindowRect: true, strictFileInteractability: false, timeouts: {implicit: 0, pageLoad: 300000, script: 30000}, unhandledPromptBehavior: dismiss and notify, webauthn:extension:credBlob: true, webauthn:extension:largeBlob: true, webauthn:extension:minPinLength: true, webauthn:extension:prf: true, webauthn:virtualAuthenticators: true} Session ID: 2e39140cee3403e93c5c344f8ed751be</p> <p>at java.base/jdk.internal.reflect.DirectConstructorHandleAccessor.newInstance(DirectConstructorHandleAccessor.java:67) at java.base/java.lang.reflect.Constructor.newInstanceWithCaller(Constructor.java:500) at java.base/java.lang.reflect.Constructor.newInstance(Constructor.java:484) at org.openqa.selenium.remote.codec.w3c.W3CHttpResponseCodec.createException(W3CHttpResponseCodec.java:200) at org.openqa.selenium.remote.codec.w3c.W3CHttpResponseCodec.decode(W3CHttpResponseCodec.java:133) at org.openqa.selenium.remote.codec.w3c.W3CHttpResponseCodec.decode(W3CHttpResponseCodec.java:53) at org.openqa.selenium.remote.HttpCommandExecutor.execute(HttpCommandExecutor.java:193) at org.openqa.selenium.remote.service.DriverCommandExecutor.invokeExecute(DriverCommandExecutor.java:183) at org.openqa.selenium.remote.service.DriverCommandExecutor.execute(DriverCommandExecutor.java:158) at org.openqa.selenium.remote.RemoteWebDriver.execute(RemoteWebDriver.java:543) at org.openqa.selenium.remote.ElementLocation\$ElementFinder\$2.findElements(ElementLocation.java:179) at org.openqa.selenium.remote.ElementLocation.findElements(ElementLocation.java:102) at org.openqa.selenium.remote.RemoteWebDriver.findElements(RemoteWebDriver.java:367) at org.openqa.selenium.remote.RemoteWebElement.findElements(RemoteWebElement.java:219) at java.base/jdk.internal.reflect.DirectMethodHandleAccessor.invoke(DirectMethodHandleAccessor.java:104) at java.base/java.lang.reflect.Method.invoke(Method.java:578) at org.openqa.selenium.support.pagefactory.internal.LocatingElementHandler.invoke(LocatingElementHandler.java:52) at jdk.proxy2/jdk.proxy2.\$Proxy44.findElements(Unknown Source) at com.mobilife.pages.SpecificDebit.SpecificDebitPage.getRows(SpecificDebitPage.java:84) at com.mobilife.pages.SpecificDebit.SpecificDebitPage.selectSubmittedPolicy(SpecificDebitPage.java:168) at com.mobilife.automation.glue.StepDefinition.denyEditSpecificDebitAfterSubmission(StepDefinition.java:640) at ?.Deny Edit Specific Debit after Submission(file:///C:/Users/lymxab/Documents/Software%20Engineering/MobiLife%20Regrassion/src/main/resources/features/SpecificDebit.feature:66) * Not displayable characters are replaced by '?'. </p>		
5	Then Cannot delete a specific debit after it has been submitted	SKIPPED	0.003 s