

1st KPI's

TOTAL WINNERS
539

2nd KPI's

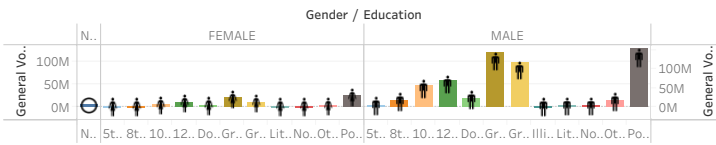
TOTAL CRIMINAL CASES
2,018

3rd KPI's

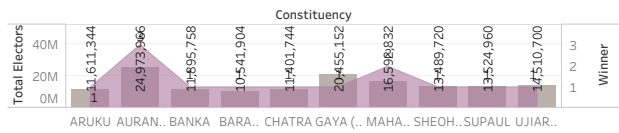
TOTAL VOTES
594,240,703

to..
10
Wi..
25


Sheet 1



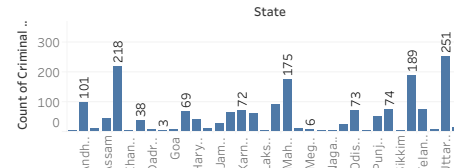
Sheet 2



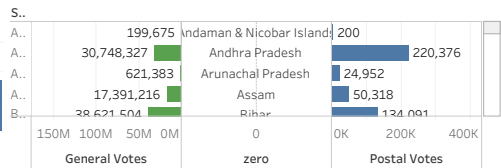
State wise Winner



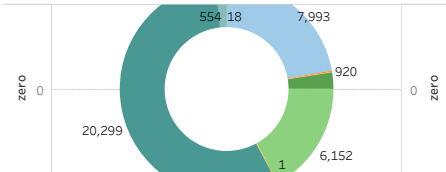
State wise Criminal Cases



State wise General Votes and Postal Votes.



Sheet 3



Winners by Education and Category.

Category	Education										Not Available	Others	Post Graduate
	Null	5th Pass	8th Pass	10th Pass	12th Pass	Doctora..	Gradua..	e Profe..	Illiterate	Literate			
GENERAL	0	2	8	35	49	17	103	73	1	1	0	14	96
SC	1	3	8	10	6	18	12	0	1	0	1	25	
ST	1	1	2	10	0	11	14	0	0	0	2	14	