

HR ANALYTICS DASHBOARD

Associates Degree

Bachelor's Degree

Doctoral Degree

High School

Master's Degree

Overall Employees

282

Attrition

44

Attrition Rate

15.60%

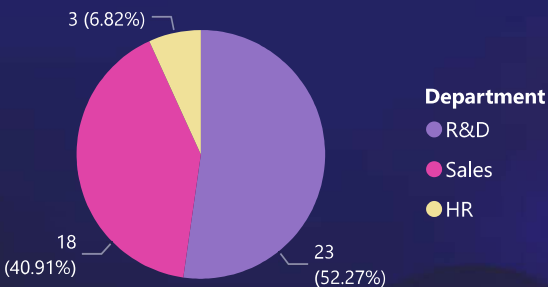
Active Employees

238

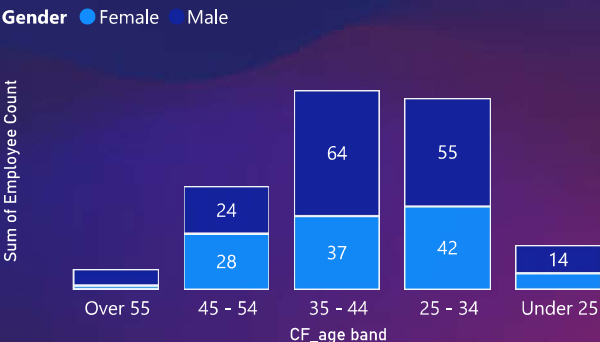
Avg. Age of Employees

37

Department Wise Attrition



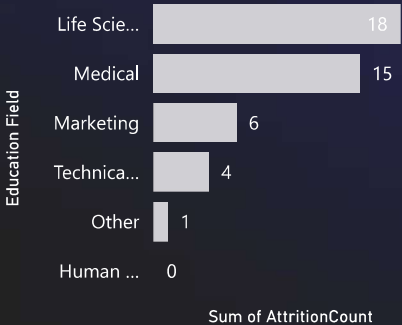
No of Employee by Age Group



Job Satisfaction Rating

Job Role	1	2	3	4	Total
Healthcare Representative	7	3	5	6	21
Human Resources	2	5	1	4	12
Laboratory Technician	11	12	15	19	57
Manager	2	1	5	11	19
Manufacturing Director	6	6	11	10	33
Research Director	3	3	3	4	13
Research Scientist	10	6	18	12	46
Sales Executive	10	14	18	24	66
Sales Representative	1	4	7	3	15
Total	52	54	83	93	282

Education Field Wise Attrition



Attrition Rate by Gender for Different Age Groups

