

BlinkIt

Filter's

Outlet Location...

All

Item Type

All

Outlet Location...

All

avg of rating  
3.92

Avg Sales  
1.20M

Total Sales  
1.20M

no of Items  
9K

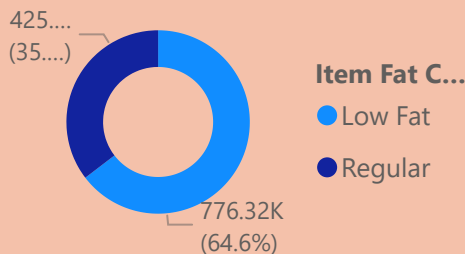
Avg Sales

avg of rating

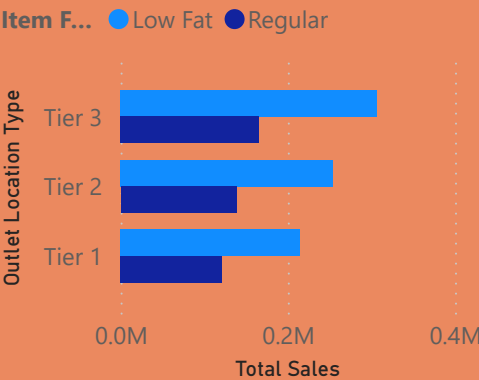
no of Items

Total Sales

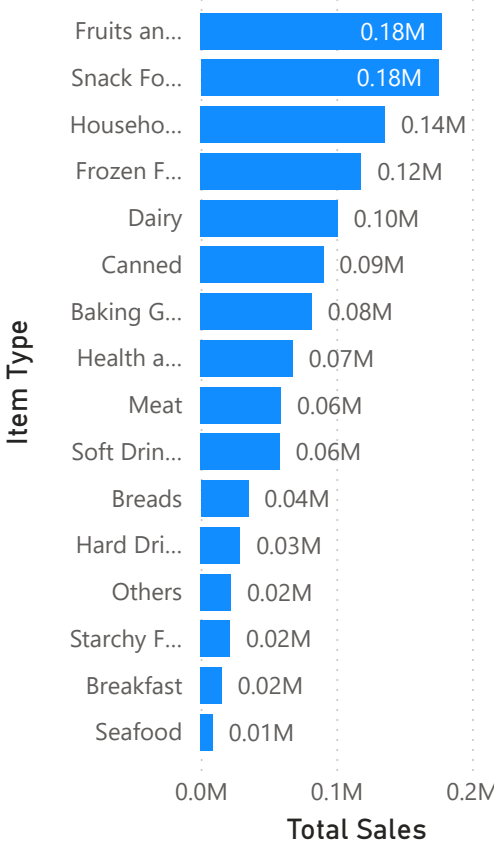
Total Sales by Item Fat Content



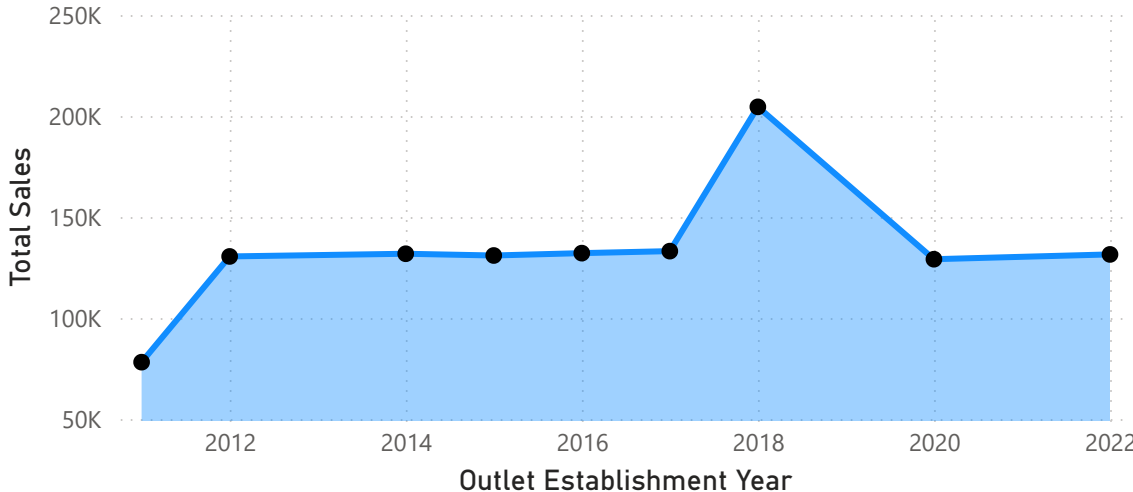
Total Sales by Outlet Location Type and Item Fat Content



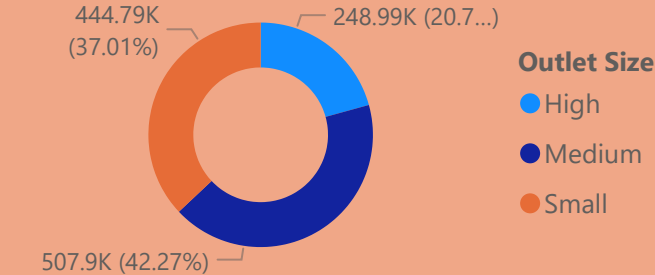
Total Sales by Item Type



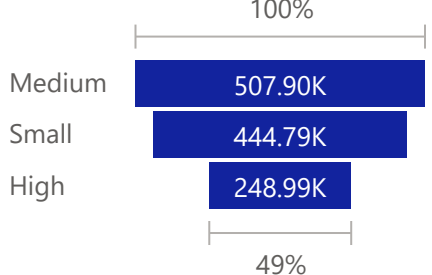
Total Sales by Outlet Establishment Year



Total Sales by Outlet Size



Total Sales by Outlet Size



Outlet Type	Total Sales	no of Items	avg of rating	Sum of Item Visibility	Avg Sales
Grocery Store	1,51,939.15	1083	3.93	113.57	1,51,939.15
Supermarket Type1	7,87,549.89	5577	3.92	338.65	7,87,549.89
Supermarket Type2	1,31,477.78	928	3.93	56.62	1,31,477.78
Supermarket Type3	1,30,714.67	935	3.91	54.80	1,30,714.67