

PROFITS STORY

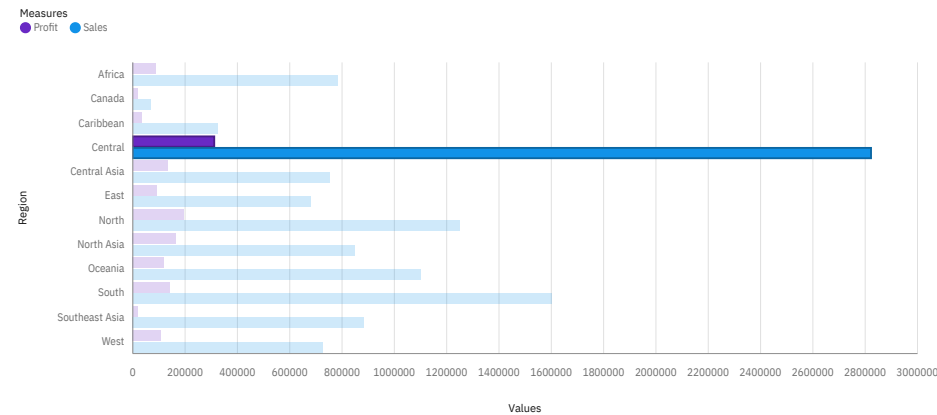
Global Super Store

BAR CHART

- The overall number of results for Profit is over 51 thousand.
- Over all regions, the average of Sales is 255.9.
- The total number of results for Sales, across all regions, is over 46 thousand.

Sales and Profit by Region

1



Filter(s) applied to the visualization(s) on the previous page:

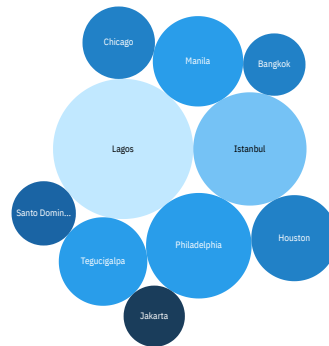
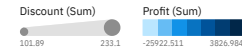
Widget 1

Region Includes: Central

BUBBLE CHART

- Over all cities, the sum of Discount is almost 1500.
- City Jakarta has the highest Total Profit but is ranked #10 in Total Discount.
- Discount ranges from 101.9, in Jakarta, to 233.1, in Lagos.

City colored by Profit sized by Discount



1

Filter(s) applied to the visualization(s) on the previous page:

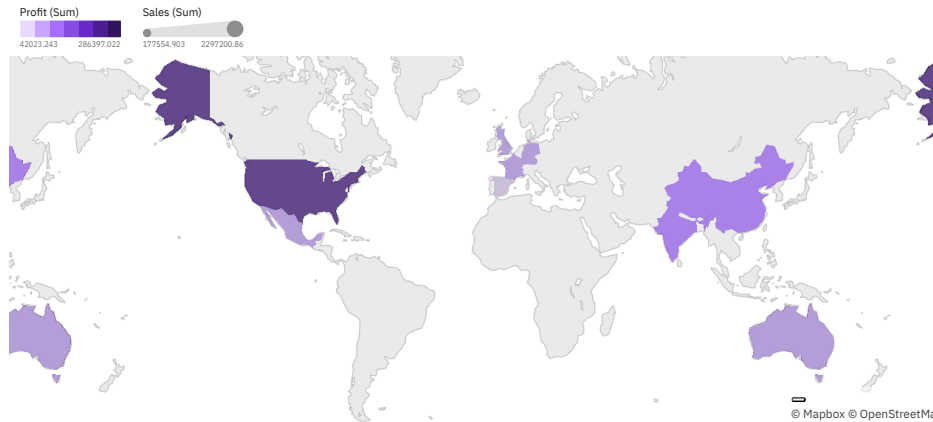
Widget 1

City Top 10 by Discount

MAPS

- Over all countries, the sum of Profit is almost 1.2 million.
- Profit ranges from over 42 thousand, in El Salvador, to over 286 thousand, in United States.

Profit and Sales for Country regions

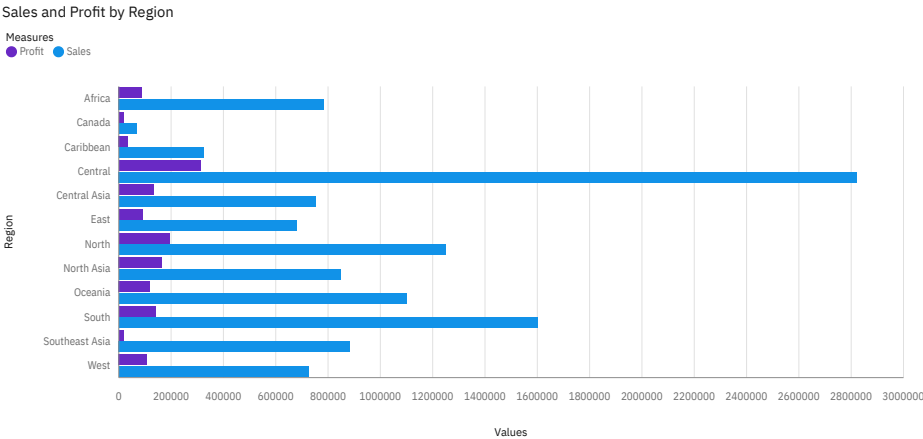


Filter(s) applied to the visualization(s) on the previous page:

Widget 1
Country Top 10 by Profit

COLUMN CHART

- City New York City has the highest values of both Profit and Quantity.
- Over all cities, the average of Sales is 268.6.
- The total number of results for Sales, across all cities, is nearly 4500.
-



Filter(s) applied to the visualization(s) on the previous page:

Widget 1

City Top 10 by Profit

SUMMARY VALUE

- The overall number of results for Discount is over 51 thousand.

Discount

7329.728

Discount

