



Overview



Demographics



Financials



Industry Rank



Date

Magh\_2080



Population

146M

Gender Distribution



Population Density

30.29K

Sex Ratio

95.43

Population Per Branch

Population

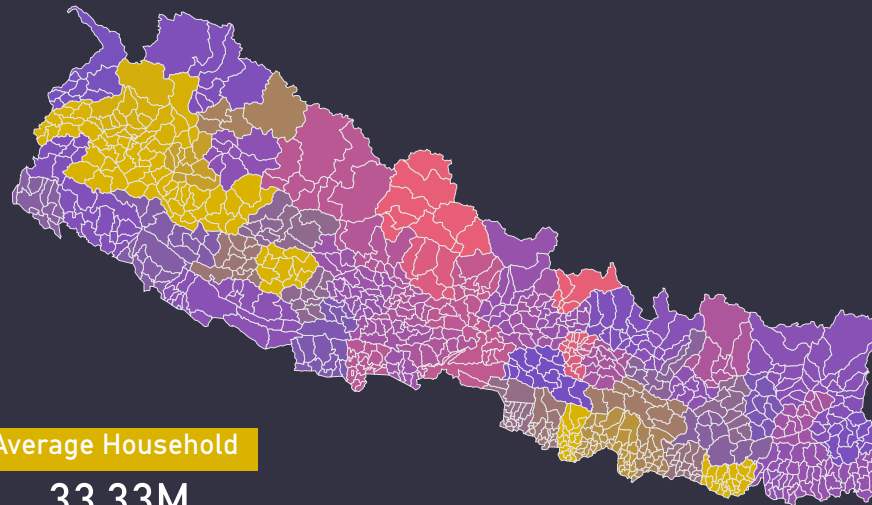
Untapped Population

Population Per Branch

Min



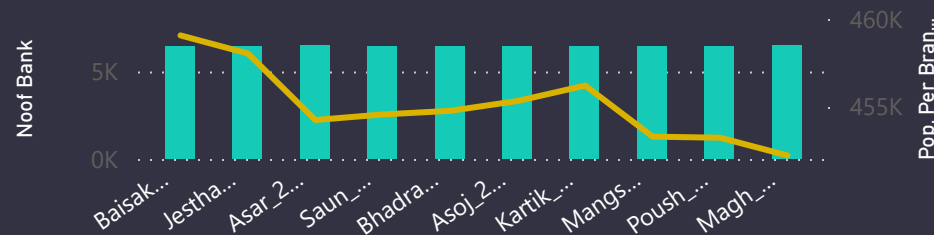
Max



Average Household

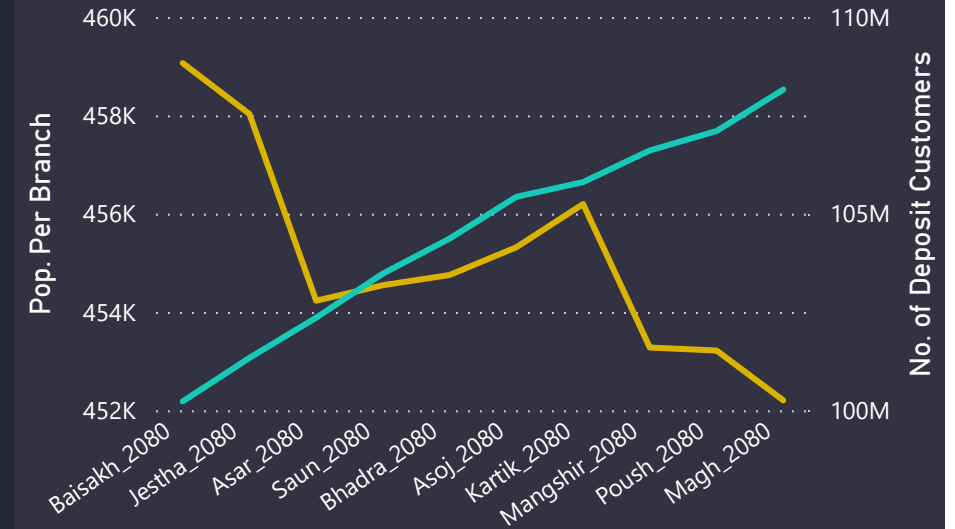
33.33M

Noof Bank Pop. Per Branch



## DEMOGRAPHICS

Pop. Per Branch No. of Deposit Customers



No of Financial Institution

Class A

20

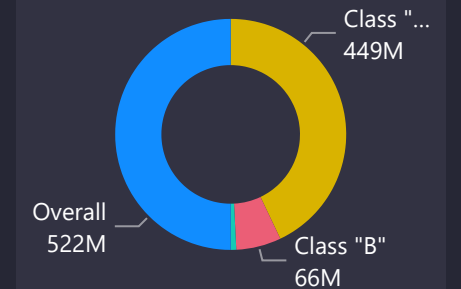
Class B

17

Class C

17

No. of Deposit Customer





Overview



Demographics



Financials



Industry Rank



Date

Magh\_2080



## FINANCIALS

BFI Name

All

### Total Deposit and Total Loan (In Mn)

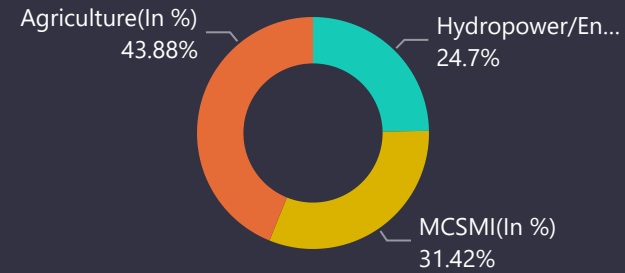
Total Deposit

5429688


Total Loan

4495841

### Prescribed Sector Loan



### Net Profit



Logo	BFI Name	Deposit(Mn)	Loan (Mn)
	GLOBAL	468956	385930
	NABIL	433793	375013
	NIMB	392247	330584
	NIC	381397	302656
	RBB	338445	256705
	KUMARI	333609	294152
	LAXMI	314765	256243
	HBL	301145	249952
Total		5200098	4303708

BFI Name	Net NPL	NPL(In %)
NSBI	0.14	2.29
EBL	0.21	0.77
NIC	0.45	1.19
KUMARI	0.67	4.97
SCBNL	0.69	1.60
SANIMA	0.75	1.72
NMB	0.92	2.86
HBL	0.97	4.95
PRIME	0.98	4.07

Logo	BFI Name	Net Profit(Mn)
	NABIL	3,986.52
	RBB	2,683.03
	Global	2,682.95
	Prime	2,546.93
	NIMB	2,380.09
	NIC	2,143.04
	EBL	1,989.92
	SCBNL	1,941.79
	HBL	1,827.42
Total		33,919.13



Overview



Demographics



Financials



Industry Rank



Date

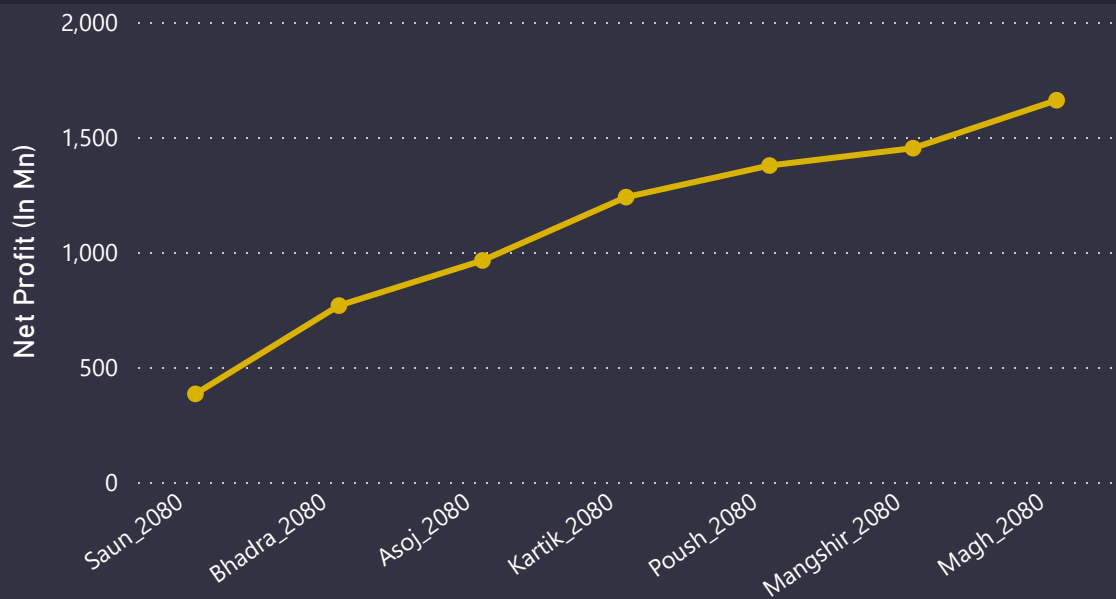
Magh\_2080

# FINANCIALS

BFI Name

NMB

## Net Profit



## Assets & Liabilities(In Mn)

26,553.28 Capital Fund	231,709.23 Deposits	26,156.02 Borrowings	310,185 Total Liabilities
22.01 Bills Payable	25,744.23 Other Liabilities		
18,234.84 Liquid Funds	46,545.32 Investment Se...	15,230.30 ShareOtherInvest	311,052.79 Total Asset
201,584.10 LoanAdvances	3,255.31 FixedAsset	26,202.93 OtherAssets	

Net Profit (In Mn)

17,542

Total Deposit(In Mn)

234594

Total Loan (In Mn)

202522

CAR (In %)

9.25

CD Ratio (In %)

76.02

SLR (In %)

28.69

## Prescribed Loan

Agriculture(In %) MCSMI(In %) Hydropowe...



0.92

Net NPL

2.86

NPL(In %)

Income

Expenses

## Total Expenses (In Mn)

