

# C-SECTION ANALYSIS

THE TOTAL NUMBER F THE  
AREAS CONSIDERED FOR  
THE REPORT WAS

161

THE TOTAL NUMBER OF  
DATA SIOURCE USED FOR  
THE REPORT WAS

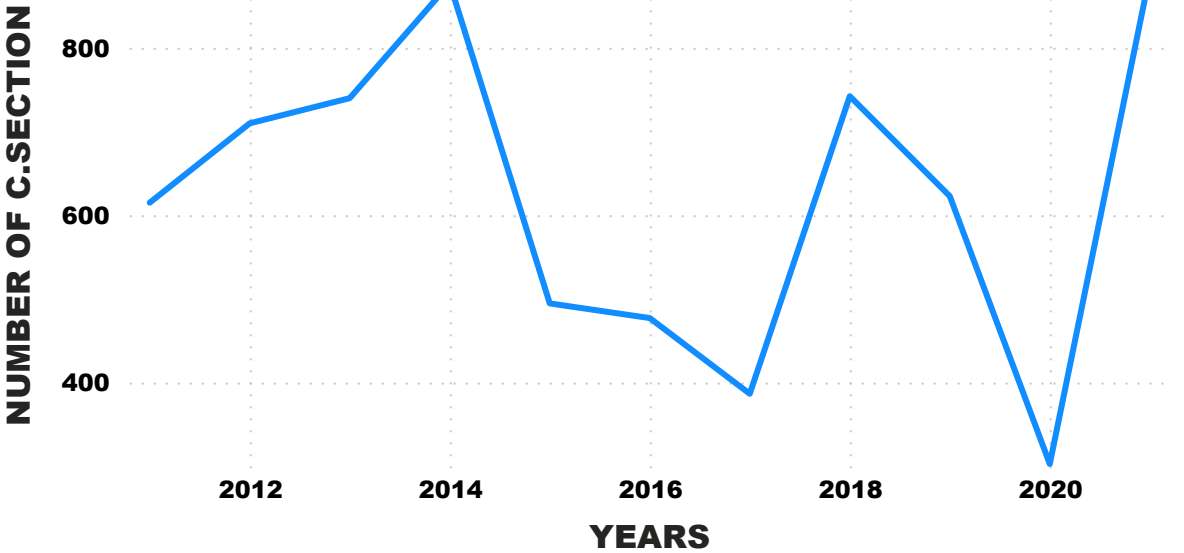
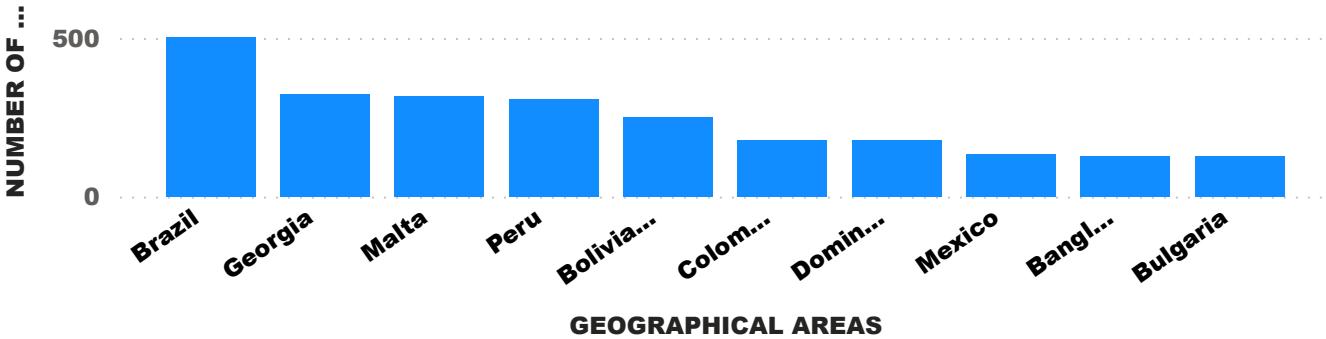
75

TOAL NUMBER OF THE  
LINK USED FOR THE  
REPORT WAS

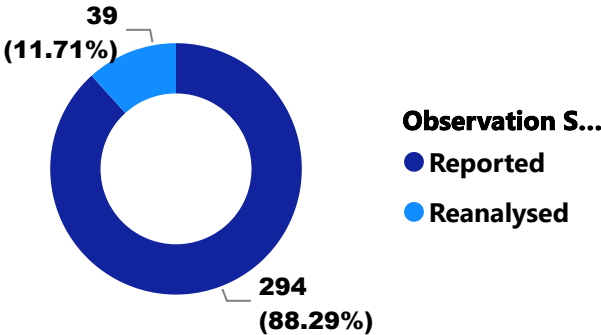
3

APPROXIMATELY 887 C-SECTION WAS CARRIED UOT IN THE YEAR 2021.  
WHILE 303 C-SECTION WAS CONDUCTED IN THE YEAR 2020 WHICH  
WAS THE LOWEST CONDECTUED FOR THE PERIOD OF 2011 TO 2021.

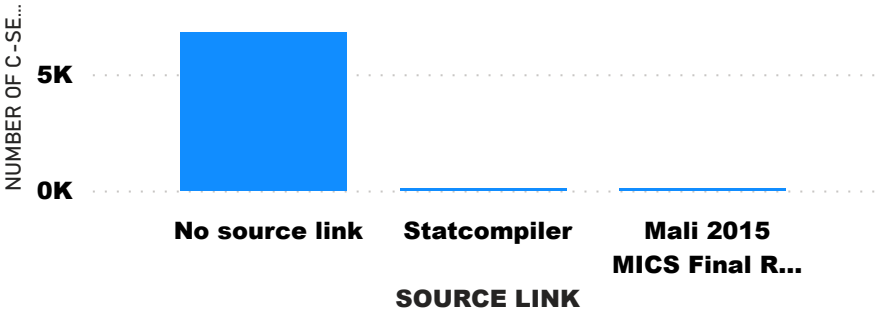
BRAZIL AS A COUNTRY WAS THE AREA WITH THE HIGHEST NUMBER OF  
C- SETION CONDUCTED BETWEEN THE PERIOD OF 2011 TO 2021



88% OF THE C-SECTION DATA  
COLLECTED WAS REANALYSED



THE MAJOR LINK FOR THE DATA COLLECTED  
WAS STATCOMPLIER. ALTHOUGH THERE WAS NO  
LINK RECORD FOR MOST OF THE DATA USED



MULTIPLE INDICATOR CLUSTER SURVEY WAS THE  
MAJOR SOURCE OF DATA USED IN THE REPORT.

