
Course information

Julia Beatty, Elizabeth Bambury, and Sarah McLaughlin

Assignment: Final Project

Regional Recipes

Version <1.0>

Title of project	Version <1.0>
	Date : 11/03/17 – 12/8/17

Table Of Contents

Time Log	3
Introduction	6
Purpose.....	6
Definitions, acronyms, and abbreviations.....	6
Overall Description.....	6
Story Board	7
Specific requirements.....	7

Title of project	Version <1.0>
	Date : 11/03/17 – 12/8/17

Time Log			
Estimated time to complete assignment =>			50 Hours
Date	Time Spent (in hours)	Description	Author
11/03	1	Researching recipes and gathering photos	Julia Beatty
11/8	1	Created story board, logo, thought of ideas for form and how we want our overall layout to be.	Sarah McLaughlin, Julia Beatty, Elizabeth Bambury
11/09	1	Researching recipes and gathering photos	Elizabeth Bambury
11/09	1	Researching recipes and gathering photos	Sarah McLaughlin
11/10	1	Gathered more photos, created files in our final project folder, figured out what to do for our next meeting.	Sarah McLaughlin, Julia Beatty, Elizabeth Bambury
11/14	1	Worked on own recipe page, played with css. Wrote codes and tested out how we wanted our recipe page to look like.	Julia Beatty
11/14	1	Worked on own recipe page, played with css and wrote codes. Tested out how we wanted our recipe page to look like.	Elizabeth Bambury
11/14	1	Worked on own recipe page, played with css and wrote codes. Tested out how we wanted our recipe page to look like.	Sarah McLaughlin
11/15	1	We worked on the header, footer, and top pages in NetBeans. We formatted our own recipe page and talked about how we want the overall layout to be.	Julia Beatty, Elizabeth Bambury, Sarah McLaughlin
11/15	1	We figured out what we want our header and footer to look like.	Sarah McLaughlin, Julia Beatty, Elizabeth Bambury
11/17	1	We worked on the recipe template and played with css to try to get the image float right.	Sarah McLaughlin, Julia Beatty, Elizabeth Bambury
11/20	1	Worked on top.php and footer css, with a few changes to html.	Sarah MacLaughlin
11/21	3.5	Wrote html code for recipe form, subscription form, and comment form.	Elizabeth Bambury
11/23	4	Worked on the navigation page, wrote codes, and	Julia Beatty

Title of project	Version <1.0>
	Date : 11/03/17 – 12/8/17

		added css. Made the links vertical and fixed position.	
11/24	4	Worked on countries.php file which now forms a link to all countries in the recipes CSV, and country-detail displays whichever country you click on from the country page.	Sarah MacLaughlin
11/29	1	Helped Elizabeth with security checks.	Sarah MacLaughlin
12/1	2	Created logo, finished off the header with logo. Came up with a few ideas, didn't like it and then changed it.	Sarah MacLaughlin
11/29	1	Worked on security checks for the form.	Elizabeth Bambury
12/3	2.5	Country-detail.php, added css. Made sure images were appearing, and resizing images.	Sarah MacLaughlin
11/29	1	Worked on the nav. Created links for all the recipes.	Julia Beatty
12/3	1.5	Edited form. Added css for form.php.	Elizabeth Bambury
12/1	1	Fixed code to link to css form, and brainstormed what to do for the css.	Elizabeth Bambury
12/1	1	Worked on nav, got rid of active page that popped up on the page.	Julia Beatty
12/3	2	Worked on nav. Played around with css. Made sure the footer showed up at the bottom of page. Found a new image for Japan.	Julia Beatty

Title of project	Version <1.0>
	Date : 11/03/17 – 12/8/17

12/4	2	Added recipes from France and India to recipe.csv	Elizabeth Bambury
12/4	3	Used css to clean up a few things. Recipe-detail loops through instructions with each instruction being a list element.	Sarah McLaughlin
12/4	2	Added css to the nav. Changed nav background and sidebar color.	Julia Beatty
12/6	2	Updated the look of forms directly into files and css. Fixed errors in form validation for three forms. Updated recipe.csv with cookie recipe and added yield and recipe sources to the columns.	Elizabeth Bambury
12/6	3	Changed some images because they were too blurry. Resized more images. Fixed loops in recipe-detail. Added margins for the recipe images and between the ingredient list and the instruction list.	Sarah McLaughlin
12/6	2	Added ingredients and instructions for China and Mexico to the recipe forms. Added sources and yielding. Added css and changed the codes in about.php. Worked on css.	Julia Beatty
12/7	2	Added paragraph to header. Edited the three forms. Added content to the Contact Us page. Added content to FAQ page.	Elizabeth Bambury
12/7	2	Updated about.php and added some css for the about page. Did css for faq page. Changed image of self.	Julia Beatty
12/8	2	Worked on css and contact page. Finalized forms, created files for forms to save. Added final project to sitemap.	Elizabeth Bambury
12/8	2	Worked on home page. Did css. Worked on adding sources for recipes and images. Worked on the headers so there are spaces between them. Other minor ascetic fixings. Added final project to sitemap.	Sarah McLaughlin
12/8	2	Worked on css. Other minor fixings. Added final project to sitemap.	Julia Beatty
	60.5 Hours	<=Total Time Spent	

Title of project	Version <1.0>
	Date : 11/03/17 – 12/8/17

Introduction

Purpose

The purpose of this document is to describe the requirement specification for the web site “Regional Recipes”.

The intended audience for this document is people who are interested in cooking.

First it is the contract between you and the client. Second it is for the developer of the site. Two primary goals are:

- 1. Client gets a very good understanding of what you will be delivering.*
- 2. Developer has a very good understanding of what they are going to create.*

Definitions, acronyms, and abbreviations

Sample for the client:

ER Diagram – a diagram to represent the data you want to save with your system

W3 Validation – refers to both Html and CSS validation tool provided by the

W3c.org. the html validator is located at:

<http://validator.w3.org/>

with the CSS validator located at:

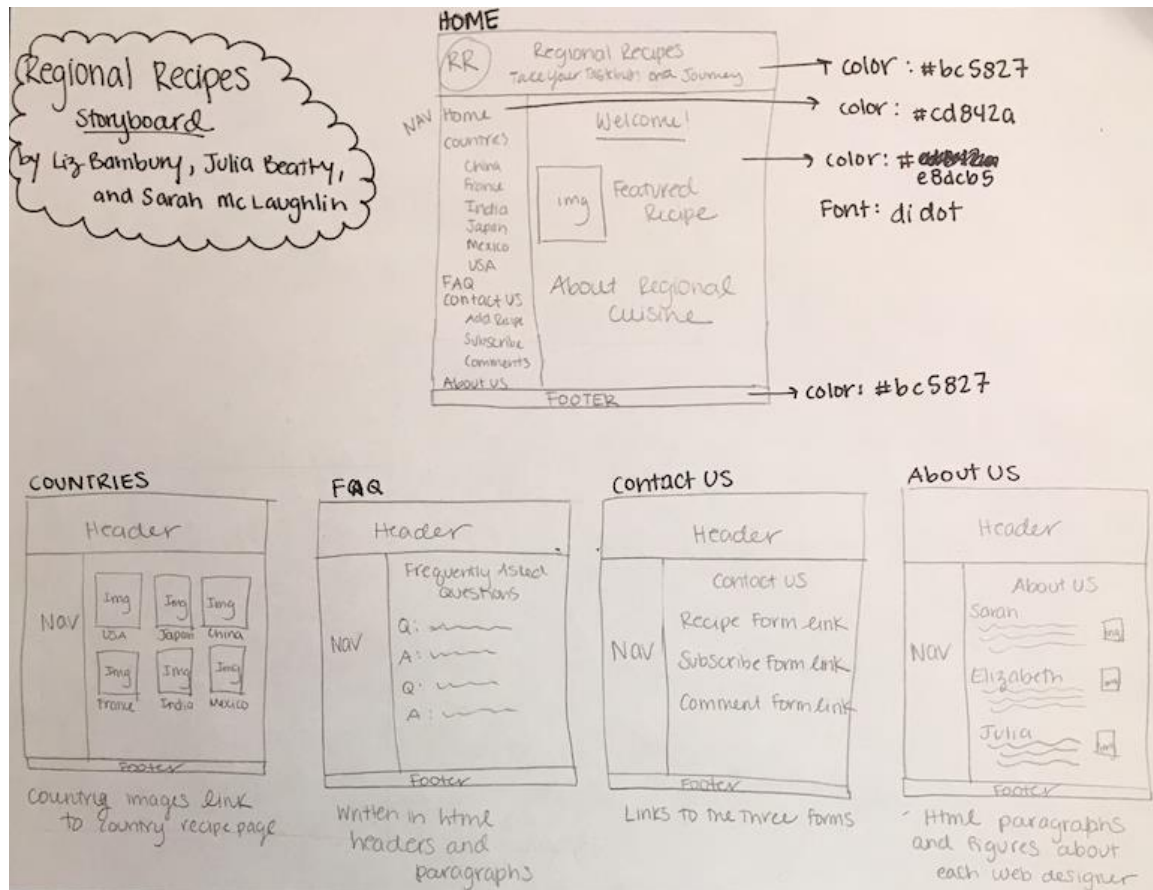
<http://jigsaw.w3.org/css-validator/>

Overall Description

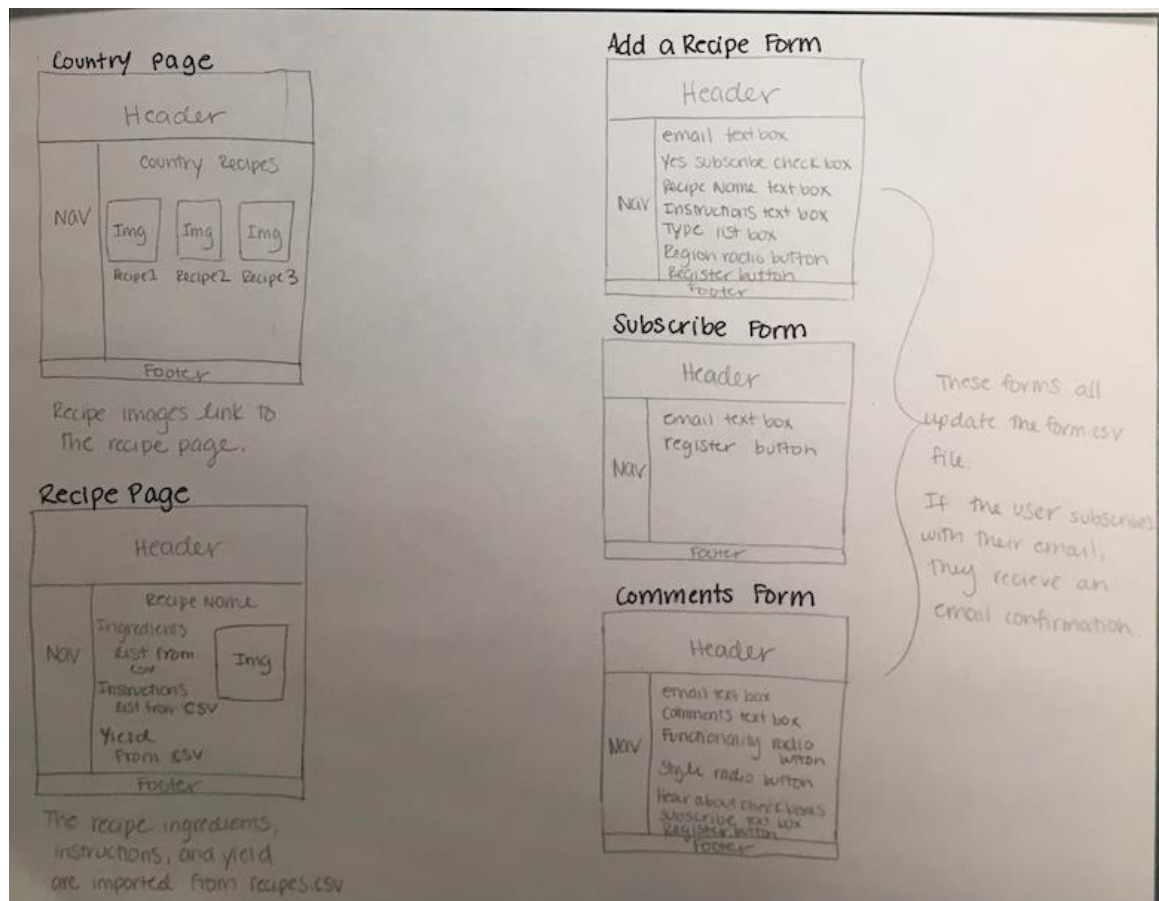
This is a website about recipes from different regions. Viewers can click on this website and get inspirations. There is a subscription service where you can subscribe and get updates on the newest recipes available. Comments and suggestions are welcome regarding the website.

Title of project	Version <1.0>
	Date : 11/03/17 – 12/8/17


Story Board



Title of project	Version <1.0>
	Date : 11/03/17 – 12/8/17



Specific requirements

1. Title for main page: *Regional Recipes*
2. Meta Description: *It is a website containing variety of recipes from six different origins. For each region, there is one recipe for breakfast, lunch, and dinner.*
3. Meta Character set: UTF - 8
4. Logo: RR - 
5. Main page photo: *Put a link to a recipe on the first page.*
6. Content can be found here:
7. The goal is to have links to recipes from different regions with pictures attached. Make sure there is subscription service and more recipes can be added easily in the future. Include a page for About Us so background information can be added.