

Credit Card Customer Report

Q4

Q3

Q2

Q1

week_start_date

All

Revenue

55M

Income

576M

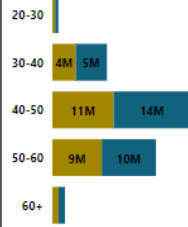
Total Interest

8M

CSS

3.19

Revenue by AgeGroup



M

F

30M

25M

Swipe

Online

Chip

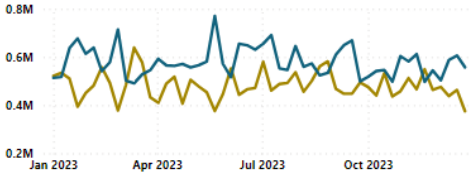
Silver

Blue

Gold

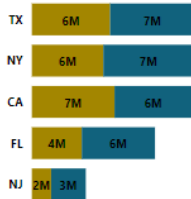
Platinum

Revenue by Week

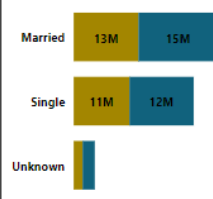


customer_job	Sum of Revenue	Sum of interest_earned	Sum of income
Blue-collar	6904279	952801	72262158
Businessman	17387832	2539390	186959919
Govt	8111701	1160016	88773989
Retirees	4535184	630359	48675030
Selfemployed	8261758	1119742	75313288
Total	55315410	7843382	575914439

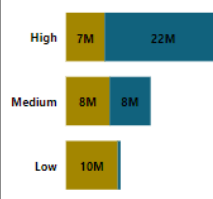
Revenue by Top 5 State



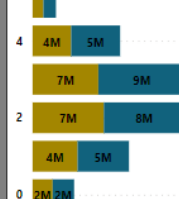
Revenue by Marital Status



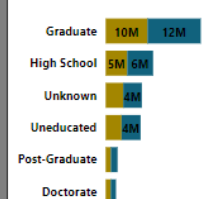
Revenue by IncomeGroup



Revenue Dependent Count



Revenue by Educational level



Credit Card Transaction Report

Revenue

55M

Transaction Amount

45M

Total Interest

8M

Transaction Count

656K

card_category	Sum of Revenue	Sum of total_trans_amt	Sum of interest_earned
Blue	46139398	36957875	6495888
Silver	5586332	4586746	812081
Gold	2454072	2024078	373784
Platinum	1135608	953314	161629
Total	55315410	44522013	7843382

Q4

Q3

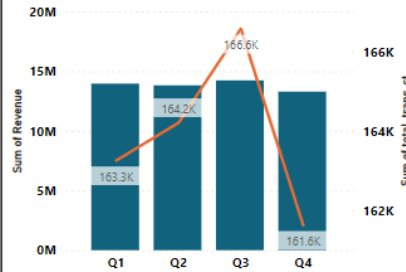
Q2

Q1

week_start_date

All

QTR Revenue and Sum of total_trans_ct by qtr



Silver

Blue

Gold

Platinum

Medium

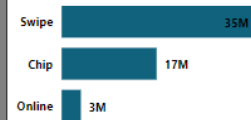
Low

High

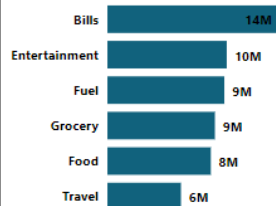
F

M

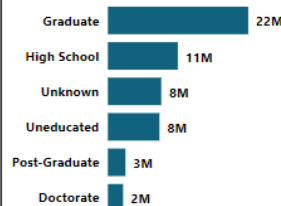
Revenue by use_chip



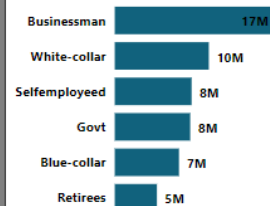
Revenue by exp_type



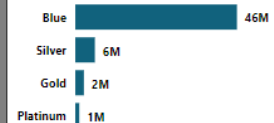
Revenue by Educational_level



Revenue by Customer_job



Revenue by Card_category



Activate