

Insert Modeling View Optimize Help

Get data New visual Visual gallery Sensitivity

**blinkit**  
 India's Last Minute App

## FILTER PANEL

 Outlet Location Type  
 All

 Outlet Size  
 All

 Item Type  
 All


\$1.20M

TOTAL SALES



blinkit

\$141

AVG SALES



blinkit

8523

NO OF ITEMS



blinkit

4

AVG RATING



blinkit

Total Sales

Avg Sales

No of Items

Avg Rating

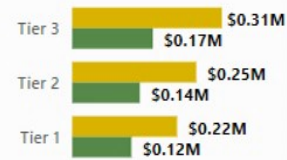
## CALORIE CONTENT

Low Calorie Regular

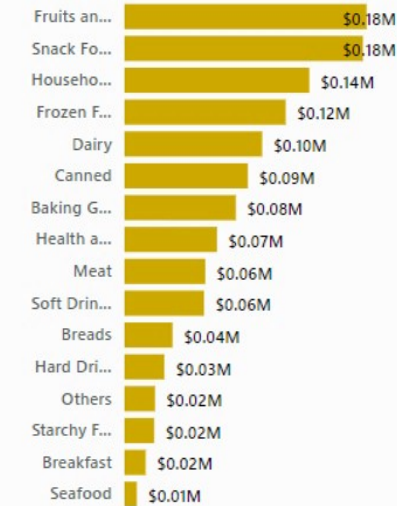


## CALORIE BY OUTLET

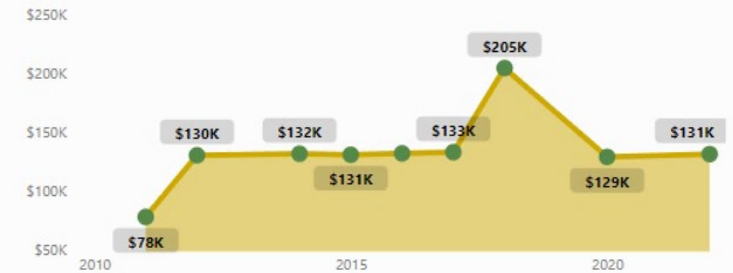
Low Calorie Regular



## ITEM TYPE

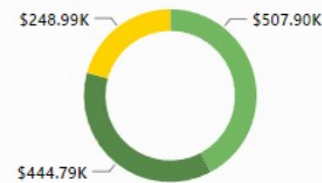


## OUTLET ESTABLISHMENT

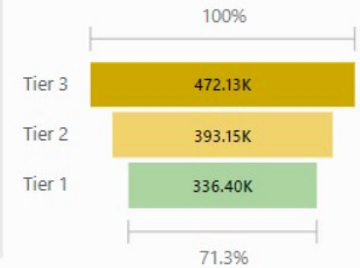


## OUTLET SIZE

Medium Small High



## OUTLET LOCATION



## OUTLET TYPE

Outlet Type	Total Sales	No of Items	Avg Sales	Avg Rating	Item Visibility
Supermarket Type1	\$787.55K	5577	\$141	4	0.06
Grocery Store	\$151.94K	1083	\$140	4	0.10
Supermarket Type2	\$131.48K	928	\$142	4	0.06
Supermarket Type3	\$130.71K	935	\$140	4	0.06

ENG  
IN