

Cucumber Report

Sep 7, 2022 5:37:06 PM

Start : Sep 07, 4:15:40.798 PM

End : Sep 07, 5:37:04.642 PM

Duration : 81 m 23.844 s

Features

Scenarios

Steps

PASSED - 2

FAILED - 8

SKIPPED - 0

PASSED - 44

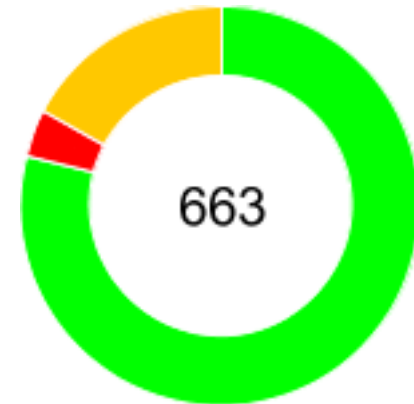
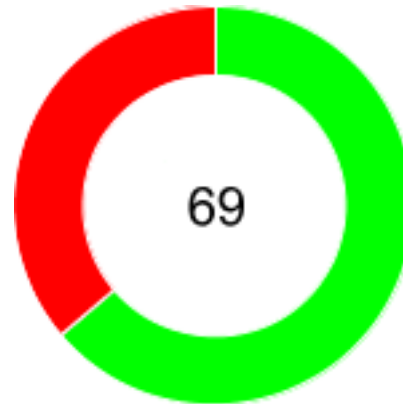
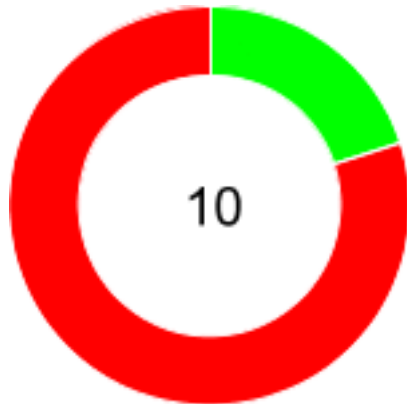
FAILED - 25

SKIPPED - 0

PASSED - 524

FAILED - 25

SKIPPED - 114



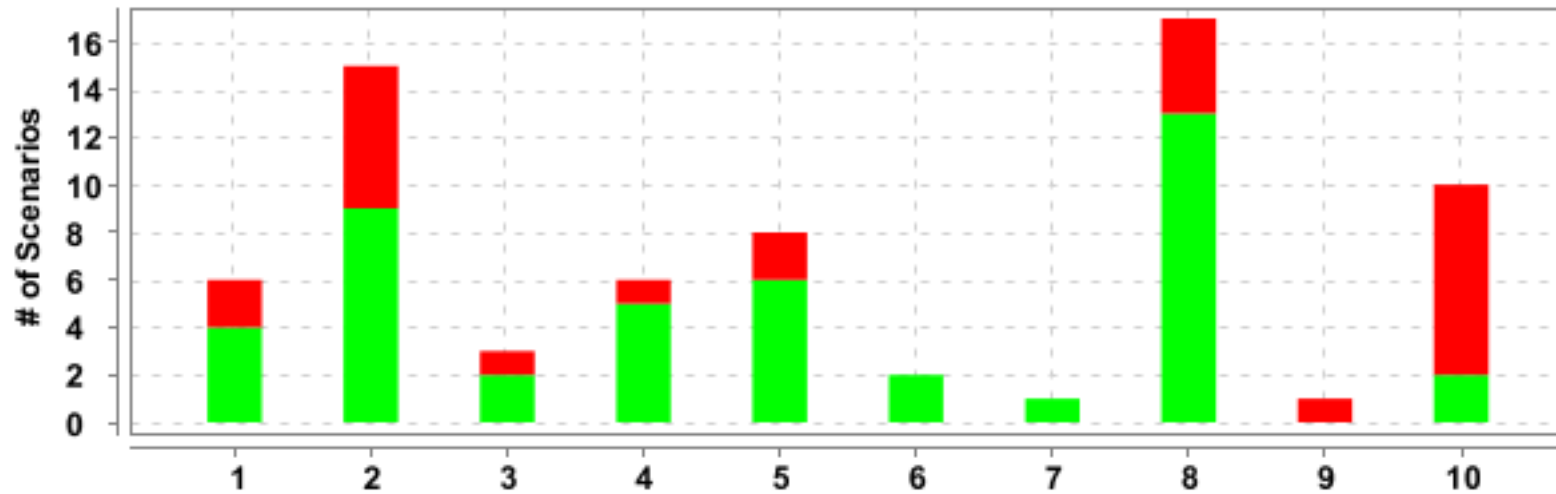
Feature		Scenario				Step			
Name	Duration	T	P	F	S	T	P	F	S
<u>AAR Agent Management File Process Feature</u>	22 m 48.889 s	6	4	2	0	62	50	2	10
<u>Agent Settlement Adjustments Process Feature</u>	45 m 19.637 s	15	9	6	0	223	180	6	37
<u>Agent Settlement Inquiry Process Feature</u>	2 m 22.807 s	3	2	1	0	39	32	1	6
<u>Agent Settling Transaction Process Feature</u>	4 m 24.729 s	6	5	1	0	55	51	1	3
<u>BCPD Tractor Validation Feature</u>	4 m 9.702 s	8	6	2	0	88	82	2	4
<u>Basic File Maintenance Process Feature</u>	1 m 45.979 s	2	2	0	0	20	20	0	0
<u>Billing Feature</u>	38.781 s	1	1	0	0	6	6	0	0
<u>Equipment Console Process Feature</u>	1 m 27.931 s	17	13	4	0	81	45	4	32
<u>Equipment Console Tractor Adjustments Process Feature</u>	0.271 s	1	0	1	0	1	0	1	0
<u>Fuel Purchase Maintenance Validation Feature</u>	5 m 12.718 s	10	2	8	0	88	58	8	22

Tag	Scenario				Feature			
Name	T	P	F	S	T	P	F	S
@AARAgentManagementFile	1	1	0	0	1	0	1	0
@Regression	69	44	25	0	10	2	8	0
@AARAgentManagementWeeklyCutoffDay/Time	1	1	0	0	1	0	1	0
@TractorAARLogin	1	1	0	0	1	0	1	0
@TractorAARLoginNoOnelsCurrentlySettling	1	1	0	0	1	0	1	0
@TractorAARLoginAnotherAARisSettlingTheAgentVerified	1	0	1	0	1	0	1	0
@TractorAARLoginAnotherAARisSettlingTheAgentNOTVerified	1	0	1	0	1	0	1	0
@AgentCommissionMaintenance	1	1	0	0	1	0	1	0
@AgentCommissionCalculation	1	1	0	0	1	0	1	0
@AgentSettlementAdjustmentsVendorId	1	0	1	0	1	0	1	0
@AgentSettlementAdjustmentsAgentCode	1	0	1	0	1	0	1	0
@ScenarioActiveCompleteActive	1	0	1	0	1	0	1	0
@ScenarioOnNewDATE	1	1	0	0	1	0	1	0
@ScenarioOnEditMaxLimitandTotaltoDate	1	0	1	0	1	0	1	0
@ScenarioAdvancedSearchVendorCode	1	1	0	0	1	0	1	0
@ScenarioAdvancedSearchAgentCode	1	0	1	0	1	0	1	0
@ScenarioViewButton	1	0	1	0	1	0	1	0

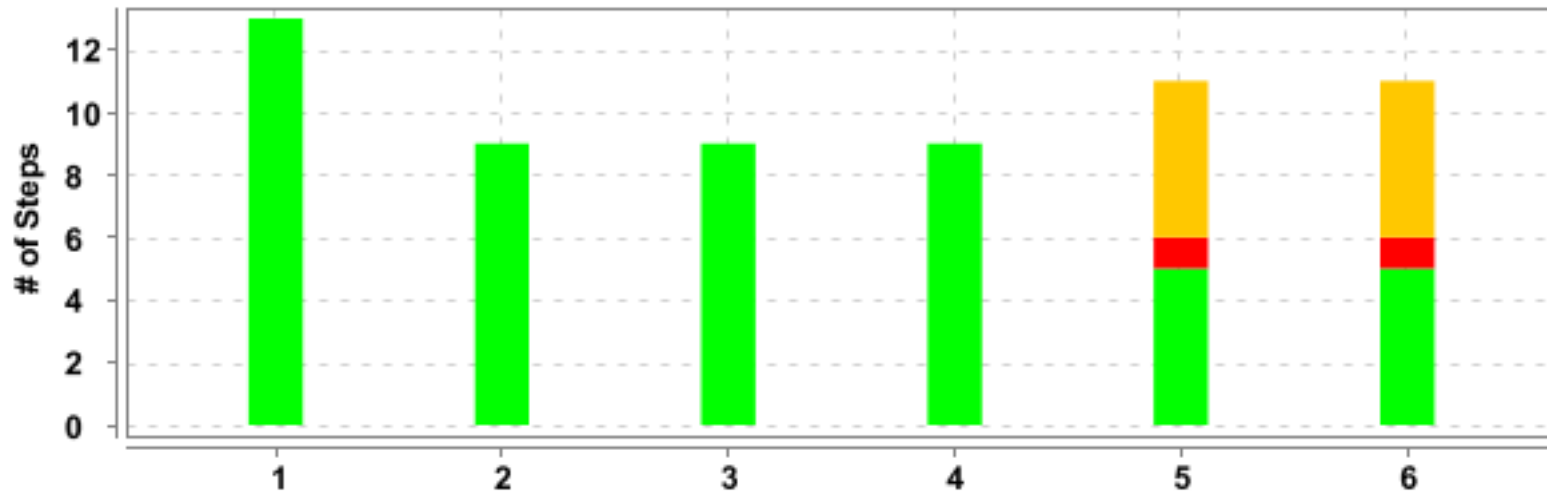
Tag	Scenario				Feature			
Name	T	P	F	S	T	P	F	S
@ScenarioDeleteButton	1	1	0	0	1	0	1	0
@ScenarioReport	1	1	0	0	1	0	1	0
@ScenarioQuickEntry	1	1	0	0	1	0	1	0
@AgentsCurrentlyBeingSettledVendorCode	1	1	0	0	1	0	1	0
@AgentsCurrentlyBeingSettledAgentCode	1	1	0	0	1	0	1	0
@AgentSettlementInquiryAgent	1	1	0	0	1	0	1	0
@AgentSettlementInquiryVendor	1	0	1	0	1	0	1	0
@AgentSettlementInquiryPayCodes	1	1	0	0	1	0	1	0
@OWTBFCContinue	1	0	1	0	1	0	1	0
@AgentsYoureSettlingAddedRemoved	1	1	0	0	1	0	1	0
@MyActiveAgentsNotSettled	1	1	0	0	1	0	1	0
@AgentSettlementFlagMaintenance	1	1	0	0	1	0	1	0
@DBAgentSettlements&AgentStlTrans	1	1	0	0	1	0	1	0
@DBOrderDocs&TfDocDataD4	1	1	0	0	1	0	1	0
@BCPDCreateBillPositive	1	1	0	0	1	0	1	0
@BCPDCreateBillNeg	1	0	1	0	1	0	1	0
@BCPDOrderNumOnDB	2	2	0	0	1	0	1	0

Tag	Scenario				Feature			
Name	T	P	F	S	T	P	F	S
@POnlyCreateBillPositive	1	1	0	0	1	0	1	0
@POnlyCreateBillNeg	1	0	1	0	1	0	1	0
@POnlyOrderNumOnDB	2	2	0	0	1	0	1	0
@AccountFile	1	1	0	0	1	1	0	0
@LocationFile	1	1	0	0	1	1	0	0
@BookLoadScenarioOutLine	1	1	0	0	1	1	0	0
@IdentifyINVOICEforAgentReimbursement	1	1	0	0	1	0	1	0
@EquipmentConsole	17	13	4	0	1	0	1	0
@IdentifyINVOICEforAgentReimbursementTestForAgentWithoutRecordOnAgentSettlementInfoTable	2	2	0	0	1	0	1	0
@IdentifyINVOICEforTractorReimbursement	9	6	3	0	2	0	2	0
@AgentReimbursementTestForAgentWithoutRecordOnAgentSettlementInfoTable	2	0	2	0	1	0	1	0
@IdentifyINVOICEforAgentDeduction	2	2	0	0	1	0	1	0
@IdentifyINVOICEforAgentDeductionTestForAgentWithoutRecordOnAgentSettlementInfoTable	2	2	0	0	1	0	1	0
@AgentDeductionTestForAgentWithoutRecordOnAgentSettlementInfoTable	2	0	2	0	1	0	1	0

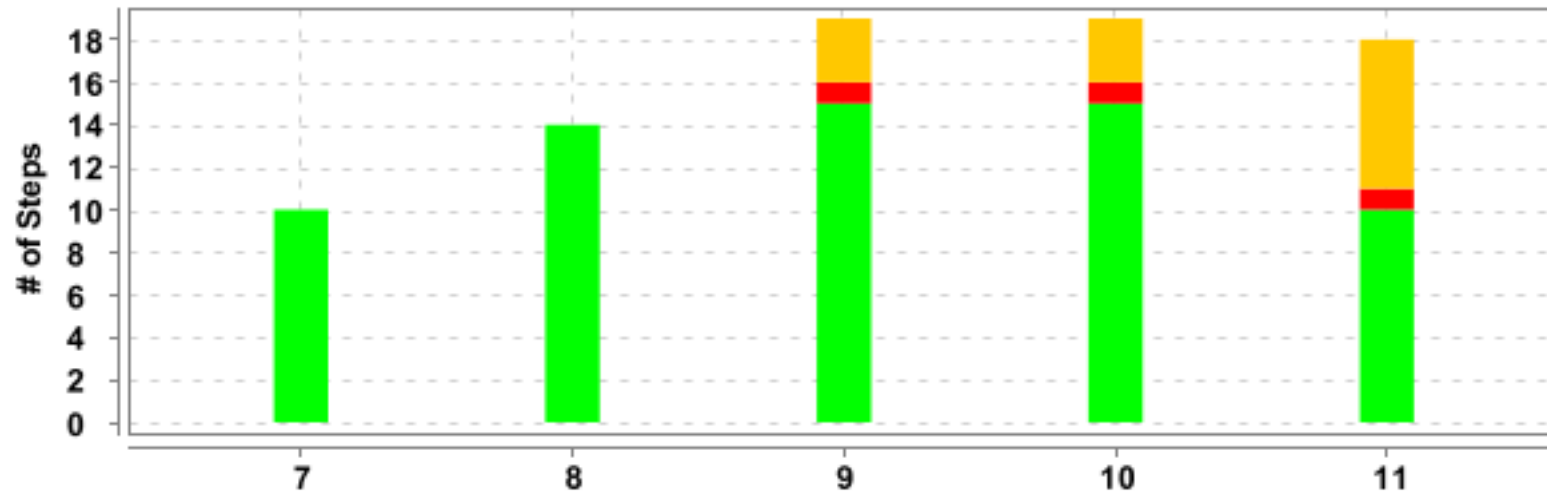
Tag	Scenario				Feature			
Name	T	P	F	S	T	P	F	S
@VerifyTaxAndAdminBillingCodesHaveBeenSetup&IdentifyINVOICEforBillCustomer	2	2	0	0	1	0	1	0
@RetrieveNewOrderPPro	2	2	0	0	1	0	1	0
@VerifyDataInTables	2	2	0	0	1	0	1	0
@FPMValidationTractorID	1	0	1	0	1	0	1	0
@FPMValidationTractorIDEarliestDate	1	0	1	0	1	0	1	0
@FPMValidationTractorIDLatestDate	1	0	1	0	1	0	1	0
@FPMValidationIFTA	1	0	1	0	1	0	1	0
@FPMValidationIFTAEarliestDate	1	0	1	0	1	0	1	0
@FPMValidationIFTALatestDate	1	0	1	0	1	0	1	0
@FPMScenarioNew	1	0	1	0	1	0	1	0
@FPMScenarioEdit	1	0	1	0	1	0	1	0
@FPMScenarioReportTractorID	1	1	0	0	1	0	1	0
@FPMScenarioReportIFTA	1	1	0	0	1	0	1	0



#	Feature Name	T	P	F	S	Duration
1	<u>AAR Agent Management File Process Feature</u>	6	4	2	0	22 m 48.889 s
2	<u>Agent Settlement Adjustments Process Feature</u>	15	9	6	0	45 m 19.637 s
3	<u>Agent Settlement Inquiry Process Feature</u>	3	2	1	0	2 m 22.807 s
4	<u>Agent Settling Transaction Process Feature</u>	6	5	1	0	4 m 24.729 s
5	<u>BCPD Tractor Validation Feature</u>	8	6	2	0	4 m 9.702 s
6	<u>Basic File Maintenance Process Feature</u>	2	2	0	0	1 m 45.979 s
7	<u>Billing Feature</u>	1	1	0	0	38.781 s
8	<u>Equipment Console Process Feature</u>	17	13	4	0	1 m 27.931 s
9	<u>Equipment Console Tractor Adjustments Process Feature</u>	1	0	1	0	0.271 s
10	<u>Fuel Purchase Maintenance Validation Feature</u>	10	2	8	0	5 m 12.718 s

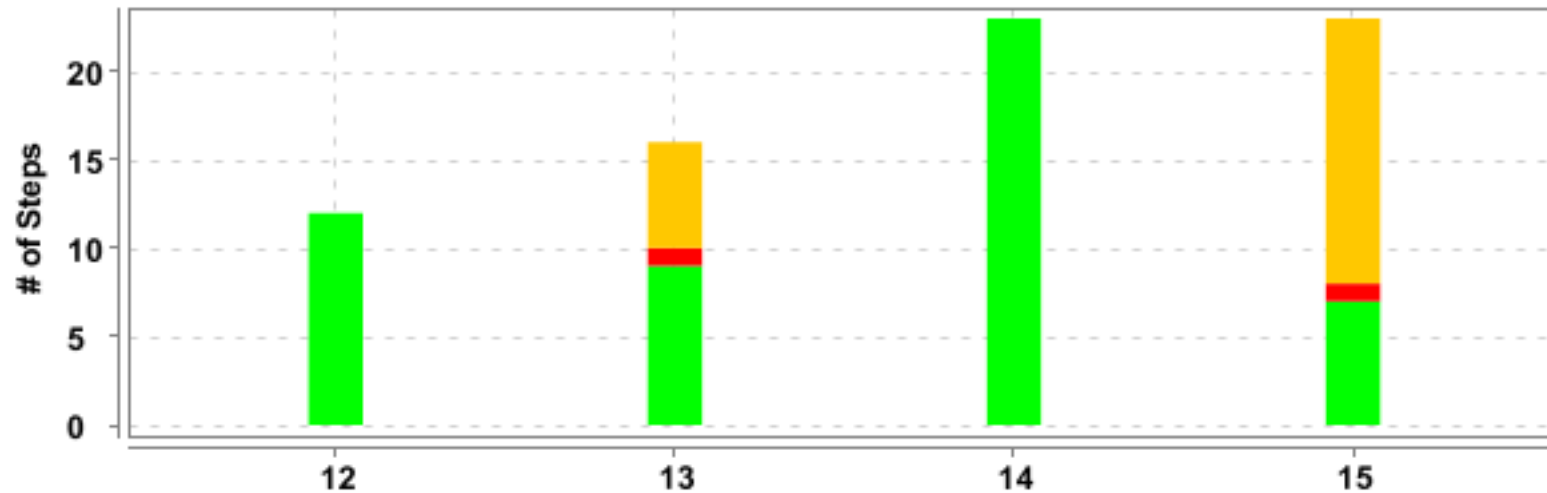


#	Feature Name	Scenario Name	T	P	F	S	Duration
1	<u>AAR Agent Management File Process Feature</u>	<u>Validate AAR Agent Management File in Launch Environment</u>	13	13	0	0	1 m 34.947 s
2	<u>AAR Agent Management File Process Feature</u>	<u>Validate records selecting CUTOFF DAY/TIME in AAR Agent Management Table</u>	9	9	0	0	1 m 6.611 s
3	<u>AAR Agent Management File Process Feature</u>	<u>(SET-2479) Validate, Addition of AGENT_STL_TRAC_AAR for AAR Tractor Assignment</u>	9	9	0	0	11 m 42.584 s
4	<u>AAR Agent Management File Process Feature</u>	<u>(SET-2479) No-one else is currently settling agent, Tractor AAR Login</u>	9	9	0	0	1 m 35.759 s
5	<u>AAR Agent Management File Process Feature</u>	<u>(SET-2479) Another AAR is settling the agent, the AGENT is VERIFIED</u>	11	5	1	5	3 m 35.842 s
6	<u>AAR Agent Management File Process Feature</u>	<u>(SET-2479) Another AAR is settling the agent, the AGENT is NOT VERIFIED</u>	11	5	1	5	3 m 12.975 s



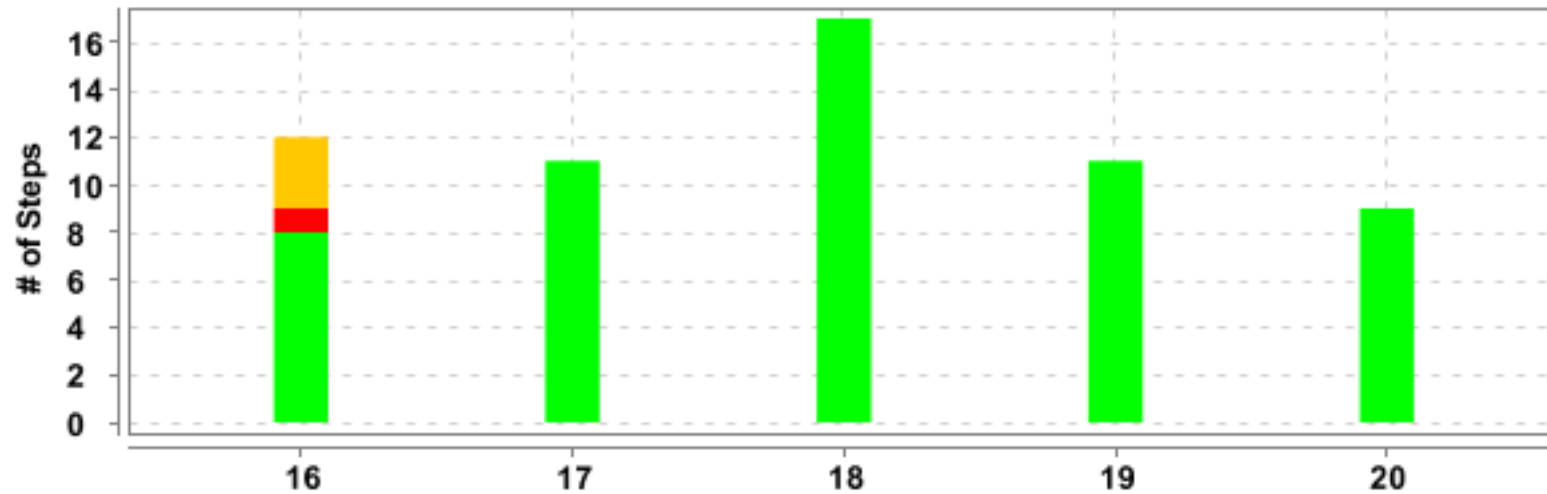
#	Feature Name	Scenario Name	T	P	F	S	Duration
7	<u>Agent Settlement Adjustments Process Feature</u>	<u>Validate Agent Commission Maintenance in Launch Environment</u>	10	10	0	0	45.479 s
8	<u>Agent Settlement Adjustments Process Feature</u>	<u>Validate Agent Commission Calculation in Launch Environment</u>	14	14	0	0	32.129 s
9	<u>Agent Settlement Adjustments Process Feature</u>	<u>Validate Agent Settlement Adjustments with VendorID in Launch Environment</u>	19	15	1	3	7 m 10.479 s
10	<u>Agent Settlement Adjustments Process Feature</u>	<u>Validate Agent Settlement Adjustments with AgentCode in Launch Environment</u>	19	15	1	3	6 m 38.931 s
11	<u>Agent Settlement Adjustments Process Feature</u>	<u>Validate on EDIT - ACTIVE to COMPLETE and back to ACTIVE on Agent Settlement Adjustments in Launch *</u>	18	10	1	7	59.903 s

* The feature name and/or scenario name has been cropped to fit in the available space.

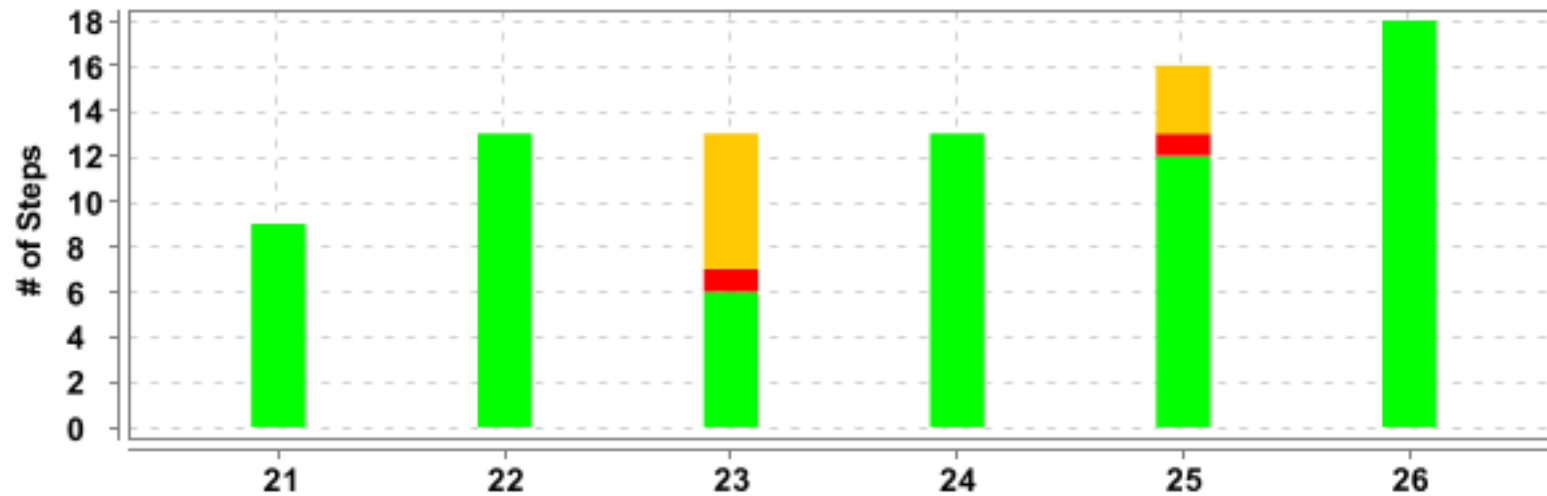


#	Feature Name	Scenario Name	T	P	F	S	Duration
12	<u>Agent Settlement Adjustments Process Feature</u>	<u>Validate on NEW - START DATE and END DATE on Agent Settlement Adjustments Detail in Launch Environment *</u>	12	12	0	0	1 m 6.150 s
13	<u>Agent Settlement Adjustments Process Feature</u>	<u>Validate on edit - MAX LIMIT and TOTAL TO DATE on Agent Settlement Adjustments Detail in Launch Environm *</u>	16	9	1	6	3 m 11.383 s
14	<u>Agent Settlement Adjustments Process Feature</u>	<u>Validate on ADVANDED SEARCH - VENDOR CODE, PAY CODE, ORDER NUMBER in Agent Settlement Adjustme *</u>	23	23	0	0	5 m 0.151 s
15	<u>Agent Settlement Adjustments Process Feature</u>	<u>Validate on ADVANDED SEARCH - AGENT CODE, PAY CODE, ORDER NUMBER in Agent Settlement Adjustme *</u>	23	7	1	15	2 m 48.029 s

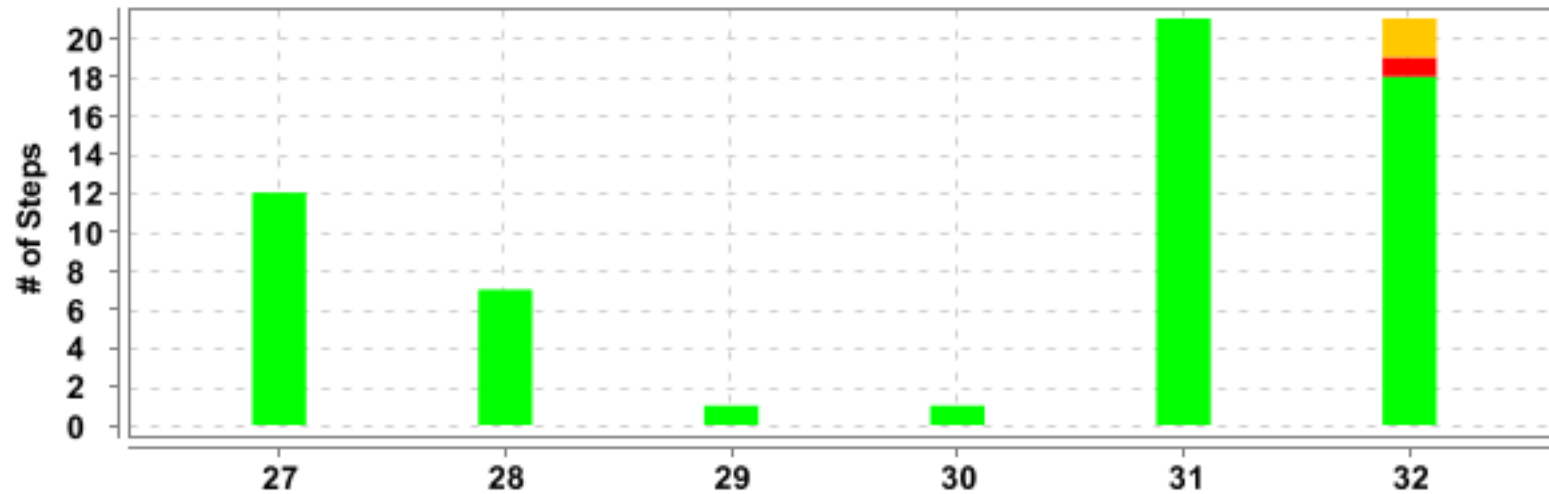
* The feature name and/or scenario name has been cropped to fit in the available space.



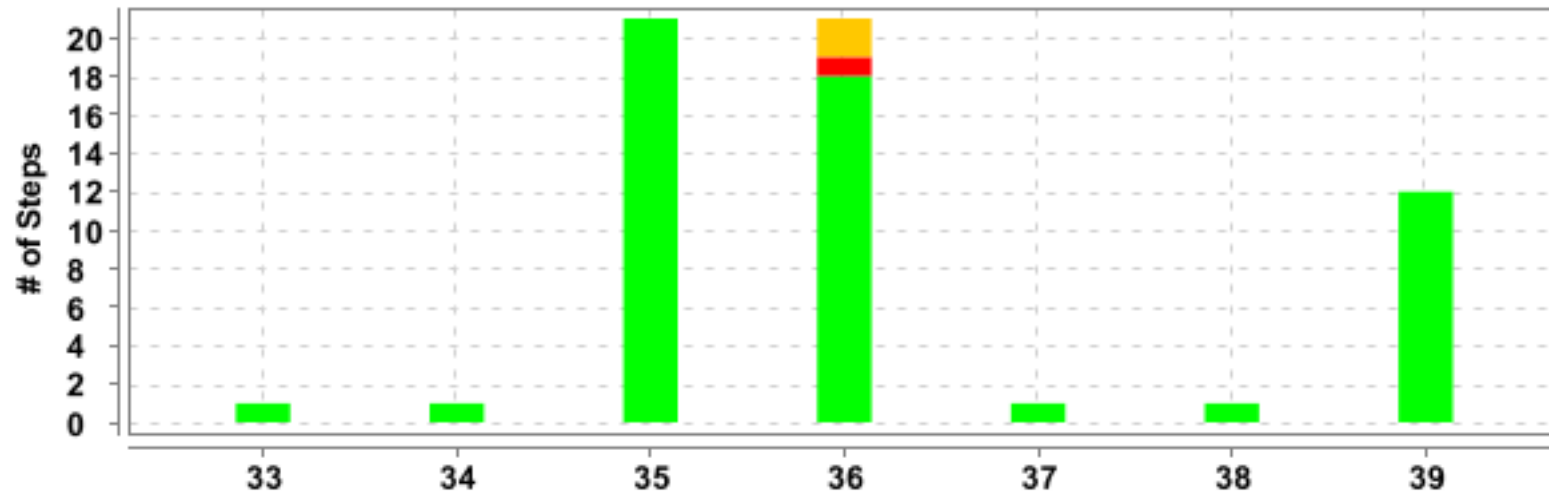
#	Feature Name	Scenario Name	T	P	F	S	Duration
16	<u>Agent Settlement Adjustments Process Feature</u>	<u>Validate records on VIEW - on Agent Settlement Adjustments in Launch Environment (SET_2283)</u>	12	8	1	3	2 m 57.502 s
17	<u>Agent Settlement Adjustments Process Feature</u>	<u>Validate records on DELETE - on Agent Settlement Adjustments in Launch Environment (SET_2283)</u>	11	11	0	0	42.611 s
18	<u>Agent Settlement Adjustments Process Feature</u>	<u>Validate records on REPORT - on Agent Settlement Adjustments in Launch Environment</u>	17	17	0	0	1 m 18.202 s
19	<u>Agent Settlement Adjustments Process Feature</u>	<u>Validate QUICK ENTRY on Agent Settlement Adjustments Detail in Launch Environment (SET_2255)</u>	11	11	0	0	38.142 s
20	<u>Agent Settlement Adjustments Process Feature</u>	<u>Validate Vendors Currently Being Settled in Launch Environment</u>	9	9	0	0	2 m 9.716 s



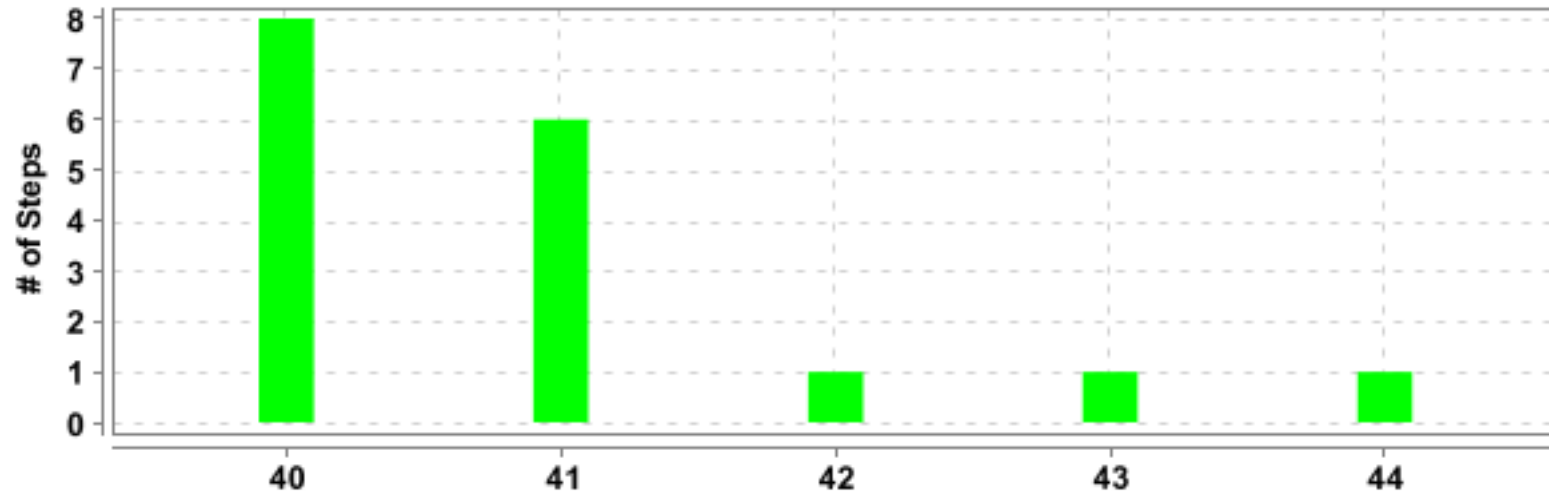
#	Feature Name	Scenario Name	T	P	F	S	Duration
21	<u>Agent Settlement Adjustments Process Feature</u>	<u>Validate Agents Currently Being Settled in Launch Environment</u>	9	9	0	0	2 m 32.913 s
22	<u>Agent Settlement Inquiry Process Feature</u>	<u>Validate Agent on Agent Settlement Inquiry in Launch Environment</u>	13	13	0	0	52.304 s
23	<u>Agent Settlement Inquiry Process Feature</u>	<u>Validate Vendor on Agent Settlement Inquiry in Launch Environment</u>	13	6	1	6	24.814 s
24	<u>Agent Settlement Inquiry Process Feature</u>	<u>Validate Pay Codes on Agent Settlement Inquiry in Launch Environment</u>	13	13	0	0	1 m 5.651 s
25	<u>Agent Settling Transaction Process Feature</u>	<u>Finalize OWTBF (continue) on Agent Settling Page in Launch Environment</u>	16	12	1	3	28.155 s
26	<u>Agent Settling Transaction Process Feature</u>	<u>Verify Vendor is Added and Removed from Agents You're Settling on Agent Settling Page in Launch Environment</u>	18	18	0	0	58.877 s



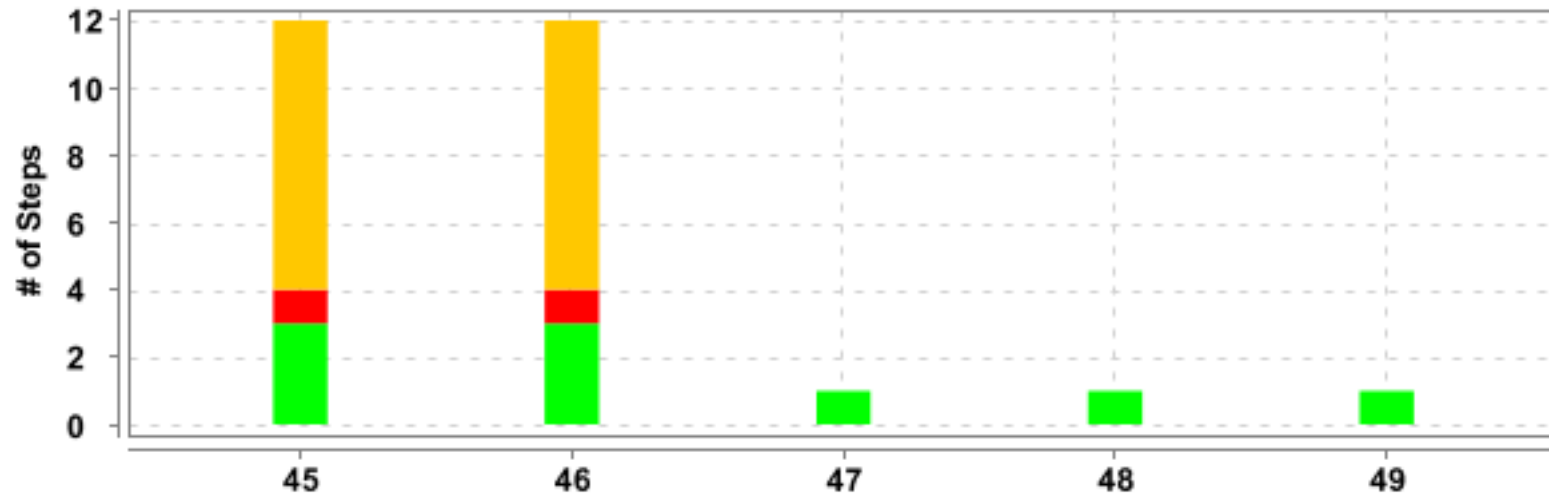
#	Feature Name	Scenario Name	T	P	F	S	Duration
27	<u>Agent Settling Transaction Process Feature</u>	<u>Validate My Active Agents Not Settled on Agent Settling Page in Launch Environment</u>	12	12	0	0	26.247 s
28	<u>Agent Settling Transaction Process Feature</u>	<u>Validate Agent Settlement Flag Maintenance in Launch Environment</u>	7	7	0	0	2 m 27.798 s
29	<u>Agent Settling Transaction Process Feature</u>	<u>Validate AGENT_SETTLEMENTS and AGENT_STL_TRANS on Database EBHLaunch</u>	1	1	0	0	2.771 s
30	<u>Agent Settling Transaction Process Feature</u>	<u>Validate ORDER_DOCS and tf_doc_data_d4 on Database</u>	1	1	0	0	0.752 s
31	<u>BCPD Tractor Validation Feature</u>	<u>Bill Customer and Pay Driver Create Bill (Positive Scenario)</u>	21	21	0	0	1 m 21.051 s
32	<u>BCPD Tractor Validation Feature</u>	<u>Bill Customer and Pay Driver Create Bill (Negative Scenario)</u>	21	18	1	2	48.931 s



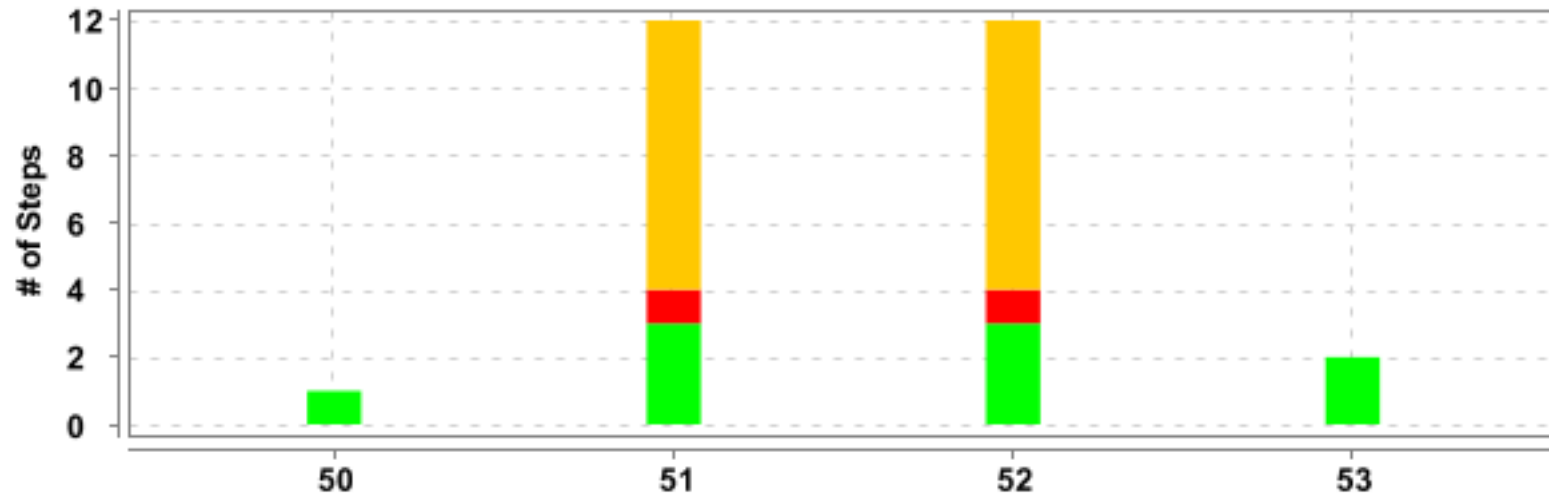
#	Feature Name	Scenario Name	T	P	F	S	Duration
33	<u>BCPD Tractor Validation Feature</u>	<u>Bill Customer and Pay Driver Bill Created validate on Database</u>	1	1	0	0	2.192 s
34	<u>BCPD Tractor Validation Feature</u>	<u>Bill Customer and Pay Driver Bill Created validate on Database</u>	1	1	0	0	1.238 s
35	<u>BCPD Tractor Validation Feature</u>	<u>Pay Driver Only Create Bill (Positive Scenario)</u>	21	21	0	0	1 m 13.655 s
36	<u>BCPD Tractor Validation Feature</u>	<u>Pay Driver Only Create Bill (Negative Scenario)</u>	21	18	1	2	41.979 s
37	<u>BCPD Tractor Validation Feature</u>	<u>Pay Driver Only Bill Created validate on Database</u>	1	1	0	0	0.272 s
38	<u>BCPD Tractor Validation Feature</u>	<u>Pay Driver Only Bill Created validate on Database</u>	1	1	0	0	0.252 s
39	<u>Basic File Maintenance Process Feature</u>	<u>Validate Account File in Launch Environment</u>	12	12	0	0	1 m 22.178 s



#	Feature Name	Scenario Name	T	P	F	S	Duration
40	<u>Basic File Maintenance Process Feature</u>	<u>Validate Location File in Launch Environment</u>	8	8	0	0	23.762 s
41	<u>Billing Feature</u>	<u>Book a Load through Agents Portal in Staging Environment</u>	6	6	0	0	38.781 s
42	<u>Equipment Console Process Feature</u>	<u>Identify INVOICE, for Agent Reimbursement Process on EQUIPMENT CONSOLE</u>	1	1	0	0	1.171 s
43	<u>Equipment Console Process Feature</u>	<u>Identify INVOICE, Test for Agent without a record on the Agent_Settlement_Info Table, Agent Reimbursements</u>	1	1	0	0	0.697 s
44	<u>Equipment Console Process Feature</u>	<u>Identify INVOICE, Test for Agent without a record on the Agent_Settlement_Info Table, Agent Reimbursements</u>	1	1	0	0	0.600 s

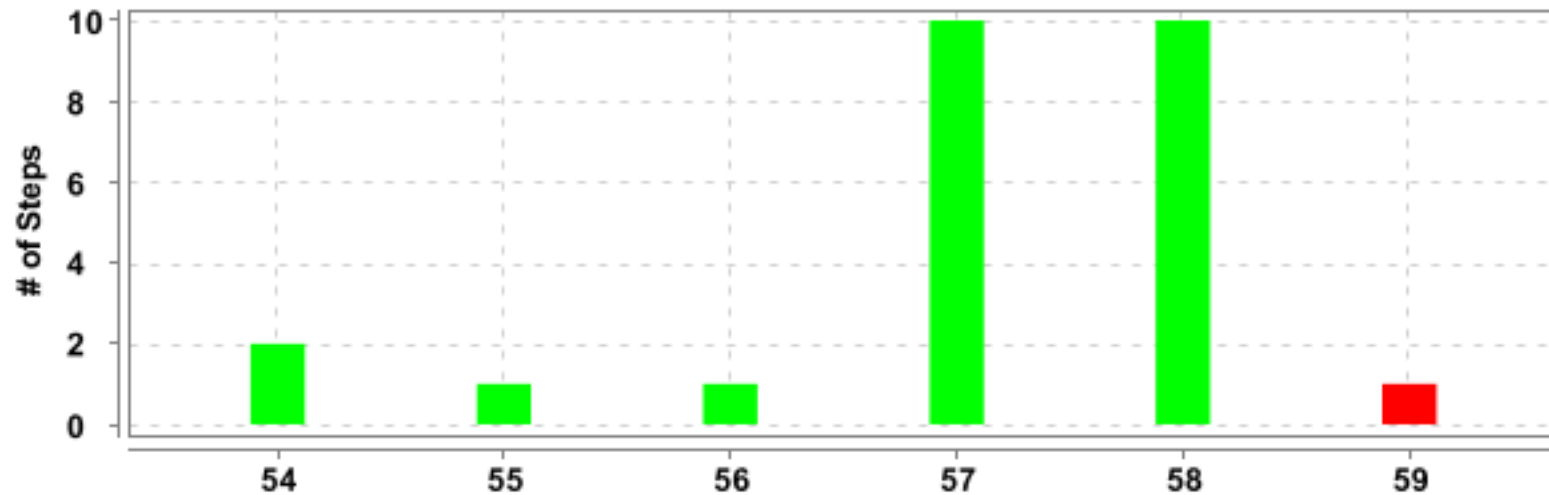


#	Feature Name	Scenario Name	T	P	F	S	Duration
45	<u>Equipment Console Process Feature</u>	<u>Test for Agent without a record on the Agent_Settlement_Info table, Agent Reimbursements</u>	12	3	1	8	19.043 s
46	<u>Equipment Console Process Feature</u>	<u>Test for Agent without a record on the Agent_Settlement_Info table, Agent Reimbursements</u>	12	3	1	8	14.127 s
47	<u>Equipment Console Process Feature</u>	<u>Identify INVOICE, for Agent Deduction Process</u>	1	1	0	0	1.834 s
48	<u>Equipment Console Process Feature</u>	<u>Identify INVOICE, for Agent Deduction Process</u>	1	1	0	0	1.254 s
49	<u>Equipment Console Process Feature</u>	<u>Identify INVOICE, Test for Agent without a record on the Agent_Settlement_Info table, Agent Deduction</u>	1	1	0	0	1.519 s



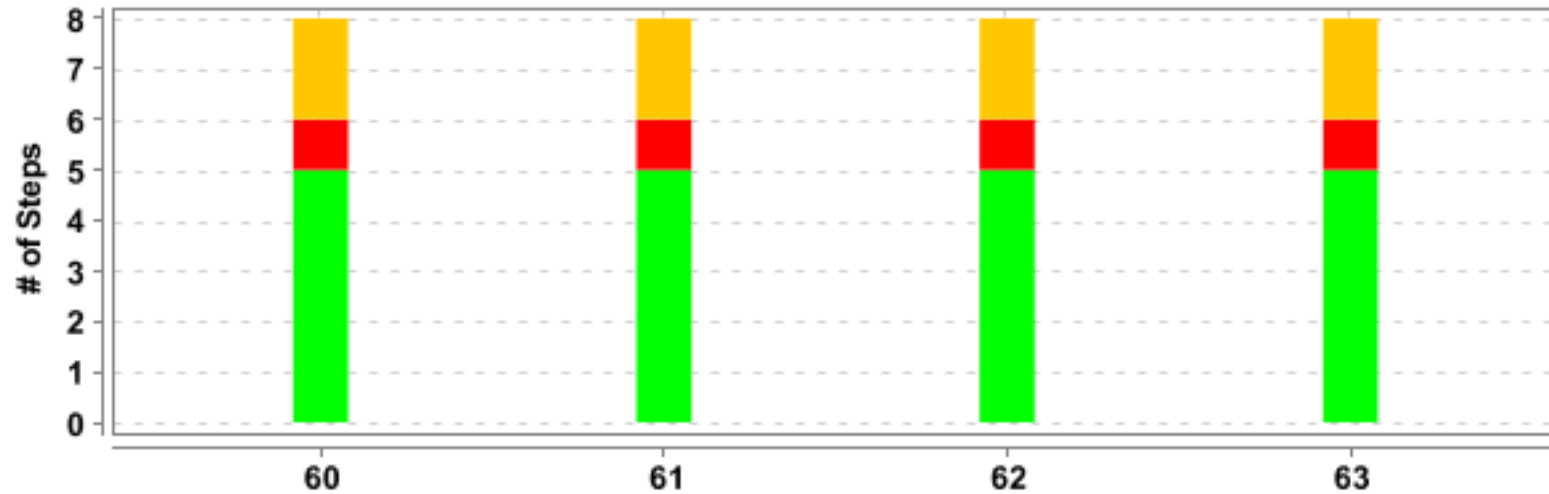
#	Feature Name	Scenario Name	T	P	F	S	Duration
50	<u>Equipment Console Process Feature</u>	<u>Identify INVOICE, Test for Agent without a record on the Agent_Settlement_Info table, Agent Deduction</u>	1	1	0	0	1.142 s
51	<u>Equipment Console Process Feature</u>	<u>Test for Agent without a record on the Agent_Settlement_Info table, Agent Deduction</u>	12	3	1	8	11.638 s
52	<u>Equipment Console Process Feature</u>	<u>Test for Agent without a record on the Agent_Settlement_Info table, Agent Deduction</u>	12	3	1	8	13.293 s
53	<u>Equipment Console Process Feature</u>	<u>Verify TAX and ADMIN BILLING CODES have been setup and Identify INVOICE for Bill Customer on EQUIPMENT *</u>	2	2	0	0	1.541 s

* The feature name and/or scenario name has been cropped to fit in the available space.



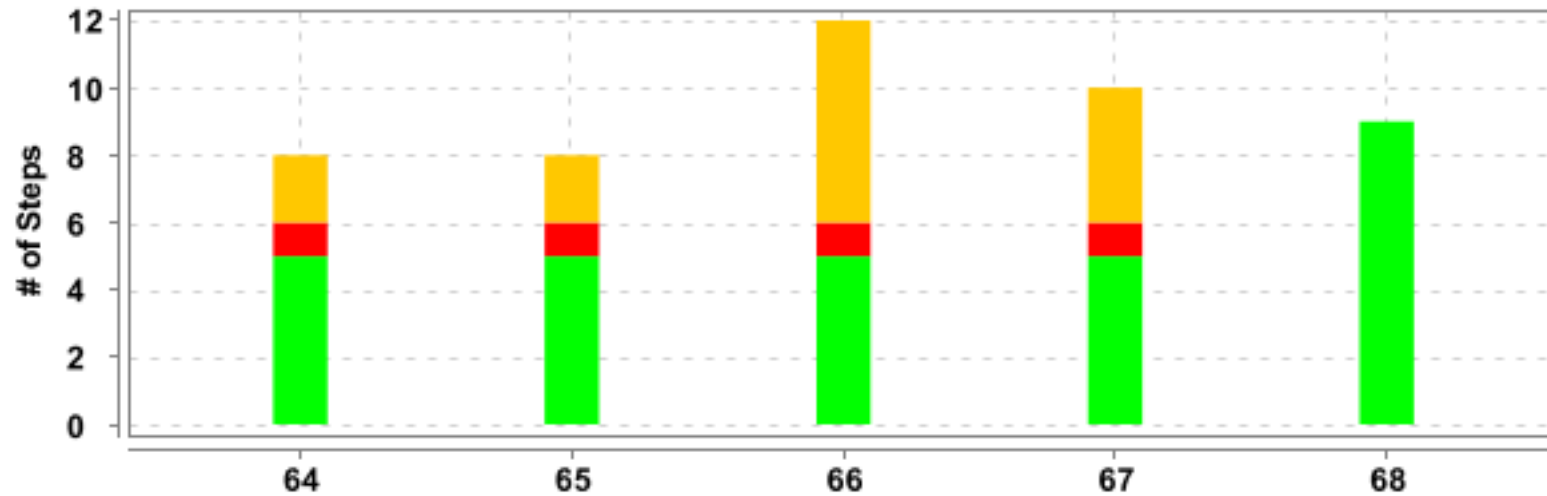
#	Feature Name	Scenario Name	T	P	F	S	Duration
54	<u>Equipment Console Process Feature</u>	<u>Verify TAX and ADMIN BILLING CODES have been setup and Identify INVOICE for Bill Customer on EQUIPMENT *</u>	2	2	0	0	2.342 s
55	<u>Equipment Console Process Feature</u>	<u>Retrieve the NEW ORDER PRO (Order w/Suffix) from Chassis Bill Customer Record</u>	1	1	0	0	0.610 s
56	<u>Equipment Console Process Feature</u>	<u>Retrieve the NEW ORDER PRO (Order w/Suffix) from Chassis Bill Customer Record</u>	1	1	0	0	0.886 s
57	<u>Equipment Console Process Feature</u>	<u>Verify Data in Tables</u>	10	10	0	0	6.296 s
58	<u>Equipment Console Process Feature</u>	<u>Verify Data in Tables</u>	10	10	0	0	9.450 s
59	<u>Equipment Console Tractor Adjustments Process Feature</u>	<u>Identify INVOICE, for Tractor Reimbursement Process on EQUIPMENT CONSOLE</u>	1	0	1	0	0.269 s

* The feature name and/or scenario name has been cropped to fit in the available space.



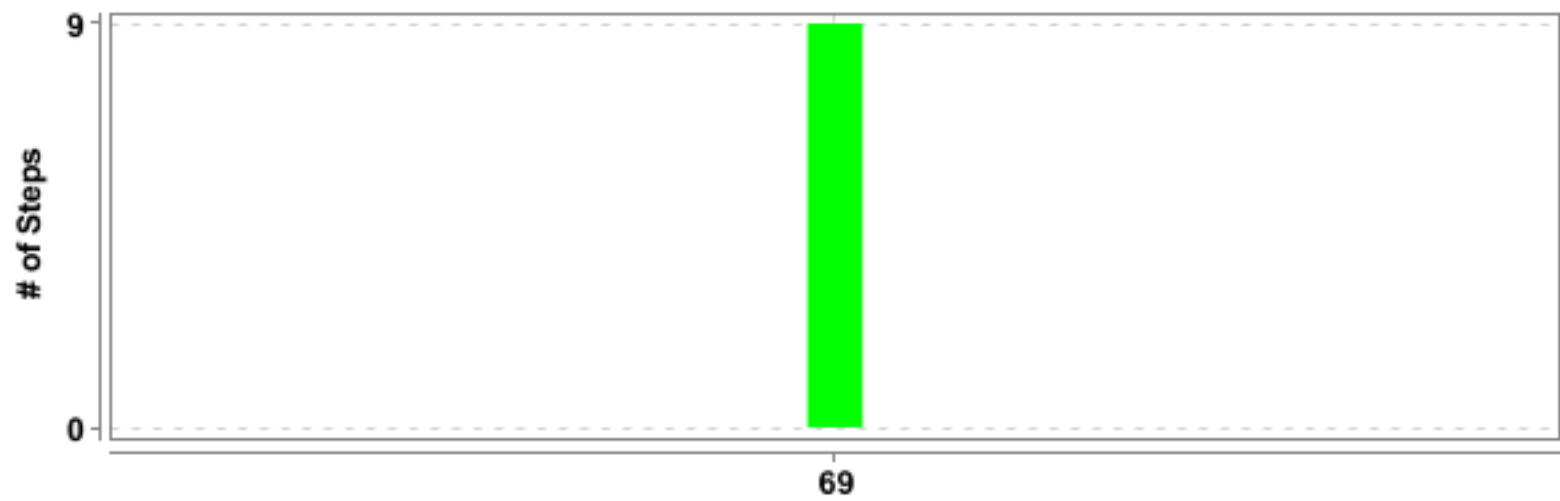
#	Feature Name	Scenario Name	T	P	F	S	Duration
60	<u>Fuel Purchase Maintenance Validation Feature</u>	<u>(FANDM-77) Validation of Fuel Purchase Maintenance when Tractor Id, Earliest Date, Latest Date, State and *</u>	8	5	1	2	40.883 s
61	<u>Fuel Purchase Maintenance Validation Feature</u>	<u>(FANDM-77) Validation of Fuel Purchase Maintenance when Tractor Id, Earliest Date, State and Company is *</u>	8	5	1	2	26.436 s
62	<u>Fuel Purchase Maintenance Validation Feature</u>	<u>(FANDM-77) Validation of Fuel Purchase Maintenance when Tractor Id, Latest Date, State and Company is selected</u>	8	5	1	2	16.326 s
63	<u>Fuel Purchase Maintenance Validation Feature</u>	<u>(FANDM-77) Validation of Fuel Purchase Maintenance when Tractor Id, Earliest Date, Latest Date, State, Comp *</u>	8	5	1	2	23.657 s

* The feature name and/or scenario name has been cropped to fit in the available space.




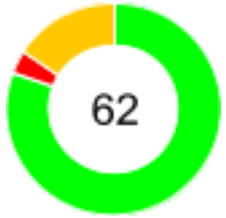
#	Feature Name	Scenario Name	T	P	F	S	Duration
64	<u>Fuel Purchase Maintenance Validation Feature</u>	<u>(FANDM-77) Validation of Fuel Purchase Maintenance when Tractor Id, Earliest Date, State, Company and IFTA is *</u>	8	5	1	2	22.673 s
65	<u>Fuel Purchase Maintenance Validation Feature</u>	<u>(FANDM-77) Validation of Fuel Purchase Maintenance when Tractor Id, Latest Date, State, Company and IFTA is *</u>	8	5	1	2	19.441 s
66	<u>Fuel Purchase Maintenance Validation Feature</u>	<u>(FANDM-77) Validation of NEW on Fuel Purchase Maintenance Page</u>	12	5	1	6	22.138 s
67	<u>Fuel Purchase Maintenance Validation Feature</u>	<u>(FANDM-77) Validation of EDIT on Fuel Purchase Maintenance Page</u>	10	5	1	4	47.686 s
68	<u>Fuel Purchase Maintenance Validation Feature</u>	<u>(FANDM-77) Validation of REPORT on Fuel Purchase Maintenance Page when Tractor ID is selected</u>	9	9	0	0	47.750 s

* The feature name and/or scenario name has been cropped to fit in the available space.

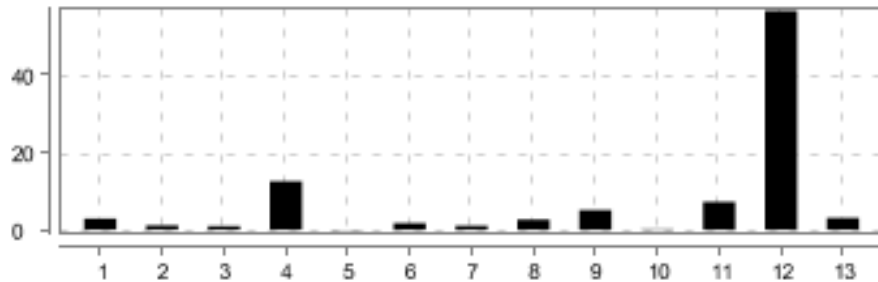
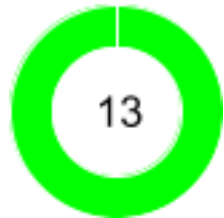


#	Feature Name	Scenario Name	T	P	F	S	Duration
69	<u>Fuel Purchase Maintenance Validation Feature</u>	<u>(FANDM-77) Validation of REPORT on Fuel Purchase Maintenance Page when IFTA is selected</u>	9	9	0	0	45.598 s

AAR Agent Management File Process Feature

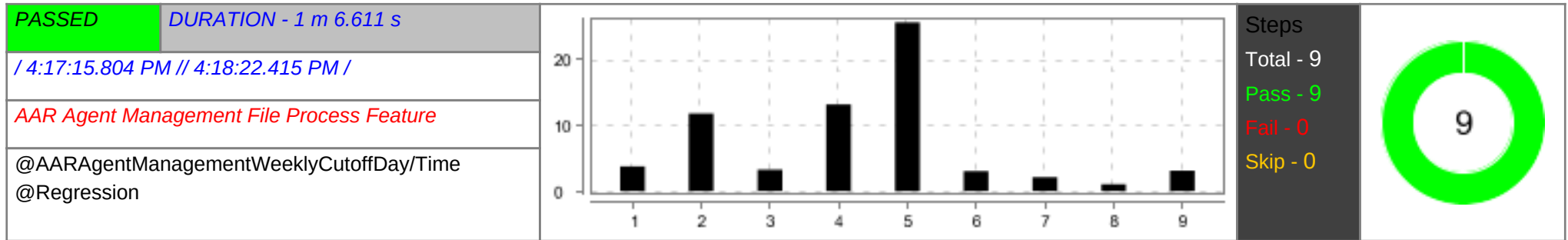
FAILED	DURATION - 22 m 48.889 s	Scenarios		Steps	
/ 4:15:40.798 PM // 4:38:29.687 PM /		Total - 6		Total - 62	
		Pass - 4		Pass - 50	
		Fail - 2		Fail - 2	
		Skip - 0		Skip - 10	

Validate AAR Agent Management File in Launch Environment

<div>PASSED</div>	<div>DURATION - 1 m 34.947 s</div>	<div></div>	<div>Steps</div> <div>Total - 13</div> <div>Pass - 13</div> <div>Fail - 0</div> <div>Skip - 0</div>	<div></div>
<div>/ 4:15:40.810 PM // 4:17:15.757 PM /</div>				
<div>AAR Agent Management File Process Feature</div>				
<div>@AARAgentManagementFile @Regression</div>				

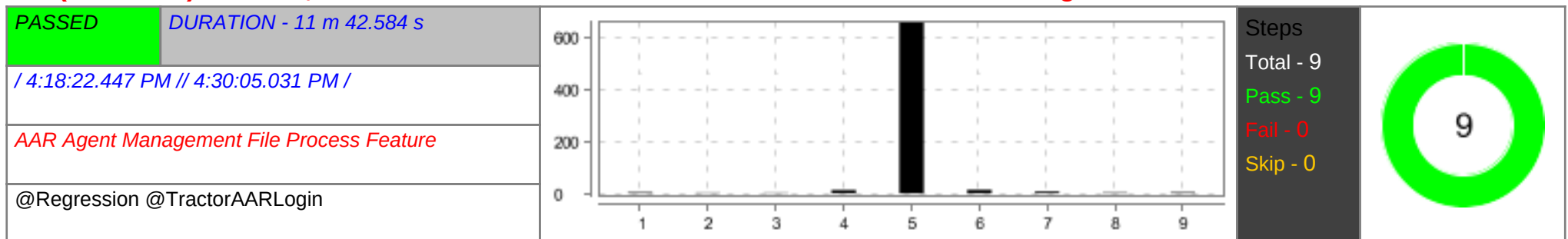
#	Step / Hook Details	Status	Duration
1	Given Run Test for "ebhstaging" on Browser "chrome" and Enter the url for EBH	PASSED	2.876 s
2	And Login to the Agents Portal with username "SmritiTest" and password "Legendary@1"	PASSED	1.102 s
3	And Navigate to the Corporate Page on Main Menu and to the Settlements page	PASSED	0.905 s
4	And Navigate to the AAR Agent Management File page	PASSED	12.521 s
5	And Click on Search Icon on Agent Code	PASSED	0.096 s
6	And Get the details of Agent Code as "ANC"	PASSED	1.704 s
7	And Validate the records returned for AAR Agent Management with Database Record "ebhstaging" and "[EBH].[dbo].[usp_GetAARagentManagementDetailInfo]" "ANC"	PASSED	0.996 s
8	And Click on edit on Action field	PASSED	2.604 s
9	And Validate you are on AAR Agent Management Detail Page	PASSED	5.079 s
10	And Validate Agent Code and Vendor Code	PASSED	0.158 s
11	And Click on Cancel	PASSED	7.218 s
12	And Validate the records returned for Active Agents not Assigned with Database Record "ebhstaging" and "[EBH].[dbo].[usp_GetAARagentManagementData]" "ANC"	PASSED	56.589 s
13	Then Close all open Browsers	PASSED	3.074 s

Validate records selecting CUTOFF DAY/TIME in AAR Agent Management Table



#	Step / Hook Details	Status	Duration
1	Given Run Test for "ebhlaunch" on Browser "chrome" and Enter the url for EBH	PASSED	3.734 s
2	And Login to the Agents Portal with username "SMRITIDHUNGANA" and password "Legendary@1"	PASSED	11.734 s
3	And Navigate to the Corporate Page on Main Menu and to the Settlements page	PASSED	3.225 s
4	And Navigate to the AAR Agent Management File page	PASSED	13.130 s
5	And Click on Search Icon on Weekly Cutoff Day as "WEDNESDAY"	PASSED	25.531 s
6	And Click on Search Icon on Weekly Cutoff Time as "06:00 AM"	PASSED	3.023 s
7	And Get the details based on Weekly Cutoff Day and Time on AAR Agent Management	PASSED	2.111 s
8	And Validate Records Returned with Database Setting Table "ebhlaunch" and "[EBHLaunch].[dbo].[AGENT_SETTLEMENT_INFO]" "WEDNESDAY" "06:00 AM"	PASSED	1.045 s
9	Then Close all open Browsers	PASSED	3.074 s

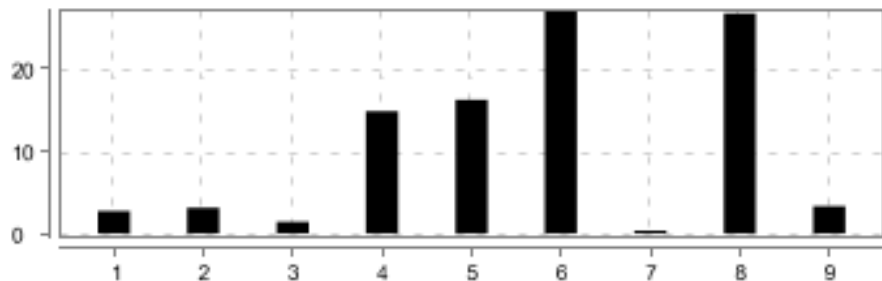

(SET-2479) Validate, Addition of AGENT_STL_TRAC_AAR for AAR Tractor Assignment



#	Step / Hook Details	Status	Duration
1	Given Run Test for "ebhstaging" on Browser "chrome" and Enter the url for EBH	PASSED	3.826 s
2	And Login to the Agents Portal with username "SmritiTest" and password "Legendary@1"	PASSED	2.166 s

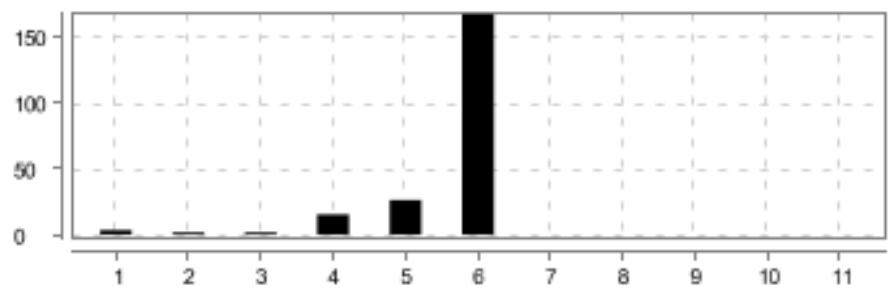
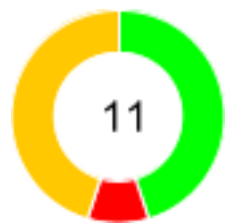
#	Step / Hook Details	Status	Duration
3	And Navigate to the Corporate Page on Main Menu and to the Settlements page	PASSED	1.953 s
4	And Navigate to the AAR Agent Management File page	PASSED	12.641 s
5	And Confirm Tractor AAR Login column is displayed and the data represented in the Tractor AAR Login is correct by running the following SQL "ebhstaging" and "[EBH].[dbo].[AGENT_SETTLEMENT_INFO]"	PASSED	10 m 54.433 s
6	And Select Tractor AAR Login Agent Code "SAV" and Click on Edit	PASSED	13.926 s
7	And Upon Edit, Confirm Tractor AAR Login column is displayed, Confirm Tractor AAR Login is not blank, Verify Information to the right of the Tractor AAR Login Dropdown when selected	PASSED	7.164 s
8	And Confirm choices for Tractor AAR Login display an intuitive drop down and contains the following data Run SQL "ebhstaging" and "[EBH].[dbo].[AGENT_SETTLEMENT_INFO]"	PASSED	2.652 s
9	Then Close all open Browsers	PASSED	3.820 s

(SET-2479) No-one else is currently settling agent, Tractor AAR Login

PASSED	DURATION - 1 m 35.759 s		Steps Total - 9 Pass - 9 Fail - 0 Skip - 0	
/ 4:30:05.047 PM // 4:31:40.806 PM /				
AAR Agent Management File Process Feature				
@TractorAARLoginNoOnelsCurrentlySettling @Regression				

#	Step / Hook Details	Status	Duration
1	Given Run Test for "ebhstaging" on Browser "chrome" and Enter the url for EBH	PASSED	2.746 s
2	And Login to the Agents Portal with username "SmritiTest" and password "Legendary@1"	PASSED	3.131 s
3	And Navigate to the Corporate Page on Main Menu and to the Settlements page	PASSED	1.426 s
4	And Navigate to the AAR Agent Management File page	PASSED	14.849 s
5	And Select Tractor AAR Login Agent Code "AWG" and Click on Edit	PASSED	16.232 s
6	And TEST No-one else is currently settling agent, Update Tractor AAR Login "SMRITITEST", click Save	PASSED	26.962 s
7	And Upon Adding or Updating Tractor AAR Login, ensure no-one else is settling this agent, regardless if the agent is verified or not, Run the SQL "ebhstaging" "[EBH].[dbo].[TRACTOR_SETTLING_TABLE]" "AWG" "[EBH].[dbo].[AGENT_SETTLEMENT_INFO]" and update TRACTOR_SETTLING_AGENT_CODE with the Agent Code you are testing with	PASSED	0.377 s
8	And Revert Tractor AAR assignment back to original assignment "TESTTINA1"	PASSED	26.724 s
9	Then Close all open Browsers	PASSED	3.308 s

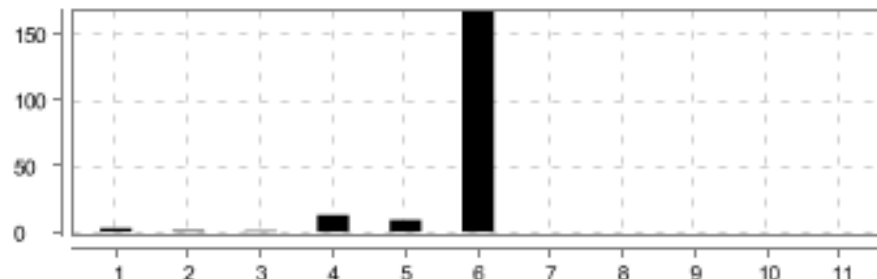
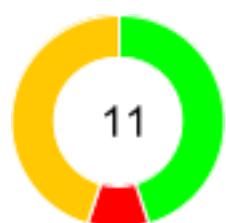
(SET-2479) Another AAR is settling the agent, the AGENT is VERIFIED

<div>FAILED</div> <div>DURATION - 3 m 35.842 s</div>		<div>Steps</div> <div>Total - 11</div> <div>Pass - 5</div> <div>Fail - 1</div> <div>Skip - 5</div>	
<div>/ 4:31:40.846 PM // 4:35:16.688 PM /</div>			
<div>AAR Agent Management File Process Feature</div>			
<div>@Regression</div> <div>@TractorAARLoginAnotherAARisSettlingTheAgentVerified</div>			

#	Step / Hook Details	Status	Duration
1	Given Run Test for "ebhstaging" on Browser "chrome" and Enter the url for EBH	PASSED	3.428 s
2	And Login to the Agents Portal with username "SmritiTest" and password "Legendary@1"	PASSED	1.672 s
3	And Navigate to the Corporate Page on Main Menu and to the Settlements page	PASSED	1.864 s
4	And Navigate to the AAR Agent Management File page	PASSED	15.489 s
5	And Select Tractor AAR Login Agent Code "SAV" and Click on Edit	PASSED	26.394 s
6	And TEST Another AAR is settling the agent, the AGENT is VERIFIED, Update Tractor AAR Login "SMRITITEST", click Save, Select No	FAILED	2 m 46.990 s
	org.openqa.selenium.NoSuchElementException: no such element: Unable to locate element: {"method":"xpath","selector":"//*[@id="btnNo"]"} (Session info: chrome=105.0.5195.102) For documentation on this error, please visit: http://seleniumhq.org/exceptions/no_such_element.html Build info: version: '3.11.0', revision: 'e59c9b3', time: '2018-03-11T20:26:55.152Z' System info: host: 'SCH-ITLT-50', ip: '192.168.0.20', os.name: 'Windows 10', os.arch: 'amd64', os.version: '10.0', java.version: '1.8.0_311' Driver info: org.openqa.selenium.chrome.ChromeDriver Capabilities {acceptInsecureCerts: false, browserName: chrome, browserVersion: 105.0.5195.102, chrome: {chromedriverVersion: 105.0.5195.52 (412c95e51883..., userDataDir: C:\Users\SMRITI~1\AppData\Local..., goog:chromeOptions: {debuggerAddress: localhost:62323}, javascriptEnabled: true, networkConnectionEnabled: false, pageLoadStrategy: normal, platform: WINDOWS, platformName: WINDOWS, proxy: Proxy(), setWindowRect: true, strictFileInteractability: false, timeouts: {implicit: 0, pageLoad: 300000, script: 30000}, unhandledPromptBehavior: dismiss and notify, webauthn:extension:credBlob: true, webauthn:extension:largeBlob: true, webauthn:virtualAuthenticators: true} Session ID: 37669bf7c3085f52a5dee17f953e4b25 *** Element info: {Using=xpath, value=//*[@id="btnNo"]} at sun.reflect.NativeConstructorAccessorImpl.newInstance0(Native Method) at sun.reflect.NativeConstructorAccessorImpl.newInstance(NativeConstructorAccessorImpl.java:62) at sun.reflect.DelegatingConstructorAccessorImpl.newInstance(DelegatingConstructorAccessorImpl.java:45) at java.lang.reflect.Constructor.newInstance(Constructor.java:423) at org.openqa.selenium.remote.http.W3CHttpResponseCodec.createException(W3CHttpResponseCodec.java:187) at org.openqa.selenium.remote.http.W3CHttpResponseCodec.decode(W3CHttpResponseCodec.java:122) at org.openqa.selenium.remote.http.W3CHttpResponseCodec.decode(W3CHttpResponseCodec.java:49) at org.openqa.selenium.remote.HttpCommandExecutor.execute(HttpCommandExecutor.java:158) at org.openqa.selenium.remote.service.DriverCommandExecutor.execute(DriverCommandExecutor.java:83) at org.openqa.selenium.remote.RemoteWebDriver.execute(RemoteWebDriver.java:545) at org.openqa.selenium.remote.RemoteWebDriver.findElement(RemoteWebDriver.java:319)		

#	Step / Hook Details	Status	Duration
	<pre> at org.openqa.selenium.remote.RemoteWebDriver.findElementByXPath(RemoteWebDriver.java:421) at org.openqa.selenium.By\$ByXPath.findElement(By.java:361) at org.openqa.selenium.remote.RemoteWebDriver.findElement(RemoteWebDriver.java:311) at stepDefinitions.AgentSettlingStepDef. test_another_aar_is_settling_the_agent_the_AGENT_is_verified_or_not_update_tractor_aar_login_click_save_Select_No(AgentSettlingStepDef.java:5343) at ?.TEST Another AAR is settling the agent, the AGENT is VERIFIED, Update Tractor AAR Login "SMRITITEST", click Save, Select No(file:///C:/Users/Smriti%20Dhugana/Documents/AP-RegressionSmritiBranchFORjenkins/src/test/resources/featureFiles/AARAgentManagementFile.feature:175) * Not displayable characters are replaced by '?'. </pre>		
7	And Upon Adding or Updating Tractor AAR Login, ensure no-one else is settling this agent, the agent is verified, Run SQL "ebhstaging" "[EBH].[dbo].[TRACTOR_SETTLING_TABLE]" "SAV" "[EBH].[dbo].[AGENT_SETTLEMENT_INFO]"	SKIPPED	0.001 s
8	And TEST Another AAR is settling the agent, the AGENT is VERIFIED, Update Tractor AAR Login "SMRITITEST", click Save, Select Yes	SKIPPED	0.001 s
9	And Upon Adding or Updating Tractor AAR Login, ensure no-one else is settling this agent, the agent is verified, Run SQL "ebhstaging" "[EBH].[dbo].[TRACTOR_SETTLING_TABLE]" "SAV" "[EBH].[dbo].[AGENT_SETTLEMENT_INFO]"	SKIPPED	0.000 s
10	And Revert Tractor AAR Assignment back to original assignment "TESTTINA1"	SKIPPED	0.000 s
11	Then Close all open Browsers	SKIPPED	0.001 s

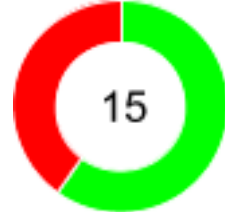

(SET-2479) Another AAR is settling the agent, the AGENT is NOT VERIFIED

FAILED		DURATION - 3 m 12.975 s			<div>Steps</div> <div>Total - 11</div> <div>Pass - 5</div> <div>Fail - 1</div> <div>Skip - 5</div>	
/ 4:35:16.712 PM // 4:38:29.687 PM /						
AAR Agent Management File Process Feature						
@TractorAARLoginAnotherAARisSettlingTheAgentNOT-Verified @Regression						

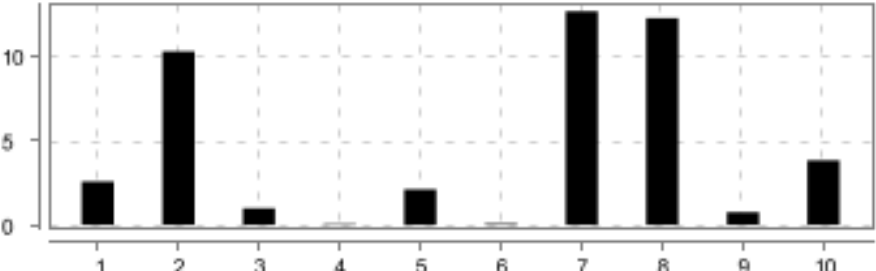
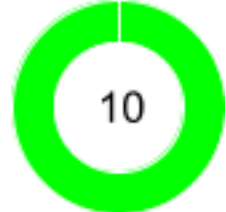
#	Step / Hook Details	Status	Duration
1	Given Run Test for "ebhstaging" on Browser "chrome" and Enter the url for EBH	PASSED	2.683 s
2	And Login to the Agents Portal with username "SmritiTest" and password "Legendary@1"	PASSED	1.059 s
3	And Navigate to the Corporate Page on Main Menu and to the Settlements page	PASSED	0.886 s
4	And Navigate to the AAR Agent Management File page	PASSED	12.571 s
5	And Select Tractor AAR Login Agent Code "BCO" and Click on Edit	PASSED	9.013 s
6	And TEST Another AAR is settling, the agent is not verified, Update Tractor AAR Login "SMRITITEST", click Save, Select No	FAILED	2 m 46.760 s

#	Step / Hook Details	Status	Duration
	<p>org.openqa.selenium.NoSuchElementException: no such element: Unable to locate element: {"method":"xpath","selector":"//*[@id="btnNo"]"} (Session info: chrome=105.0.5195.102) For documentation on this error, please visit: http://seleniumhq.org/exceptions/no_such_element.html Build info: version: '3.11.0', revision: 'e59c9b3', time: '2018-03-11T20:26:55.152Z' System info: host: 'SCH-ITLT-50', ip: '192.168.0.20', os.name: 'Windows 10', os.arch: 'amd64', os.version: '10.0', java.version: '1.8.0_311' Driver info: org.openqa.selenium.chrome.ChromeDriver Capabilities {acceptInsecureCerts: false, browserName: chrome, browserVersion: 105.0.5195.102, chrome: {chromedriverVersion: 105.0.5195.52 (412c95e51883..., userDataDir: C:\Users\SMRITI~1\AppData\Local..., goog:chromeOptions: {debuggerAddress: localhost:62475}, javascriptEnabled: true, networkConnectionEnabled: false, pageLoadStrategy: normal, platform: WINDOWS, platformName: WINDOWS, proxy: Proxy(), setWindowRect: true, strictFileInteractability: false, timeouts: {implicit: 0, pageLoad: 300000, script: 300000}, unhandledPromptBehavior: dismiss and notify, webauthn:extension:credBlob: true, webauthn:extension:largeBlob: true, webauthn:virtualAuthenticators: true} Session ID: ea8775ba01def5c343fe15fb2dcf66a0 *** Element info: {Using=xpath, value=//*[@id="btnNo"]}</p> <p>at sun.reflect.NativeConstructorAccessorImpl.newInstance0(Native Method) at sun.reflect.NativeConstructorAccessorImpl.newInstance(NativeConstructorAccessorImpl.java:62) at sun.reflect.DelegatingConstructorAccessorImpl.newInstance(DelegatingConstructorAccessorImpl.java:45) at java.lang.reflect.Constructor.newInstance(Constructor.java:423) at org.openqa.selenium.remote.http.W3CHttpResponseCodec.createException(W3CHttpResponseCodec.java:187) at org.openqa.selenium.remote.http.W3CHttpResponseCodec.decode(W3CHttpResponseCodec.java:122) at org.openqa.selenium.remote.http.W3CHttpResponseCodec.decode(W3CHttpResponseCodec.java:49) at org.openqa.selenium.remote.HttpCommandExecutor.execute(HttpCommandExecutor.java:158) at org.openqa.selenium.remote.service.DriverCommandExecutor.execute(DriverCommandExecutor.java:83) at org.openqa.selenium.remote.RemoteWebDriver.execute(RemoteWebDriver.java:545) at org.openqa.selenium.remote.RemoteWebDriver.findElement(RemoteWebDriver.java:319) at org.openqa.selenium.remote.RemoteWebDriver.findElementByXPath(RemoteWebDriver.java:421) at org.openqa.selenium.By\$ByXPath.findElement(By.java:361) at org.openqa.selenium.remote.RemoteWebDriver.findElement(RemoteWebDriver.java:311) at stepDefinitions.AgentSettlingStepDef. test_another_aar_is_settling_the_agent_is_not_verified_update_tractor_aar_login_click_save_select_no(AgentSettlingStepDef.java:5604) at ?.TEST Another AAR is settling, the agent is not verified, Update Tractor AAR Login "SMRITITEST", click Save, Select No(file:///C:/Users/Smriti%20Dhugana/Documents/AP-Regression/smritiBranchFORjenkins/src/test/resources/featureFiles/AARAgentManagementFile.feature:194) * Not displayable characters are replaced by '?'. </p>		
7	And Upon Adding or Updating Tractor AAR Login, ensure no-one else is settling this agent, the agent is not verified, Run SQL "ebhstaging" "[EBH].[dbo].[TRACTOR_SETTLING_TABLE]" "BCO" "[EBH].[dbo].[AGENT_SETTLEMENT_INFO]"	SKIPPED	0.001 s
8	And TEST Another AAR is settling, the agent is not verified, Update Tractor AAR Login "SMRITITEST", click Save, Select Yes	SKIPPED	0.000 s
9	And Upon Adding or Updating Tractor AAR Login, ensure no-one else is settling this agent, the agent is not verified, Run SQL "ebhstaging" "[EBH].[dbo].[TRACTOR_SETTLING_TABLE]" "BCO" "[EBH].[dbo].[AGENT_SETTLEMENT_INFO]"	SKIPPED	0.000 s
10	And Revert Tractor AAR Assignment back to original assignment "TESTTINA1"	SKIPPED	0.000 s
11	Then Close all open Browsers	SKIPPED	0.000 s

Agent Settlement Adjustments Process Feature

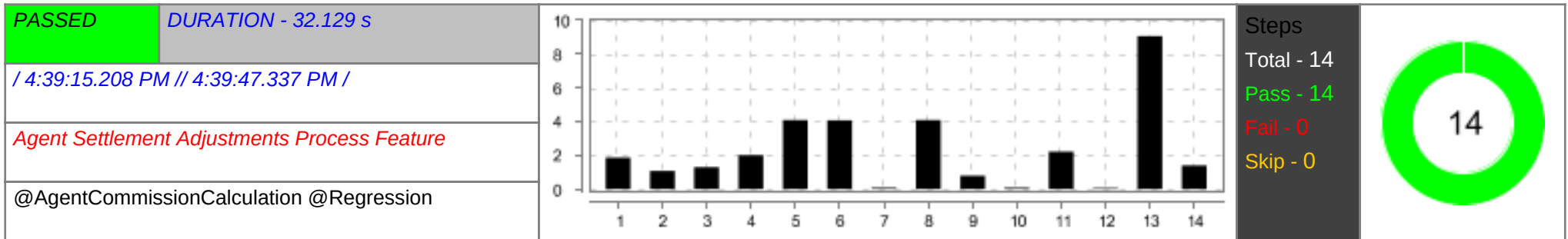
FAILED	DURATION - 45 m 19.637 s	Scenarios Total - 15 Pass - 9 Fail - 6 Skip - 0		Steps Total - 223 Pass - 180 Fail - 6 Skip - 37	
/ 4:38:29.709 PM // 5:23:49.346 PM /					

Validate Agent Commission Maintenance in Launch Environment

<div>PASSED</div> <div>DURATION - 45.479 s</div>		<div>Steps</div> <div>Total - 10</div> <div>Pass - 10</div> <div>Fail - 0</div> <div>Skip - 0</div>	
/ 4:38:29.709 PM // 4:39:15.188 PM /			
Agent Settlement Adjustments Process Feature			
@AgentCommissionMaintenance @Regression			

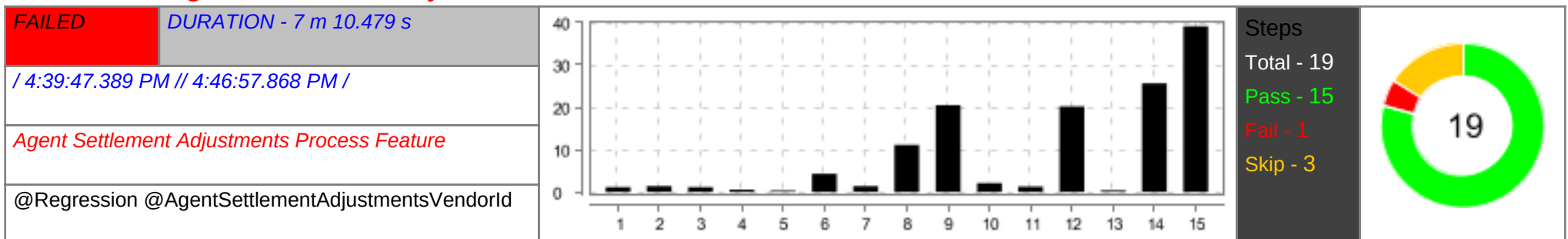
#	Step / Hook Details	Status	Duration
1	Given Run Test for "ebhlaunch" on Browser "chrome" and Enter the url for EBH	PASSED	2.561 s
2	And Login to the Agents Portal with username "SMRITIDHUNGANA" and password "Legendary@1"	PASSED	10.255 s
3	And Navigate to the Corporate Page on Main Menu and to the Settlements page	PASSED	0.985 s
4	And Navigate to the Agent Commission Maintenance page	PASSED	0.068 s
5	And Popup Menu arises insert password "ecomat"	PASSED	2.112 s
6	And Click on ok btn	PASSED	0.076 s
7	And Enter Agent/Location Code as "YNN" and click	PASSED	12.622 s
8	And Validate Agent Code Description and Agent is active	PASSED	12.221 s
9	And Validate Assert Values On Agent Commission Maintenance with Database Record "ebhlaunch" and "[EBHLaunch].[dbo].[usp_GetAgentCommissionDetails]" "YNN" "DCC Daily Chas Chrg DCC RESIDUAL" "BR BROKER COMMISSION BR ALL SPLIT" "YARD Yard Pull YARD NET"	PASSED	0.757 s
10	Then Close all open Browsers	PASSED	3.817 s

Validate Agent Commission Calculation in Launch Environment



#	Step / Hook Details	Status	Duration
1	Given Run Test for "ebhlaunch" on Browser "chrome" and Enter the url for EBH	PASSED	1.863 s
2	And Login to the Agents Portal with username "SMRITIDHUNGANA" and password "Legendary@1"	PASSED	1.069 s
3	And Navigate to the Corporate Page on Main Menu and to the Settlements page	PASSED	1.290 s
4	And Navigate to Agent Commission Calculation	PASSED	1.999 s
5	And Validate you are on Agent Commission Calculation page	PASSED	4.077 s
6	And Enter Pro Number as "CVA193110"	PASSED	4.073 s
7	And Click on Calculate Commission	PASSED	0.080 s
8	And Validate Vendor Code and Total Commission	PASSED	4.084 s
9	And Validate the records returned on Agent Commission Calculation with Database Record "ebhlaunch" and "[EBHLaunch].[dbo].[usp_GetAgentCommissionFinal]" "CVA" "193110"	PASSED	0.784 s
10	And Click on Display Matrix	PASSED	0.083 s
11	And Popup Menu arises insert password "ecomat"	PASSED	2.205 s
12	And Click on Ok button	PASSED	0.065 s
13	And Validate Primary Vendor Name and Primary Vendor Code	PASSED	9.048 s
14	Then Close all open Browsers	PASSED	1.402 s

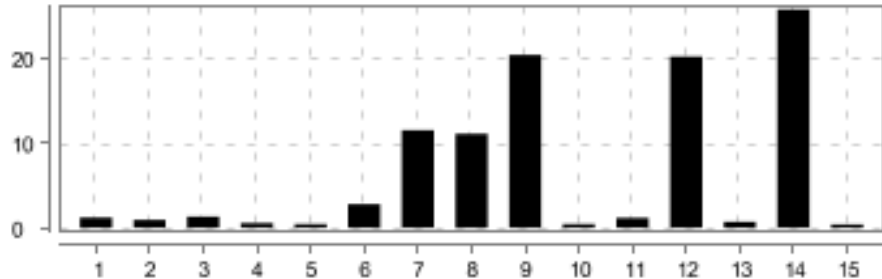
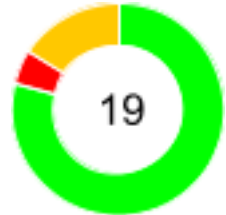
Validate Agent Settlement Adjustments with VendorID in Launch Environment



#	Step / Hook Details	Status	Duration
1	Given Run Test for "ebhlaunch" on Browser "chrome" for EBH Agent Settlement Adjustments	PASSED	1.153 s
2	And Enter the url for EBH Agent Settlement Adjustments	PASSED	1.358 s
3	And Login to the Agents Portal with username "SMRITIDHUNGANA" and password "Legendary@1" for EBH Agent Settlement Adjustments	PASSED	1.111 s
4	And Navigate to the Corporate Page on Main Menu for Agent Settlement Adjustments	PASSED	0.532 s
5	And Navigate to the Settlements page for Agent Settlement Adjustments	PASSED	0.312 s
6	And Navigate to Agent Settlement Adjustments	PASSED	4.262 s
7	And Enter Vendor ID as "9859" and click	PASSED	1.359 s
8	And Validate VendorID, Vendor Code Description of "9859"	PASSED	11.109 s
9	And Click on Recurring Only and Validate Total Records Returned and Total Record	PASSED	20.482 s
10	And Validate Total Records Returned on Recurring Only with Database Record "ebhlaunch" and "[EBHLaunch].[dbo].[usp_GetVendorCodeDetails]" "9859"	PASSED	2.066 s
11	And Validate Pay Code contains ES and ME	PASSED	1.228 s
12	And Click on EFS and Validate total records Returned	PASSED	20.175 s
13	And Validate Total Records Returned on EFS with Database Record "ebhlaunch" and "[EBHLaunch].[dbo].[usp_GetVendorCodeDetails]" "9859"	PASSED	0.336 s
14	And Click on Include Complete and Validate total records Returned	PASSED	25.654 s
15	And Validate Total Records Returned on Include Complete with Database Record "ebhlaunch" and "[EBHLaunch].[dbo].[usp_GetVendorCodeDetails]" "9859"	PASSED	39.116 s
16	And Click on View on Action column at first org.openqa.selenium.NoSuchElementException: no such element: Unable to locate element: {"method":"xpath","selector":"//*[@id="Divpopup"]/div/div[1]/strong/i"} (Session info: chrome=105.0.5195.102) For documentation on this error, please visit: http://seleniumhq.org/exceptions/no_such_element.html Build info: version: '3.11.0', revision: 'e59cfb3', time: '2018-03-11T20:26:55.152Z' System info: host: 'SCH-ITLT-50', ip: '192.168.0.20', os.name: 'Windows 10', os.arch: 'amd64', os.version: '10.0', java.version: '1.8.0_311' Driver info: org.openqa.selenium.chrome.ChromeDriver Capabilities {acceptInsecureCerts: false, browserName: chrome, browserVersion: 105.0.5195.102, chrome: {chromedriverVersion: 105.0.5195.52 (412c95e51883..., userDataDir: C:\Users\SMRITI~1\AppData\Local..., goog:chromeOptions: {debuggerAddress: localhost:62703}, javascriptEnabled: true, networkConnectionEnabled: false, pageLoadStrategy: normal, platform: WINDOWS, platformName: WINDOWS, proxy: Proxy(), setWindowRect: true, strictFileInteractability: false, timeouts: {implicit: 0, pageLoad: 300000, script: 30000}, unhandledPromptBehavior: dismiss and notify, webauthn:extension:credBlob: true, webauthn:extension:largeBlob: true, webauthn:virtualAuthenticators: true} Session ID: 7bdbb98872d366b859bd161189c47fe7 *** Element info: {Using=xpath, value=//*[@id="Divpopup"]/div/div[1]/strong/i} at sun.reflect.NativeConstructorAccessorImpl.newInstance0(Native Method) at sun.reflect.NativeConstructorAccessorImpl.newInstance(NativeConstructorAccessorImpl.java:62) at sun.reflect.DelegatingConstructorAccessorImpl.newInstance(DelegatingConstructorAccessorImpl.java:45) at java.lang.reflect.Constructor.newInstance(Constructor.java:423) at org.openqa.selenium.remote.http.W3CHttpResponseCodec.createException(W3CHttpResponseCodec.java:187) at org.openqa.selenium.remote.http.W3CHttpResponseCodec.decode(W3CHttpResponseCodec.java:122)	FAILED	5 m 0.224 s

#	Step / Hook Details	Status	Duration
	<pre> at org.openqa.selenium.remote.http.W3CHttpResponseCodec.decode(W3CHttpResponseCodec.java:49) at org.openqa.selenium.remote.HttpCommandExecutor.execute(HttpCommandExecutor.java:158) at org.openqa.selenium.remote.service.DriverCommandExecutor.execute(DriverCommandExecutor.java:83) at org.openqa.selenium.remote.RemoteWebDriver.execute(RemoteWebDriver.java:545) at org.openqa.selenium.remote.RemoteWebDriver.findElement(RemoteWebDriver.java:319) at org.openqa.selenium.remote.RemoteWebDriver.findElementByXPath(RemoteWebDriver.java:421) at org.openqa.selenium.By\$ByXPath.findElement(By.java:361) at org.openqa.selenium.remote.RemoteWebDriver.findElement(RemoteWebDriver.java:311) at stepDefinitions.AgentSettlementAdjustmentsStepDef.Click_on_View_on_Action_column_at_first(AgentSettlementAdjustmentsStepDef.java:489) at ?.Click on View on Action column at first(file:///C:/Users/Smriti%20Dhugana/Documents/AP-RegressionSmritiBranchFORjenkins/src/test/resources/featureFiles/AgentSettlementAdjustments.feature:21) * Not displayable characters are replaced by '?'. </pre>		
17	And Validate Vendor Code	SKIPPED	0.000 s
18	And Click on crossIconPopup	SKIPPED	0.000 s
19	Then Close all open Browsers on EBH for Agent Settlement Adjustments	SKIPPED	0.000 s

Validate Agent Settlement Adjustments with AgentCode in Launch Environment

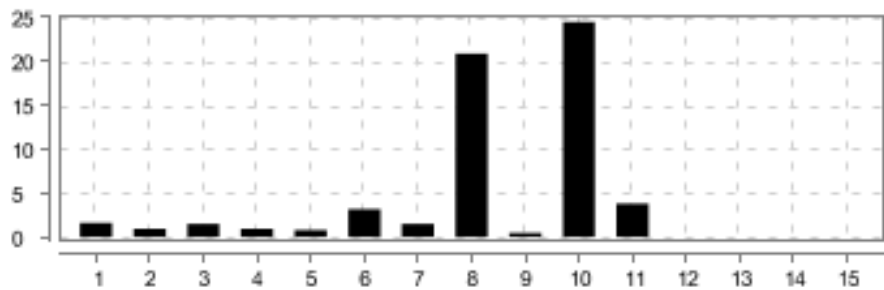
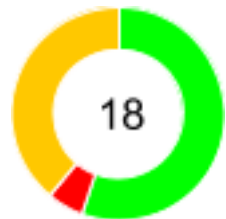
FAILED		DURATION - 6 m 38.931 s			<div>Steps</div> <div>Total - 19</div> <div>Pass - 15</div> <div>Fail - 1</div> <div>Skip - 3</div>	
/ 4:46:57.880 PM // 4:53:36.811 PM /						
Agent Settlement Adjustments Process Feature						
@AgentSettlementAdjustmentsAgentCode @Regression						

#	Step / Hook Details	Status	Duration
1	Given Run Test for "ebhlaunch" on Browser "chrome" for EBH Agent Settlement Adjustments	PASSED	1.193 s
2	And Enter the url for EBH Agent Settlement Adjustments	PASSED	0.937 s
3	And Login to the Agents Portal with username "SMRITIDHUNGANA" and password "Legendary@1" for EBH Agent Settlement Adjustments	PASSED	1.333 s
4	And Navigate to the Corporate Page on Main Menu for Agent Settlement Adjustments	PASSED	0.563 s
5	And Navigate to the Settlements page for Agent Settlement Adjustments	PASSED	0.412 s
6	And Navigate to Agent Settlement Adjustments	PASSED	2.795 s
7	And Enter Agent Code as "YNN" and click	PASSED	11.512 s

#	Step / Hook Details	Status	Duration
8	And Validate VendorID, Vendor Code Description of "YNN"	PASSED	11.078 s
9	And Click on Recurring Only and Validate Total Records Returned and Total Record	PASSED	20.380 s
10	And Validate Total Records Returned for Agent Code on Recurring Only with Database Record "ebhlaunch" and "[EBHLaunch].[dbo].[usp_GetVendorCodeDetails]" "10008" "YNN"	PASSED	0.441 s
11	And Validate Pay Code contains ES and ME	PASSED	1.157 s
12	And Click on EFS and Validate total records Returned	PASSED	20.189 s
13	And Validate Total Records Returned for Agent Code on EFS with Database Record "ebhlaunch" and "[EBHLaunch].[dbo].[usp_GetVendorCodeDetails]" "10008" "YNN"	PASSED	0.700 s
14	And Click on Include Complete and Validate total records Returned	PASSED	25.728 s
15	And Validate Total Records Returned for Agent Code on Include Complete with Database Record "ebhlaunch" and "[EBHLaunch].[dbo].[usp_GetVendorCodeDetails]" "10008" "YNN"	PASSED	0.375 s
16	And Click on View on Action column at first	FAILED	5 m 0.133 s
	<div>org.openqa.selenium.NoSuchElementException: no such element: Unable to locate element: {"method":"xpath","selector":"//*[@id="Divpopup"]/div/div[1]/strong/i"} (Session info: chrome=105.0.5195.102) For documentation on this error, please visit: http://seleniumhq.org/exceptions/no_such_element.html Build info: version: '3.11.0', revision: 'e59cfb3', time: '2018-03-11T20:26:55.152Z' System info: host: 'SCH-ITLT-50', ip: '192.168.0.20', os.name: 'Windows 10', os.arch: 'amd64', os.version: '10.0', java.version: '1.8.0_311' Driver info: org.openqa.selenium.chrome.ChromeDriver Capabilities {acceptInsecureCerts: false, browserName: chrome, browserVersion: 105.0.5195.102, chrome: {chromedriverVersion: 105.0.5195.52 (412c95e51883..., userDataDir: C:\Users\SMRITI~1\AppDataL..., goog:chromeOptions: {debuggerAddress: localhost:62917}, javascriptEnabled: true, networkConnectionEnabled: false, pageLoadStrategy: normal, platform: WINDOWS, platformName: WINDOWS, proxy: Proxy(), setWindowRect: true, strictFileInteractability: false, timeouts: {implicit: 0, pageLoad: 300000, script: 30000}, unhandledPromptBehavior: dismiss and notify, webauthn:extension:credBlob: true, webauthn:extension:largeBlob: true, webauthn:virtualAuthenticators: true} Session ID: fb3883ab84c2bba03efdd830841a4f16 *** Element info: {Using=xpath, value=//*[@id="Divpopup"]/div/div[1]/strong/i}</div> <div>at sun.reflect.NativeConstructorAccessorImpl.newInstance0(Native Method)</div> <div>at sun.reflect.NativeConstructorAccessorImpl.newInstance(NativeConstructorAccessorImpl.java:62)</div> <div>at sun.reflect.DelegatingConstructorAccessorImpl.newInstance(DelegatingConstructorAccessorImpl.java:45)</div> <div>at java.lang.reflect.Constructor.newInstance(Constructor.java:423)</div> <div>at org.openqa.selenium.remote.http.W3CHttpResponseCodec.createException(W3CHttpResponseCodec.java:187)</div> <div>at org.openqa.selenium.remote.http.W3CHttpResponseCodec.decode(W3CHttpResponseCodec.java:122)</div> <div>at org.openqa.selenium.remote.http.W3CHttpResponseCodec.decode(W3CHttpResponseCodec.java:49)</div> <div>at org.openqa.selenium.remote.HttpCommandExecutor.execute(HttpCommandExecutor.java:158)</div> <div>at org.openqa.selenium.remote.service.DriverCommandExecutor.execute(DriverCommandExecutor.java:83)</div> <div>at org.openqa.selenium.remote.RemoteWebDriver.execute(RemoteWebDriver.java:545)</div> <div>at org.openqa.selenium.remote.RemoteWebDriver.findElement(RemoteWebDriver.java:319)</div> <div>at org.openqa.selenium.remote.RemoteWebDriver.findElementByXPath(RemoteWebDriver.java:421)</div> <div>at org.openqa.selenium.By\$ByXPath.findElement(By.java:361)</div> <div>at org.openqa.selenium.remote.RemoteWebDriver.findElement(RemoteWebDriver.java:311)</div> <div>at stepDefinitions.AgentSettlementAdjustmentsStepDef.Click_on_View_on_Action_column_at_first(AgentSettlementAdjustmentsStepDef.java:489)</div>		

#	Step / Hook Details	Status	Duration
	at ?.Click on View on Action column at first(file:///C:/Users/Smriti%20Dhugana/Documents/AP-RegressionSmritiBranchFORjenkins/src/test/resources/featureFiles/AgentSettlementAdjustments.feature:49) * Not displayable characters are replaced by '?'. 17 And Validate Vendor Code		
17	And Validate Vendor Code	SKIPPED	0.000 s
18	And Click on crossIconPopup	SKIPPED	0.000 s
19	Then Close all open Browsers on EBH for Agent Settlement Adjustments	SKIPPED	0.001 s

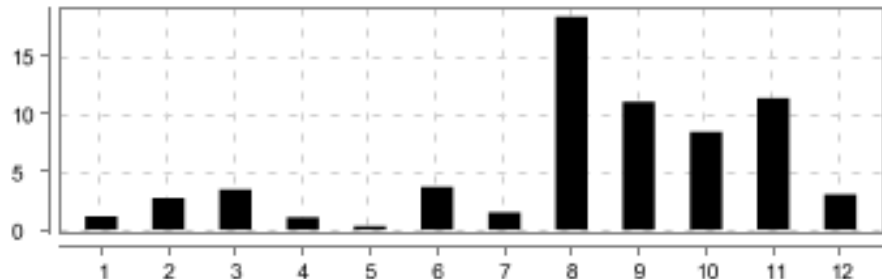

Validate on EDIT - ACTIVE to COMPLETE and back to ACTIVE on Agent Settlement Adjustments in Launch Environment (SET_2255)

FAILED	DURATION - 59.903 s		Steps Total - 18 Pass - 10 Fail - 1 Skip - 7	
/ 4:53:36.827 PM // 4:54:36.730 PM /				
Agent Settlement Adjustments Process Feature				
@Regression @ScenarioActiveCompleteActive				

#	Step / Hook Details	Status	Duration
1	Given Run Test for "ebhlaunch" on Browser "chrome" for EBH Agent Settlement Adjustments	PASSED	1.600 s
2	And Enter the url for EBH Agent Settlement Adjustments	PASSED	0.915 s
3	And Login to the Agents Portal with username "SMRITIDHUNGANA" and password "Legendary@1" for EBH Agent Settlement Adjustments	PASSED	1.493 s
4	And Navigate to the Corporate Page on Main Menu for Agent Settlement Adjustments	PASSED	0.919 s
5	And Navigate to the Settlements page for Agent Settlement Adjustments	PASSED	0.793 s
6	And Navigate to Agent Settlement Adjustments	PASSED	3.157 s
7	And Enter Vendor Code "10000" and Click	PASSED	1.506 s
8	And Get the Records Returned on Agent Settlement Adjustments Table	PASSED	20.853 s
9	And Select the First Edit Button on Action Column	PASSED	0.440 s
10	And Change ACTIVE status to COMPLETE, Select NO Button, Confirm Status remains as ACTIVE "COMPLETE"	PASSED	24.442 s
11	And Validate the Records Returned with Database Record "ebhlaunch" "[EBHLaunch].[dbo].[AGENT_ADJUSTMENTS]" and "10000" "AA"	FAILED	3.781 s
	java.lang.AssertionError: Assertion Failed!! at org.junit.Assert.fail(Assert.java:89)		

#	Step / Hook Details	Status	Duration
	at stepDefinitions.AgentSettlementAdjustmentsStepDef. validate_the_Records_Returned_with_Database_Record_and(AgentSettlementAdjustmentsStepDef.java:987) at ?.Validate the Records Returned with Database Record "ebhlaunch" "[EBHLaunch].[dbo].[AGENT_ADJUSTMENTS]" and "10000" "AA"(file:///C:/Users/Smriti%20Dhugana/Documents/AP-RegressionmrityBranchFORjenkins/src/test/resources/featureFiles/AgentSettlementAdjustments.feature:76) * Not displayable characters are replaced by '?'.		
12	And Select the First Edit Button on Action Column	SKIPPED	0.000 s
13	And Change ACTIVE status to COMPLETE, Select YES Button, Confirm Status changes to COMPLETE "COMPLETE"	SKIPPED	0.000 s
14	And Validate the Records Returned, WHEN ACTIVE TO COMPLETE with Database Record "ebhlaunch" "[EBHLaunch].[dbo].[AGENT_ADJUSTMENTS]" and "10000" "AA"	SKIPPED	0.000 s
15	And Select the First Edit Button on Action Column	SKIPPED	0.000 s
16	And Change COMPLETE status to ACTIVE, Select YES Button, Confirm ACTIVE Status was accepted "ACTIVE"	SKIPPED	0.000 s
17	And Validate the Records Returned with Database Record "ebhlaunch" "[EBHLaunch].[dbo].[AGENT_ADJUSTMENTS]" and "10000" "AA"	SKIPPED	0.000 s
18	Then Close all open Browsers on EBH for Agent Settlement Adjustments	SKIPPED	0.000 s

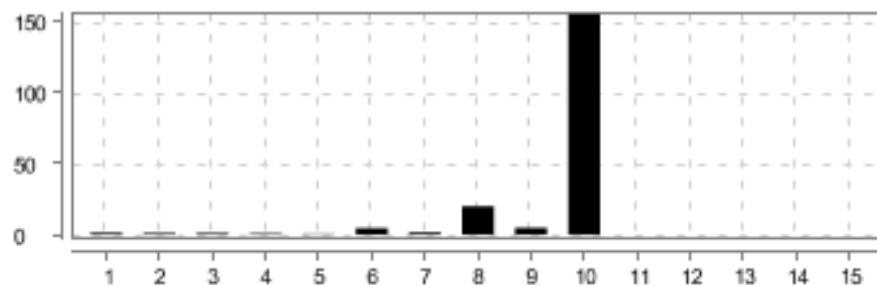
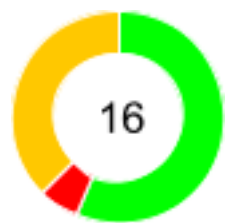
Validate on NEW - START DATE and END DATE on Agent Settlement Adjustments Detail in Launch Environment (SET_2255)

PASSED	DURATION - 1 m 6.150 s		Steps Total - 12 Pass - 12 Fail - 0 Skip - 0	
/ 4:54:36.751 PM // 4:55:42.901 PM /				
Agent Settlement Adjustments Process Feature				
@Regression @ScenarioOnNewDATE				

#	Step / Hook Details	Status	Duration
1	Given Run Test for "ebhlaunch" on Browser "chrome" for EBH Agent Settlement Adjustments	PASSED	1.164 s
2	And Enter the url for EBH Agent Settlement Adjustments	PASSED	2.743 s
3	And Login to the Agents Portal with username "SMRITIDHUNGANA" and password "Legendary@1" for EBH Agent Settlement Adjustments	PASSED	3.458 s
4	And Navigate to the Corporate Page on Main Menu for Agent Settlement Adjustments	PASSED	1.074 s
5	And Navigate to the Settlements page for Agent Settlement Adjustments	PASSED	0.303 s
6	And Navigate to Agent Settlement Adjustments	PASSED	3.701 s

#	Step / Hook Details	Status	Duration
7	And Enter Vendor Code "10000" and Click	PASSED	1.508 s
8	And Select the New Button, Enter required fields "DM" "ACTIVE" "S" "2.50" "BAL"	PASSED	18.354 s
9	And Enter an End Date that is after the Start Date and not in the past, Select the Save button "08/09/2022" "09/28/2022"	PASSED	11.032 s
10	And De-select Recurring Only	PASSED	8.431 s
11	And Validate the Records Returned with Database Record "ebhlaunch" "[EBHLaunch].[dbo].[AGENT_ADJUSTMENTS]" and "10000" "DM" "2022-08-09"	PASSED	11.329 s
12	Then Close all open Browsers on EBH for Agent Settlement Adjustments	PASSED	3.050 s

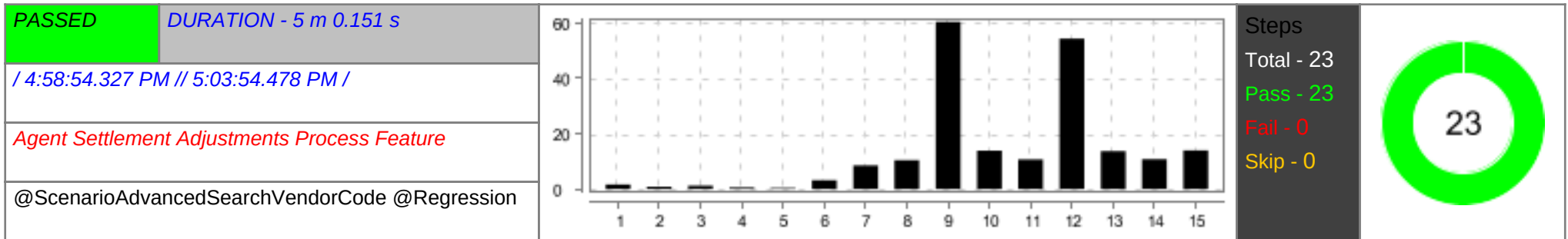
Validate on edit - MAX LIMIT and TOTAL TO DATE on Agent Settlement Adjustments Detail in Launch Environment (SET_2255)

FAILED		DURATION - 3 m 11.383 s			<div>Steps</div> <div>Total - 16</div> <div>Pass - 9</div> <div>Fail - 1</div> <div>Skip - 6</div>	
/ 4:55:42.925 PM // 4:58:54.308 PM /						
Agent Settlement Adjustments Process Feature						
@ScenarioOnEditMaxLimitandTotaltoDate @Regression						

#	Step / Hook Details	Status	Duration
1	Given Run Test for "ebhlaunch" on Browser "chrome" for EBH Agent Settlement Adjustments	PASSED	1.318 s
2	And Enter the url for EBH Agent Settlement Adjustments	PASSED	1.070 s
3	And Login to the Agents Portal with username "SMRITIDHUNGANA" and password "Legendary@1" for EBH Agent Settlement Adjustments	PASSED	1.282 s
4	And Navigate to the Corporate Page on Main Menu for Agent Settlement Adjustments	PASSED	1.003 s
5	And Navigate to the Settlements page for Agent Settlement Adjustments	PASSED	0.556 s
6	And Navigate to Agent Settlement Adjustments	PASSED	4.590 s
7	And Enter Vendor Code "10000" and Click	PASSED	1.599 s
8	And Select the New Button, Enter the required fields "AD" "ACTIVE" "W" "7.00" "BAL"	PASSED	20.090 s
9	And Enter an End Date that is after the Start Date and not in the past "09/02/2022" "12/28/2022"	PASSED	4.872 s
10	And Enter the Max Limit to a value Less Than current Total to Date, Select the Save button "1.50" "2.50"	FAILED	2 m 34.999 s
	org.openqa.selenium.NoSuchElementException: no such element: Unable to locate element: {"method":"xpath","selector":"//*[@id='btnYesAction']"} (Session info: chrome=105.0.5195.102) For documentation on this error, please visit: http://seleniumhq.org/exceptions/no_such_element.html Build info: version: '3.11.0', revision: 'e59cfb3', time: '2018-03-11T20:26:55.152Z'		

#	Step / Hook Details	Status	Duration
	<p>System info: host: 'SCH-ITLT-50', ip: '192.168.0.20', os.name: 'Windows 10', os.arch: 'amd64', os.version: '10.0', java.version: '1.8.0_311' Driver info: org.openqa.selenium.chrome.ChromeDriver Capabilities {acceptInsecureCerts: false, browserName: chrome, browserVersion: 105.0.5195.102, chrome: {chromedriverVersion: 105.0.5195.52 (412c95e51883..., userDataDir: C:\Users\SMRITI~1\AppData\Local\...}, goog:chromeOptions: {debuggerAddress: localhost:63230}, javascriptEnabled: true, networkConnectionEnabled: false, pageLoadStrategy: normal, platform: WINDOWS, platformName: WINDOWS, proxy: Proxy(), setWindowRect: true, strictFileInteractability: false, timeouts: {implicit: 0, pageLoad: 300000, script: 30000}, unhandledPromptBehavior: dismiss and notify, webauthn:extension:credBlob: true, webauthn:extension:largeBlob: true, webauthn:virtualAuthenticators: true} Session ID: 5c6edd39b37a6ec63a876531082be7f2 *** Element info: {Using=xpath, value=//*[@id="btnYesAction"]}</p> <p>at sun.reflect.NativeConstructorAccessorImpl.newInstance0(Native Method) at sun.reflect.NativeConstructorAccessorImpl.newInstance(NativeConstructorAccessorImpl.java:62) at sun.reflect.DelegatingConstructorAccessorImpl.newInstance(DelegatingConstructorAccessorImpl.java:45) at java.lang.reflect.Constructor.newInstance(Constructor.java:423) at org.openqa.selenium.remote.http.W3CHttpResponseCodec.createException(W3CHttpResponseCodec.java:187) at org.openqa.selenium.remote.http.W3CHttpResponseCodec.decode(W3CHttpResponseCodec.java:122) at org.openqa.selenium.remote.http.W3CHttpResponseCodec.decode(W3CHttpResponseCodec.java:49) at org.openqa.selenium.remote.HttpCommandExecutor.execute(HttpCommandExecutor.java:158) at org.openqa.selenium.remote.service.DriverCommandExecutor.execute(DriverCommandExecutor.java:83) at org.openqa.selenium.remote.RemoteWebDriver.execute(RemoteWebDriver.java:545) at org.openqa.selenium.remote.RemoteWebDriver.findElement(RemoteWebDriver.java:319) at org.openqa.selenium.remote.RemoteWebDriver.findElementByXPath(RemoteWebDriver.java:421) at org.openqa.selenium.By\$ByXPath.findElement(By.java:361) at org.openqa.selenium.remote.RemoteWebDriver.findElement(RemoteWebDriver.java:311) at stepDefinitions.AgentSettlementAdjustmentsStepDef. enter_the_Max_Limit_to_a_value_Less_Than_current_Total_to_Date_Select_the_Save_button(AgentSettlementAdjustmentsStepDef. java:1375) at ?.Enter the Max Limit to a value Less Than current Total to Date, Select the Save button "1.50" "2.50"(file:///C:/Users/Smriti%20Dhugana/ Documents/AP-RegressionSmritiBranchFORjenkins/src/test/resources/featureFiles/AgentSettlementAdjustments.feature:123) * Not displayable characters are replaced by '?'. </p>		
11	And Change the Max Limit to a value = Current Total to Date, Select the Save button "3.50"	SKIPPED	0.000 s
12	And Validate the Records Returned when Max Limit is EQUALS TO with Database Record "ebhlaunch" "[EBHLaunch].[dbo].[AGENT_ADJUSTMENTS]" and "10000" "AD" "BAL" "W" "7.00"	SKIPPED	0.000 s
13	And Select the First Edit Button on Action Column on Include Complete again	SKIPPED	0.000 s
14	And Change the Max Limit to a Value Greater Than > current Total to Date, Select the Save button "4.50"	SKIPPED	0.001 s
15	And Validate the Records Returned when Max Limit is GREATER THAN with Database Record "ebhlaunch" "[EBHLaunch].[dbo].[AGENT_ADJUSTMENTS]" and "10000" "AD" "BAL" "W" "7.00"	SKIPPED	0.000 s
16	Then Close all open Browsers on EBH for Agent Settlement Adjustments	SKIPPED	0.000 s

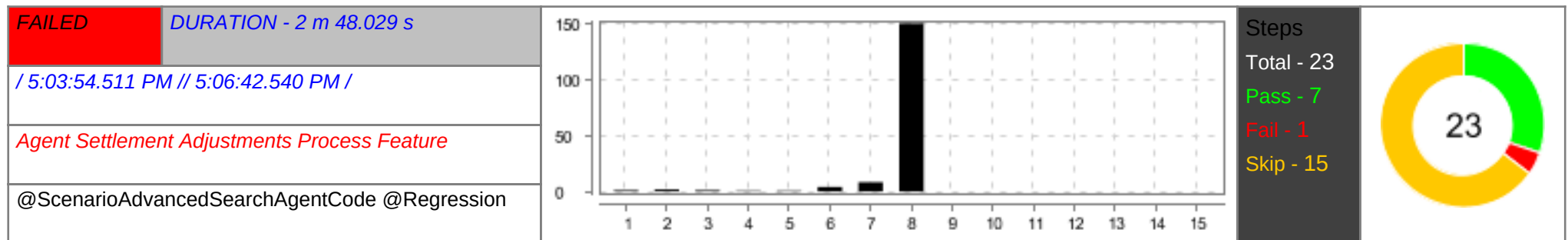
Validate on ADVANDED SEARCH - VENDOR CODE, PAY CODE, ORDER NUMBER in Agent Settlement Adjustments in Launch Environment



#	Step / Hook Details	Status	Duration
1	Given Run Test for "ebhlaunch" on Browser "chrome" for EBH Agent Settlement Adjustments	PASSED	1.600 s
2	And Enter the url for EBH Agent Settlement Adjustments	PASSED	0.838 s
3	And Login to the Agents Portal with username "SMRITIDHUNGANA" and password "Legendary@1" for EBH Agent Settlement Adjustments	PASSED	1.207 s
4	And Navigate to the Corporate Page on Main Menu for Agent Settlement Adjustments	PASSED	0.516 s
5	And Navigate to the Settlements page for Agent Settlement Adjustments	PASSED	0.330 s
6	And Navigate to Agent Settlement Adjustments	PASSED	3.176 s
7	And Select the Advanced Search button	PASSED	8.550 s
8	And Enter Vendor Code "10008" and Click on Search Button	PASSED	10.393 s
9	And Get Records when INCLUDE COMPLETE is SELECTED, Validate the Records Returned with Database Record "ebhlaunch" "[EBHLaunch].[dbo].[AGENT_ADJUSTMENTS]" and "10008"	PASSED	1 m 0.353 s
10	And Get Records when RECURRING ONLY is SELECTED, Validate the Records Returned with Database Record "ebhlaunch" "[EBHLaunch].[dbo].[AGENT_ADJUSTMENTS]" and "10008"	PASSED	13.863 s
11	And Get Records when INCLUDE COMPLETE and RECURRING ONLY both are SELECTED, Validate the Records Returned with Database Record "ebhlaunch" "[EBHLaunch].[dbo].[AGENT_ADJUSTMENTS]" and "10008"	PASSED	10.723 s
12	And Get Records when INCLUDE COMPLETE and RECURRING ONLY both are DE-SELECTED, Validate the Records Returned with Database Record "ebhlaunch" "[EBHLaunch].[dbo].[AGENT_ADJUSTMENTS]" and "10008"	PASSED	54.261 s
13	And Enter Vendor Code, enter Pay Code "DM - PER DIEM/M & R DEDUCTIONS" and Click on Search Button	PASSED	13.680 s
14	And Get Records when INCLUDE COMPLETE is SELECTED, Validate the Records Returned with Database Record "ebhlaunch" "[EBHLaunch].[dbo].[AGENT_ADJUSTMENTS]" and "10008" "DM"	PASSED	10.734 s
15	And Get Records when RECURRING ONLY is SELECTED, Validate the Records Returned for Advanced Search with Database Record "ebhlaunch" "[EBHLaunch].[dbo].[AGENT_ADJUSTMENTS]" and "10008" "DM"	PASSED	13.956 s
16	And Get Records when INCLUDE COMPLETE and RECURRING ONLY both are SELECTED, Validate the Records Returned for Advanced Search with Database Record "ebhlaunch" "[EBHLaunch].[dbo].[AGENT_ADJUSTMENTS]" and "10008" "DM"	PASSED	12.555 s
17	And Get Records when INCLUDE COMPLETE and RECURRING ONLY both are DE-SELECTED, Validate the Records	PASSED	13.629 s

#	Step / Hook Details	Status	Duration
	Returned with Database Record "ebhlaunch" "[EBHLaunch].[dbo].[AGENT_ADJUSTMENTS]" and "10008" "DM"		
18	And Enter Vendor Code, Pay Code and Order Number "YNN123456" and Click on Search Button	PASSED	16.257 s
19	And Get Records when INCLUDE COMPLETE is SELECTED, Validate the Records Returned with Database Record "ebhlaunch" "[EBHLaunch].[dbo].[AGENT_ADJUSTMENTS]" and "10008" "DM" "YNN123456"	PASSED	10.556 s
20	And Get Records when RECURRING ONLY is SELECTED, Validate the Records Returned for Advanced Search with Database Record "ebhlaunch" "[EBHLaunch].[dbo].[AGENT_ADJUSTMENTS]" and "10008" "DM" "YNN123456"	PASSED	13.570 s
21	And Get Records when INCLUDE COMPLETE and RECURRING ONLY both are SELECTED, Validate the Records Returned for Advanced Search with Database Record "ebhlaunch" "[EBHLaunch].[dbo].[AGENT_ADJUSTMENTS]" and "10008" "DM" "YNN123456"	PASSED	12.608 s
22	And Get Records when INCLUDE COMPLETE and RECURRING ONLY both are DE-SELECTED, Validate the Records Returned with Database Record "ebhlaunch" "[EBHLaunch].[dbo].[AGENT_ADJUSTMENTS]" and "10008" "DM" "YNN123456"	PASSED	13.522 s
23	Then Close all open Browsers on EBH for Agent Settlement Adjustments	PASSED	3.270 s

Validate on ADVANDED SEARCH - AGENT CODE, PAY CODE, ORDER NUMBER in Agent Settlement Adjustments in Launch Environment

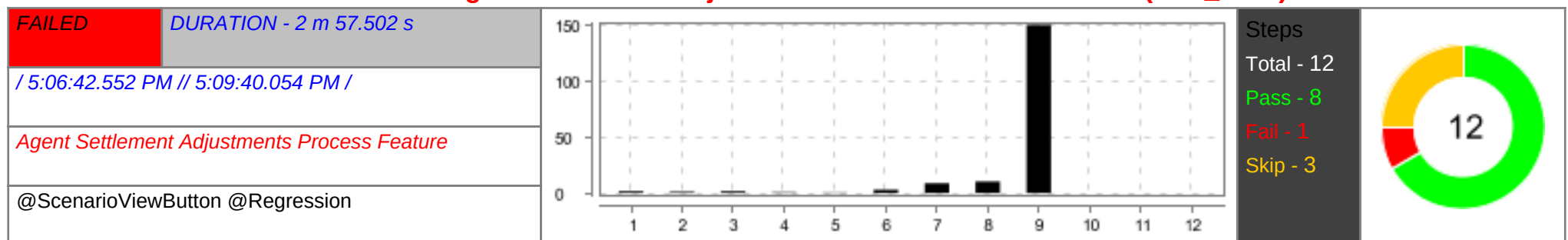


#	Step / Hook Details	Status	Duration
1	Given Run Test for "ebhlaunch" on Browser "chrome" for EBH Agent Settlement Adjustments	PASSED	1.169 s
2	And Enter the url for EBH Agent Settlement Adjustments	PASSED	1.747 s
3	And Login to the Agents Portal with username "SMRITIDHUNGANA" and password "Legendary@1" for EBH Agent Settlement Adjustments	PASSED	1.226 s
4	And Navigate to the Corporate Page on Main Menu for Agent Settlement Adjustments	PASSED	0.786 s
5	And Navigate to the Settlements page for Agent Settlement Adjustments	PASSED	0.698 s
6	And Navigate to Agent Settlement Adjustments	PASSED	4.145 s
7	And Select the Advanced Search button	PASSED	8.231 s
8	And Enter Agent Code "YNN" and Click on Search Button	FAILED	2 m 30.021 s

#	Step / Hook Details	Status	Duration
	<p>org.openqa.selenium.NoSuchElementException: no such element: Unable to locate element: {"method":"xpath","selector":"///*[@id="AgentCodePartial_I"]"} (Session info: chrome=105.0.5195.102) For documentation on this error, please visit: http://seleniumhq.org/exceptions/no_such_element.html Build info: version: '3.11.0', revision: 'e59c9b3', time: '2018-03-11T20:26:55.152Z' System info: host: 'SCH-ITLT-50', ip: '192.168.0.20', os.name: 'Windows 10', os.arch: 'amd64', os.version: '10.0', java.version: '1.8.0_311' Driver info: org.openqa.selenium.chrome.ChromeDriver Capabilities {acceptInsecureCerts: false, browserName: chrome, browserVersion: 105.0.5195.102, chrome: {chromedriverVersion: 105.0.5195.52 (412c95e51883..., userDataDir: C:\Users\SMRITI~1\AppData\Local\Temp\goog-chrome-Options: {debuggerAddress: localhost:63602}, javascriptEnabled: true, networkConnectionEnabled: false, pageLoadStrategy: normal, platform: WINDOWS, platformName: WINDOWS, proxy: Proxy(), setWindowRect: true, strictFileInteractability: false, timeouts: {implicit: 0, pageLoad: 300000, script: 30000}, unhandledPromptBehavior: dismiss and notify, webauthn:extension:credBlob: true, webauthn:extension:largeBlob: true, webauthn:virtualAuthenticators: true} Session ID: 625e700bcd1d6422ca80b97083e1b92b *** Element info: {Using=xpath, value=//*[@id="AgentCodePartial_I"]}</p> <p>at sun.reflect.NativeConstructorAccessorImpl.newInstance0(Native Method) at sun.reflect.NativeConstructorAccessorImpl.newInstance(NativeConstructorAccessorImpl.java:62) at sun.reflect.DelegatingConstructorAccessorImpl.newInstance(DelegatingConstructorAccessorImpl.java:45) at java.lang.reflect.Constructor.newInstance(Constructor.java:423) at org.openqa.selenium.remote.http.W3CHttpResponseCodec.createException(W3CHttpResponseCodec.java:187) at org.openqa.selenium.remote.http.W3CHttpResponseCodec.decode(W3CHttpResponseCodec.java:122) at org.openqa.selenium.remote.http.W3CHttpResponseCodec.decode(W3CHttpResponseCodec.java:49) at org.openqa.selenium.remote.HttpCommandExecutor.execute(HttpCommandExecutor.java:158) at org.openqa.selenium.remote.service.DriverCommandExecutor.execute(DriverCommandExecutor.java:83) at org.openqa.selenium.remote.RemoteWebDriver.execute(RemoteWebDriver.java:545) at org.openqa.selenium.remote.RemoteWebDriver.findElement(RemoteWebDriver.java:319) at org.openqa.selenium.remote.RemoteWebDriver.findElementByXPath(RemoteWebDriver.java:421) at org.openqa.selenium.By\$ByXPath.findElement(By.java:361) at org.openqa.selenium.remote.RemoteWebDriver.findElement(RemoteWebDriver.java:311) at stepDefinitions.AgentSettlementAdjustmentsStepDef. enter_Agent_Code_and_Click_on_Search_Button(AgentSettlementAdjustmentsStepDef.java:3379) at ?.Enter Agent Code "YNN" and Click on Search Button(file:///C:/Users/Smriti%20Dhugana/Documents/AP- RegressionsmritiBranchFORjenkins/src/test/resources/featureFiles/AgentSettlementAdjustments.feature:182) * Not displayable characters are replaced by '?'. </p>		
9	And Get Records when INCLUDE COMPLETE is SELECTED, Validate the Records Returned with Database Record "ebhlaunch" "[EBHLaunch].[dbo].[AGENT_ADJUSTMENTS]" and Agent Code "YNN"	SKIPPED	0.000 s
10	And Get Records when RECURRING ONLY is SELECTED, Validate the Records Returned with Database Record "ebhlaunch" "[EBHLaunch].[dbo].[AGENT_ADJUSTMENTS]" and Agent Code "YNN"	SKIPPED	0.000 s
11	And Get Records when INCLUDE COMPLETE and RECURRING ONLY both are SELECTED, Validate the Records Returned with Database Record "ebhlaunch" "[EBHLaunch].[dbo].[AGENT_ADJUSTMENTS]" and Agent Code "YNN"	SKIPPED	0.000 s
12	And Get Records when INCLUDE COMPLETE and RECURRING ONLY both are DE-SELECTED, Validate the Records Returned with Database Record "ebhlaunch" "[EBHLaunch].[dbo].[AGENT_ADJUSTMENTS]" and Agent Code "YNN"	SKIPPED	0.000 s
13	And Enter Agent Code, enter Pay Code "DM - PER DIEM/M & R DEDUCTIONS" and Click on Search Button	SKIPPED	0.000 s
14	And Get Records when INCLUDE COMPLETE is SELECTED, Validate the Records Returned with Database Record	SKIPPED	0.000 s

#	Step / Hook Details	Status	Duration
	"ebhlaunch" "[EBHLaunch].[dbo].[AGENT_ADJUSTMENTS]" and Agent Code "YNN" "DM"		
15	And Get Records when RECURRING ONLY is SELECTED, Validate Records Returned for Advanced Search with Database Record "ebhlaunch" "[EBHLaunch].[dbo].[AGENT_ADJUSTMENTS]" and Agent Code "YNN" "DM"	SKIPPED	0.000 s
16	And Get Records when INCLUDE COMPLETE and RECURRING ONLY both are SELECTED, Validate the Records Returned for Advanced Search with Database Record "ebhlaunch" "[EBHLaunch].[dbo].[AGENT_ADJUSTMENTS]" and Agent Code "YNN" "DM"	SKIPPED	0.000 s
17	And Get Records when INCLUDE COMPLETE and RECURRING ONLY both are DE-SELECTED, Validate the Records Returned with Database Record "ebhlaunch" "[EBHLaunch].[dbo].[AGENT_ADJUSTMENTS]" and Agent Code "YNN" "DM"	SKIPPED	0.000 s
18	And Enter Agent Code, Pay Code and Order Number "YNN123456" and Click on Search Button	SKIPPED	0.000 s
19	And Get Records when INCLUDE COMPLETE is SELECTED, Validate the Records Returned with Database Record "ebhlaunch" "[EBHLaunch].[dbo].[AGENT_ADJUSTMENTS]" and Agent Code "YNN" "DM" "YNN123456"	SKIPPED	0.000 s
20	And Get Records when RECURRING ONLY is SELECTED, Validate the Records Returned for Advanced Search with Database Record "ebhlaunch" "[EBHLaunch].[dbo].[AGENT_ADJUSTMENTS]" and Agent Code "YNN" "DM" "YNN123456"	SKIPPED	0.000 s
21	And Get Records when INCLUDE COMPLETE and RECURRING ONLY both are SELECTED, Validate the Records Returned for Advanced Search with Database Record "ebhlaunch" "[EBHLaunch].[dbo].[AGENT_ADJUSTMENTS]" and Agent Code "YNN" "DM" "YNN123456"	SKIPPED	0.000 s
22	And Get Records when INCLUDE COMPLETE and RECURRING ONLY both are DE-SELECTED, Validate the Records Returned with Database Record "ebhlaunch" "[EBHLaunch].[dbo].[AGENT_ADJUSTMENTS]" and Agent Code "YNN" "DM" "YNN123456"	SKIPPED	0.000 s
23	Then Close all open Browsers on EBH for Agent Settlement Adjustments	SKIPPED	0.001 s

Validate records on VIEW - on Agent Settlement Adjustments in Launch Environment (SET_2283)

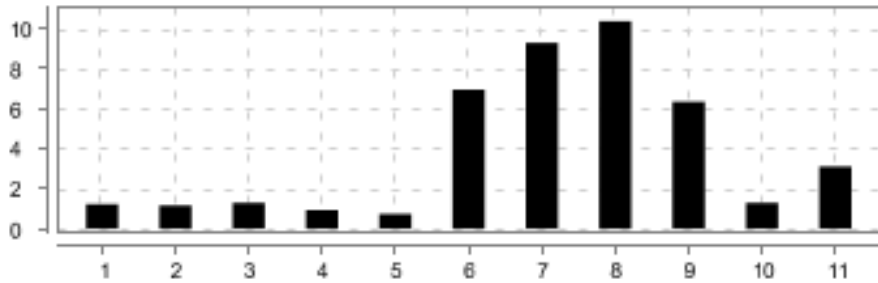
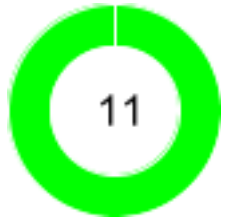


#	Step / Hook Details	Status	Duration
1	Given Run Test for "ebhlaunch" on Browser "chrome" for EBH Agent Settlement Adjustments	PASSED	1.589 s
2	And Enter the url for EBH Agent Settlement Adjustments	PASSED	1.112 s

#	Step / Hook Details	Status	Duration
3	And Login to the Agents Portal with username "SMRITIDHUNGANA" and password "Legendary@1" for EBH Agent Settlement Adjustments	PASSED	1.483 s
4	And Navigate to the Corporate Page on Main Menu for Agent Settlement Adjustments	PASSED	0.668 s
5	And Navigate to the Settlements page for Agent Settlement Adjustments	PASSED	0.462 s
6	And Navigate to Agent Settlement Adjustments	PASSED	2.943 s
7	And Select the Advanced Search button	PASSED	8.711 s
8	And Enter Vendor Code "10000" and Click on Search Button	PASSED	10.374 s
9	<p>And Select the First View Button on Action Column</p> <pre>org.openqa.selenium.NoSuchElementException: no such element: Unable to locate element: {"method":"link text","selector":"VIEW"} (Session info: chrome=105.0.5195.102) For documentation on this error, please visit: http://seleniumhq.org/exceptions/no_such_element.html Build info: version: '3.11.0', revision: 'e59cfb3', time: '2018-03-11T20:26:55.152Z' System info: host: 'SCH-ITLT-50', ip: '192.168.0.20', os.name: 'Windows 10', os.arch: 'amd64', os.version: '10.0', java.version: '1.8.0_311' Driver info: org.openqa.selenium.chrome.ChromeDriver Capabilities {acceptInsecureCerts: false, browserName: chrome, browserVersion: 105.0.5195.102, chrome: {chromedriverVersion: 105.0.5195.52 (412c95e51883..., userDataDir: C:\Users\SMRITI~1\AppData\Local..., goog:chromeOptions: {debuggerAddress: localhost:63728}, javascriptEnabled: true, networkConnectionEnabled: false, pageLoadStrategy: normal, platform: WINDOWS, platformName: WINDOWS, proxy: Proxy(), setWindowRect: true, strictFileInteractability: false, timeouts: {implicit: 0, pageLoad: 300000, script: 30000}, unhandledPromptBehavior: dismiss and notify, webauthn:extension:credBlob: true, webauthn:extension:largeBlob: true, webauthn:virtualAuthenticators: true} Session ID: 1d839a0ca6ec511c090bb2cd51f4d18d *** Element info: {Using=link text, value=VIEW} at sun.reflect.NativeConstructorAccessorImpl.newInstance0(Native Method) at sun.reflect.NativeConstructorAccessorImpl.newInstance(NativeConstructorAccessorImpl.java:62) at sun.reflect.DelegatingConstructorAccessorImpl.newInstance(DelegatingConstructorAccessorImpl.java:45) at java.lang.reflect.Constructor.newInstance(Constructor.java:423) at org.openqa.selenium.remote.http.W3CHttpResponseCodec.createException(W3CHttpResponseCodec.java:187) at org.openqa.selenium.remote.http.W3CHttpResponseCodec.decode(W3CHttpResponseCodec.java:122) at org.openqa.selenium.remote.http.W3CHttpResponseCodec.decode(W3CHttpResponseCodec.java:49) at org.openqa.selenium.remote.HttpCommandExecutor.execute(HttpCommandExecutor.java:158) at org.openqa.selenium.remote.service.DriverCommandExecutor.execute(DriverCommandExecutor.java:83) at org.openqa.selenium.remote.RemoteWebDriver.execute(RemoteWebDriver.java:545) at org.openqa.selenium.remote.RemoteWebDriver.findElement(RemoteWebDriver.java:319) at org.openqa.selenium.remote.RemoteWebDriver.findElementByLinkText(RemoteWebDriver.java:373) at org.openqa.selenium.By\$ByLinkText.findElement(By.java:246) at org.openqa.selenium.remote.RemoteWebDriver.findElement(RemoteWebDriver.java:311) at stepDefinitions.AgentSettlementAdjustmentsStepDef.select_the_First_View_Button_on_Action_Column(AgentSettlementAdjustmentsStepDef.java:4794) at ?.Select the First View Button on Action Column(file:///C:/Users/Smriti%20Dhugana/Documents/AP-Regression-smritiBranchFORjenkins/src/test/resources/featureFiles/AgentSettlementAdjustments.feature:215) * Not displayable characters are replaced by '?'. </pre>	FAILED	2 m 30.156 s
10	And Confirm the company code, vendor code, all locations and vendor name are displayed in header in blue font "10000 (EVA) - BAL,HMT,PBJ,WCC,WCL,YLS - JMT LOGISTICS"	SKIPPED	0.000 s

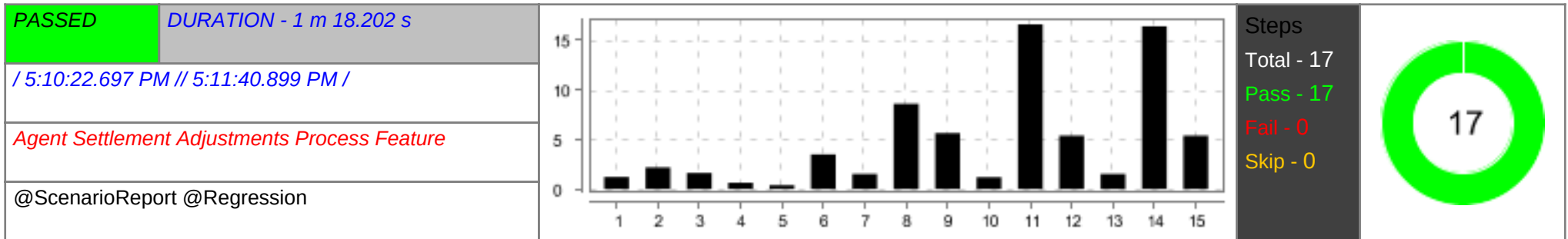
#	Step / Hook Details	Status	Duration
11	And Select the 'X' on form	SKIPPED	0.000 s
12	Then Close all open Browsers on EBH for Agent Settlement Adjustments	SKIPPED	0.001 s

Validate records on DELETE - on Agent Settlement Adjustments in Launch Environment (SET_2283)

PASSED DURATION - 42.611 s / 5:09:40.066 PM // 5:10:22.677 PM / Agent Settlement Adjustments Process Feature @ScenarioDeleteButton @Regression			Steps Total - 11 Pass - 11 Fail - 0 Skip - 0	
--	--	--	--	---

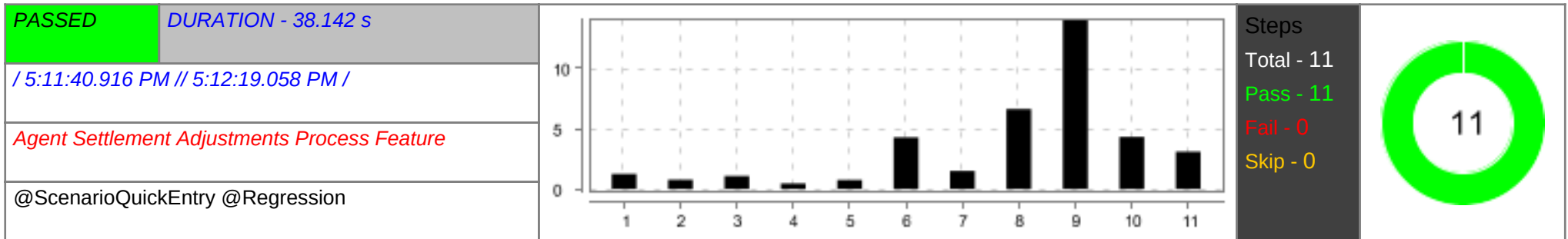
#	Step / Hook Details	Status	Duration
1	Given Run Test for "ebhlaunch" on Browser "chrome" for EBH Agent Settlement Adjustments	PASSED	1.227 s
2	And Enter the url for EBH Agent Settlement Adjustments	PASSED	1.162 s
3	And Login to the Agents Portal with username "SMRITIDHUNGANA" and password "Legendary@1" for EBH Agent Settlement Adjustments	PASSED	1.283 s
4	And Navigate to the Corporate Page on Main Menu for Agent Settlement Adjustments	PASSED	0.929 s
5	And Navigate to the Settlements page for Agent Settlement Adjustments	PASSED	0.730 s
6	And Navigate to Agent Settlement Adjustments	PASSED	6.940 s
7	And Select the Advanced Search button	PASSED	9.265 s
8	And Enter Vendor Code "10000" and Click on Search Button	PASSED	10.353 s
9	And Click on Status, Inactive "INACTIVE"	PASSED	6.328 s
10	And Validate the Records Returned for Delete with Database Record "ebhlaunch" "[EBHLaunch].[dbo].[AGENT_ADJUSTMENTS]" and "10000" "INACTIVE" "WCC"	PASSED	1.297 s
11	Then Close all open Browsers on EBH for Agent Settlement Adjustments	PASSED	3.096 s

Validate records on REPORT - on Agent Settlement Adjustments in Launch Environment



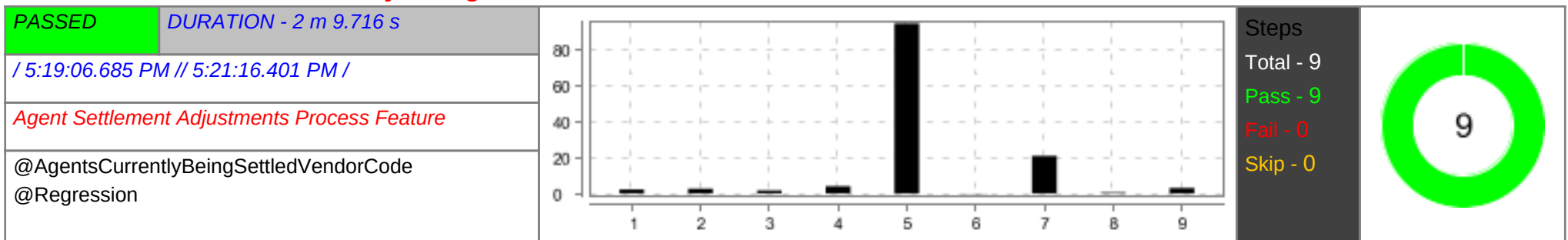
#	Step / Hook Details	Status	Duration
1	Given Run Test for "ebhlaunch" on Browser "chrome" for EBH Agent Settlement Adjustments	PASSED	1.202 s
2	And Enter the url for EBH Agent Settlement Adjustments	PASSED	2.173 s
3	And Login to the Agents Portal with username "SMRITIDHUNGANA" and password "Legendary@1" for EBH Agent Settlement Adjustments	PASSED	1.618 s
4	And Navigate to the Corporate Page on Main Menu for Agent Settlement Adjustments	PASSED	0.623 s
5	And Navigate to the Settlements page for Agent Settlement Adjustments	PASSED	0.371 s
6	And Navigate to Agent Settlement Adjustments	PASSED	3.491 s
7	And Enter Vendor Code "10000" and Click	PASSED	1.508 s
8	And Select the Report button, SEARCH RESULTS button	PASSED	8.580 s
9	And Get SEARCH RESULTS Excel Report from Downloads	PASSED	5.637 s
10	And Validate Excel Report with Database Record "ebhlaunch" "[EBHLaunch].[dbo].[AGENT_ADJUSTMENTS]" and "10000" "[EBHLaunch].[dbo].[usp_GetAgentRecordForExcel]"	PASSED	1.195 s
11	And De-select the Include Complete button, Select the Report button, SEARCH RESULTS button	PASSED	16.573 s
12	And Get SEARCH RESULTS Excel Report from Downloads when Include Complete De-selected	PASSED	5.370 s
13	And Validate SEARCH RESULTS Excel Report when Include Complete is De-selected with Database Record "ebhlaunch" "[EBHLaunch].[dbo].[AGENT_ADJUSTMENTS]" and "10000" "[EBHLaunch].[dbo].[usp_GetAgentRecordForExcel]"	PASSED	1.510 s
14	And De-select the Recurring Only button, Select the Report button, SEARCH RESULTS button	PASSED	16.356 s
15	And Get SEARCH RESULTS Excel Report from Downloads when Recurring Only De-selected	PASSED	5.378 s
16	And Validate SEARCH RESULTS Excel Report when Recurring Only is De-selected with Database Record "ebhlaunch" "[EBHLaunch].[dbo].[AGENT_ADJUSTMENTS]" and "10000" "[EBHLaunch].[dbo].[usp_GetAgentRecordForExcel]"	PASSED	0.488 s
17	Then Close all open Browsers for Agent Settlement Adjustments	PASSED	6.124 s

Validate QUICK ENTRY on Agent Settlement Adjustments Detail in Launch Environment (SET_2255)



#	Step / Hook Details	Status	Duration
1	Given Run Test for "ebhlaunch" on Browser "chrome" for EBH Agent Settlement Adjustments	PASSED	1.240 s
2	And Enter the url for EBH Agent Settlement Adjustments	PASSED	0.775 s
3	And Login to the Agents Portal with username "SMRITIDHUNGANA" and password "Legendary@1" for EBH Agent Settlement Adjustments	PASSED	1.081 s
4	And Navigate to the Corporate Page on Main Menu for Agent Settlement Adjustments	PASSED	0.467 s
5	And Navigate to the Settlements page for Agent Settlement Adjustments	PASSED	0.755 s
6	And Navigate to Agent Settlement Adjustments	PASSED	4.272 s
7	And Enter Vendor Code "10008" and Click	PASSED	1.502 s
8	And Select Quick Entry	PASSED	6.620 s
9	And Enter the required fields "AA" "5.00" "YNN" "06/26/2022" "YNN128901" "AB45678901234XYZ"	PASSED	13.977 s
10	And Select Save, Click Yes on Conformation	PASSED	4.330 s
11	Then Close all open Browsers on EBH for Agent Settlement Adjustments	PASSED	3.105 s

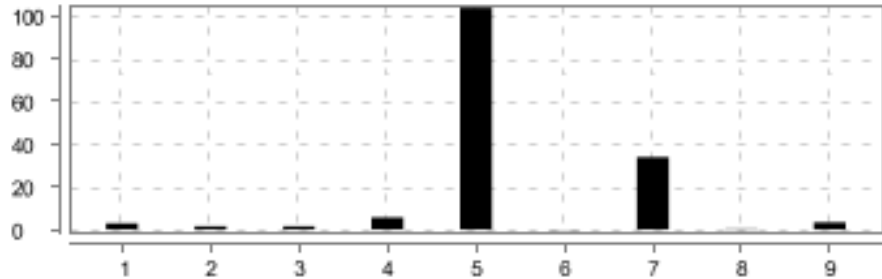

Validate Vendors Currently Being Settled in Launch Environment



#	Step / Hook Details	Status	Duration
1	Given Run Test for "ebhlaunch" on Browser "chrome" and Enter the url for EBH	PASSED	2.247 s


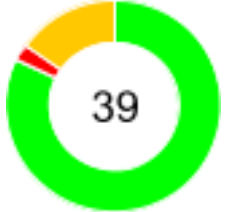
#	Step / Hook Details	Status	Duration
2	And Login to the Agents Portal with username "SMRITIDHUNGANA" and password "Legendary@1"	PASSED	2.606 s
3	And Navigate to the Corporate Page on Main Menu and to the Settlements page	PASSED	1.720 s
4	And Navigate to Agents Currently Being Settled	PASSED	4.073 s
5	And Validate the records returned on Agents Currently Being Settled	PASSED	1 m 34.437 s
6	And Click on Filter Icon on Settling Vendor Code	PASSED	0.098 s
7	And Enter Vendor Code as "21006"	PASSED	20.901 s
8	And Validate total Records returned for Vendor Code with Database Record "ebhlaunch" and "[EBHLaunch].[dbo].[SETTLING_TABLE]" "21006"	PASSED	0.561 s
9	Then Close all open Browsers	PASSED	3.072 s

Validate Agents Currently Being Settled in Launch Environment

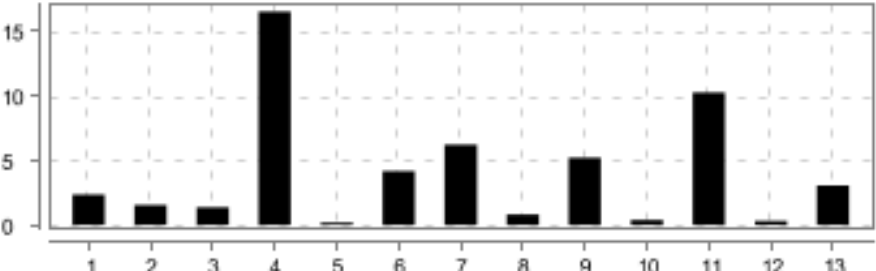
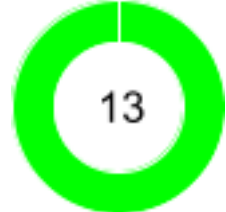
PASSED		DURATION - 2 m 32.913 s			<div>Steps</div> <div>Total - 9</div> <div>Pass - 9</div> <div>Fail - 0</div> <div>Skip - 0</div>	
/ 5:21:16.433 PM // 5:23:49.346 PM /						
Agent Settlement Adjustments Process Feature						
@AgentsCurrentlyBeingSettledAgentCode @Regression						

#	Step / Hook Details	Status	Duration
1	Given Run Test for "ebhlaunch" on Browser "chrome" and Enter the url for EBH	PASSED	2.828 s
2	And Login to the Agents Portal with username "SMRITIDHUNGANA" and password "Legendary@1"	PASSED	1.558 s
3	And Navigate to the Corporate Page on Main Menu and to the Settlements page	PASSED	1.512 s
4	And Navigate to Agents Currently Being Settled	PASSED	5.576 s
5	And Validate the records returned on Agents Currently Being Settled	PASSED	1 m 43.729 s
6	And Click on Filter Icon on Settling Agent Code	PASSED	0.155 s
7	And Enter Agent Code as "ABC"	PASSED	33.870 s
8	And Validate total Records returned for Agent Code with Database Record "ebhlaunch" and "[EBHLaunch].[dbo].[SETTLING_TABLE]" "ABC"	PASSED	0.366 s
9	Then Close all open Browsers	PASSED	3.315 s

Agent Settlement Inquiry Process Feature

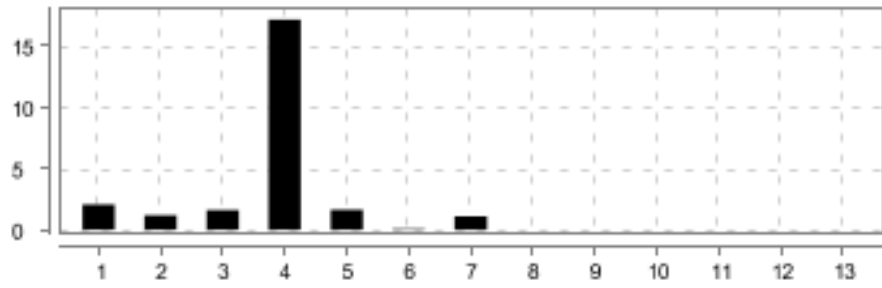
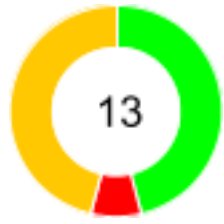
FAILED	DURATION - 2 m 22.807 s	Scenarios Total - 3 Pass - 2 Fail - 1 Skip - 0		Steps Total - 39 Pass - 32 Fail - 1 Skip - 6	
/ 5:12:19.086 PM // 5:14:41.893 PM /					

Validate Agent on Agent Settlement Inquiry in Launch Environment

<div>PASSED</div>	<div>DURATION - 52.304 s</div>	<div></div>	<div>Steps</div> <div>Total - 13</div> <div>Pass - 13</div> <div>Fail - 0</div> <div>Skip - 0</div>	<div></div>
<div>/ 5:12:19.086 PM // 5:13:11.390 PM /</div>				
<div>Agent Settlement Inquiry Process Feature</div>				
<div>@AgentSettlementInquiryAgent @Regression</div>				

#	Step / Hook Details	Status	Duration
1	Given Run Test for "ebhlaunch" on Browser "chrome" and Enter the url for EBH	PASSED	2.340 s
2	And Login to the Agents Portal with username "SMRITIDHUNGANA" and password "Legendary@1"	PASSED	1.543 s
3	And Navigate to the Corporate Page on Main Menu and to the Settlements page	PASSED	1.371 s
4	And Navigate to Agent Settlement Inquiry	PASSED	16.488 s
5	And Enter Agent as "YNN" and click	PASSED	0.177 s
6	And Click on Search Button for Agent	PASSED	4.153 s
7	And Click on COM on Trans Type and validate total records returned on Agent as "YNN"	PASSED	6.216 s
8	And Validate Records Returned on Agent when COM on Trans Type with Database Record "ebhlaunch" and "[EBHLaunch].[dbo].[usp_GetAgentSettlementInquiryDataSearch]" "YNN" "2022-07-04" "2022-07-11"	PASSED	0.807 s
9	And Click on ADJ on Trans Type and validate total records returned on Agent as "YNN"	PASSED	5.204 s
10	And Validate Records Returned on Agent when ADJ on Trans Type with Database Record "ebhlaunch" and "[EBHLaunch].[dbo].[usp_GetAgentSettlementInquiryDataSearch]" "YNN" "2022-07-04" "2022-07-11"	PASSED	0.390 s
11	And Click on All on Trans Type and validate total records returned on Agent as "YNN"	PASSED	10.236 s
12	And Validate Records Returned on Agent when All on Trans Type with Database Record "ebhlaunch" and "[EBHLaunch].[dbo].[usp_GetAgentSettlementInquiryDataSearch]" "YNN" "2022-07-04" "2022-07-11"	PASSED	0.316 s
13	Then Close all open Browsers	PASSED	3.055 s

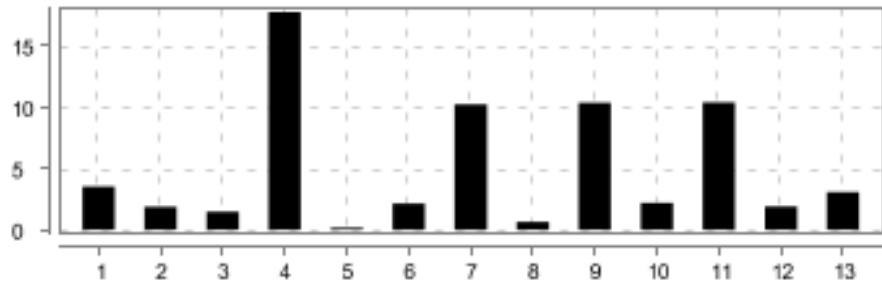
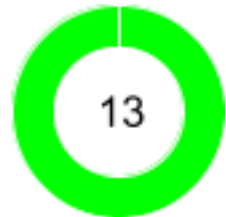
Validate Vendor on Agent Settlement Inquiry in Launch Environment

FAILED	DURATION - 24.814 s		Steps Total - 13 Pass - 6 Fail - 1 Skip - 6	
/ 5:13:11.415 PM // 5:13:36.229 PM /				
Agent Settlement Inquiry Process Feature				
@Regression @AgentSettlementInquiryVendor				

#	Step / Hook Details	Status	Duration
1	Given Run Test for "ebhlaunch" on Browser "chrome" and Enter the url for EBH	PASSED	2.069 s
2	And Login to the Agents Portal with username "SMRITIDHUNGANA" and password "Legendary@1"	PASSED	1.188 s
3	And Navigate to the Corporate Page on Main Menu and to the Settlements page	PASSED	1.613 s
4	And Navigate to Agent Settlement Inquiry	PASSED	17.135 s
5	And Enter Vendor as "10008" and click	PASSED	1.635 s
6	And Click on Search Button for Vendor	PASSED	0.072 s
7	And Click on COM on Trans Type and validate total records returned on Vendor as "10008"	FAILED	1.100 s
	<p>org.openqa.selenium.ElementClickInterceptedException: element click intercepted: Element <input type="radio" name="transType" tabindex="1" id="chkCom" value="COM" class="transTypeRadio"> is not clickable at point (191, 246). Other element would receive the click: <div id="WorkingText" style="display: block;">...</div> (Session info: chrome=105.0.5195.102) Build info: version: '3.11.0', revision: 'e59cfb3', time: '2018-03-11T20:26:55.152Z' System info: host: 'SCH-ITLT-50', ip: '192.168.0.20', os.name: 'Windows 10', os.arch: 'amd64', os.version: '10.0', java.version: '1.8.0_311' Driver info: org.openqa.selenium.chrome.ChromeDriver Capabilities {acceptInsecureCerts: false, browserName: chrome, browserVersion: 105.0.5195.102, chrome: {chromedriverVersion: 105.0.5195.52 (412c95e51883..., userDataDir: C:\Users\SMRITI~1\AppData\L..., goog:chromeOptions: {debuggerAddress: localhost:64070}}, javascriptEnabled: true, networkConnectionEnabled: false, pageLoadStrategy: normal, platform: WINDOWS, platformName: WINDOWS, proxy: Proxy(), setWindowRect: true, strictFileInteractability: false, timeouts: {implicit: 0, pageLoad: 300000, script: 30000}, unhandledPromptBehavior: dismiss and notify, webauthn:extension:credBlob: true, webauthn:extension:largeBlob: true, webauthn:virtualAuthenticators: true} Session ID: 7532a8a24c93aa5f8810db452abefcdd</p> <p>at sun.reflect.NativeConstructorAccessorImpl.newInstance0(Native Method) at sun.reflect.NativeConstructorAccessorImpl.newInstance(NativeConstructorAccessorImpl.java:62) at sun.reflect.DelegatingConstructorAccessorImpl.newInstance(DelegatingConstructorAccessorImpl.java:45) at java.lang.reflect.Constructor.newInstance(Constructor.java:423) at org.openqa.selenium.remote.http.W3CHttpResponseCodec.createException(W3CHttpResponseCodec.java:187) at org.openqa.selenium.remote.http.W3CHttpResponseCodec.decode(W3CHttpResponseCodec.java:122) at org.openqa.selenium.remote.http.W3CHttpResponseCodec.decode(W3CHttpResponseCodec.java:49) at org.openqa.selenium.remote.HttpCommandExecutor.execute(HttpCommandExecutor.java:158) at org.openqa.selenium.remote.service.DriverCommandExecutor.execute(DriverCommandExecutor.java:83) at org.openqa.selenium.remote.RemoteWebDriver.execute(RemoteWebDriver.java:545)</p>		

#	Step / Hook Details	Status	Duration
	at org.openqa.selenium.remote.RemoteWebElement.execute(RemoteWebElement.java:279) at org.openqa.selenium.remote.RemoteWebElement.click(RemoteWebElement.java:83) at stepDefinitions.AgentSettlingStepDef. click_on_COM_on_Trans_Type_and_validate_total_records_returned_on_Vendor_as(AgentSettlingStepDef.java:1898) at ?.Click on COM on Trans Type and validate total records returned on Vendor as "10008"(file:///C:/Users/Smriti%20Dhugana/Documents/AP-RegressionSmritiBranchFORjenkins/src/test/resources/featureFiles/AgentSettlementInquiry.feature:33) * Not displayable characters are replaced by '?'.		
8	And Validate Records Returned on Vendor when COM on Trans Type with Database Record "ebhlaunch" and "[EBHLaunch].[dbo].[usp_GetAgentSettlementInquiryDataSearch]" "10008" "2022-07-04" "2022-07-11"	SKIPPED	0.000 s
9	And Click on ADJ on Trans Type and validate total records returned on Vendor as "10008"	SKIPPED	0.000 s
10	And Validate Records Returned on Vendor when ADJ on Trans Type with Database Record "ebhlaunch" and "[EBHLaunch].[dbo].[usp_GetAgentSettlementInquiryDataSearch]" "10008" "2022-07-04" "2022-07-11"	SKIPPED	0.000 s
11	And Click on All on Trans Type and validate total records returned on Vendor as "10008"	SKIPPED	0.000 s
12	And Validate Records Returned on Vendor when All on Trans Type with Database Record "ebhlaunch" and "[EBHLaunch].[dbo].[usp_GetAgentSettlementInquiryDataSearch]" "10008" "2022-07-04" "2022-07-11"	SKIPPED	0.000 s
13	Then Close all open Browsers	SKIPPED	0.000 s


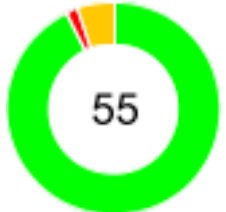
Validate Pay Codes on Agent Settlement Inquiry in Launch Environment

PASSED	DURATION - 1 m 5.651 s		Steps Total - 13 Pass - 13 Fail - 0 Skip - 0	
/ 5:13:36.242 PM // 5:14:41.893 PM /				
Agent Settlement Inquiry Process Feature				
@AgentSettlementInquiryPayCodes @Regression				

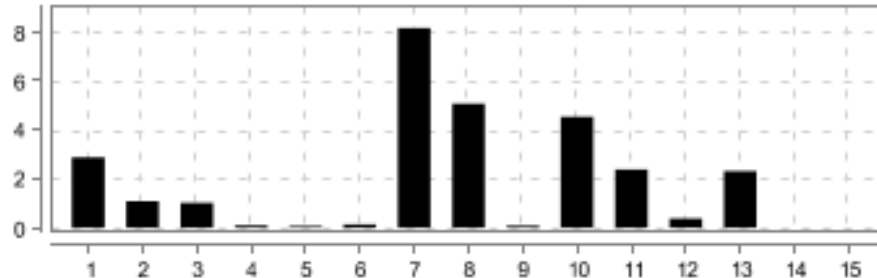
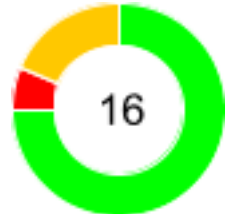
#	Step / Hook Details	Status	Duration
1	Given Run Test for "ebhlaunch" on Browser "chrome" and Enter the url for EBH	PASSED	3.520 s
2	And Login to the Agents Portal with username "SMRITIDHUNGANA" and password "Legendary@1"	PASSED	1.878 s
3	And Navigate to the Corporate Page on Main Menu and to the Settlements page	PASSED	1.471 s
4	And Navigate to Agent Settlement Inquiry	PASSED	17.744 s
5	And Enter Pay Codes as "AA" and click	PASSED	0.166 s
6	And Click on Search Button for Pay Codes	PASSED	2.127 s
7	And Click on COM on Trans Type and validate total records returned on Pay Codes as "AA"	PASSED	10.223 s

#	Step / Hook Details	Status	Duration
8	And Validate Records Returned on Pay Codes when COM on Trans Type with Database Record "ebhlaunch" and "[EBHLaunch].[dbo].[usp_GetAgentSettlementInquiryDataSearch]" "AA" "2022-07-04" "2022-07-11"	PASSED	0.641 s
9	And Click on ADJ on Trans Type and validate total records returned on Pay Codes as "AA"	PASSED	10.357 s
10	And Validate Records Returned on Pay Codes when ADJ on Trans Type with Database Record "ebhlaunch" and "[EBHLaunch].[dbo].[usp_GetAgentSettlementInquiryDataSearch]" "AA" "2022-07-04" "2022-07-11"	PASSED	2.179 s
11	And Click on All on Trans Type and validate total records returned on Pay Codes as "AA"	PASSED	10.375 s
12	And Validate Records Returned on Pay Codes when All on Trans Type with Database Record "ebhlaunch" and "[EBHLaunch].[dbo].[usp_GetAgentSettlementInquiryDataSearch]" "AA" "2022-07-04" "2022-07-11"	PASSED	1.898 s
13	Then Close all open Browsers	PASSED	3.068 s

Agent Settling Transaction Process Feature

FAILED	DURATION - 4 m 24.729 s	Scenarios		Steps	
/ 5:14:41.935 PM // 5:19:06.664 PM /		Total - 6		Total - 55	
		Pass - 5		Pass - 51	
		Fail - 1		Fail - 1	
		Skip - 0		Skip - 3	

Finalize OWTBF (continue) on Agent Settling Page in Launch Environment

FAILED	DURATION - 28.155 s		Steps	
/ 5:14:41.935 PM // 5:15:10.090 PM /			Total - 16	
Agent Settling Transaction Process Feature			Pass - 12	
@Regression @OWTBFContinue			Fail - 1	
			Skip - 3	

#	Step / Hook Details	Status	Duration
1	Given Run Test for "ebhlaunch" on Browser "chrome" and Enter the url for EBH	PASSED	2.873 s
2	And Login to the Agents Portal with username "SMRITIDHUNGANA" and password "Legendary@1"	PASSED	1.077 s
3	And Navigate to the Corporate Page on Main Menu and to the Settlements page	PASSED	1.014 s
4	And Navigate to the Agent Settling page	PASSED	0.089 s
5	And Pop Up Menu arises insert password "settle"	PASSED	0.073 s

#	Step / Hook Details	Status	Duration
6	And Click on Ok	PASSED	0.133 s
7	And Conformation pop up menu arises Reset or Continue, click Continue	PASSED	8.144 s
8	And Verify you are on Agent Settling Page	PASSED	5.064 s
9	And Click Filter Icon on Orders Waiting To Be Finalized	PASSED	0.080 s
10	And Click NO on drop down item list and validate the color of OWTBF at the left end of the page	PASSED	4.528 s
11	And Click YES on drop down item list for OWTBF as "YES" and validate the color of OWTBF at the left end of the page	PASSED	2.384 s
12	And Click Orders Waiting To Be Finalized Button at the left end of the page	PASSED	0.375 s
13	And Verify Agent/Location Code and Record Returned on Orders Waiting To Be Finalized Page for "PSS"	FAILED	2.314 s
	<pre>java.lang.AssertionError: Agent Code is not present!! at org.junit.Assert.fail(Assert.java:89) at stepDefinitions.AgentSettlingStepDef. Verify_Agent_Location_Code_and_Record_Returned_on_Orders_Waiting_To_Be_Finalized_Page_for(AgentSettlingStepDef.java:234) at ?.Verify Agent/Location Code and Record Returned on Orders Waiting To Be Finalized Page for "PSS"(file:///C:/Users/Smriti%20Dhugana/ Documents/AP-RegressionSmritiBranchFORjenkins/src/test/resources/featureFiles/AgentSettling.feature:19) * Not displayable characters are replaced by '?'. </pre>		
14	And Validate Records Returned with Database Record "ebhlaunch" and "[EBHLaunch].[dbo].[usp_GetOrdersWaitingToBeFinalized]" for "PSS" "9859"	SKIPPED	0.000 s
15	And Click Finalize on Orders Waiting To Be Finalized Page and Close	SKIPPED	0.000 s
16	Then Close all open Browsers	SKIPPED	0.001 s

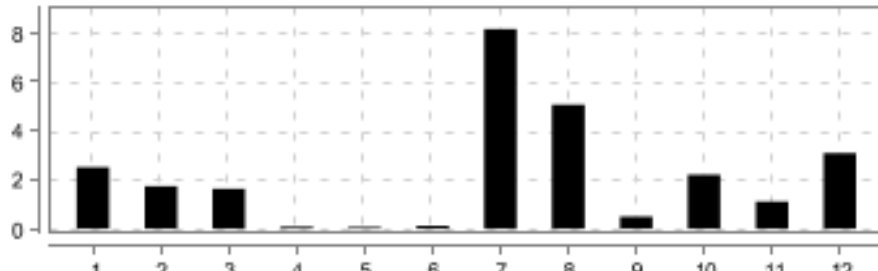

Verify Vendor is Added and Removed from Agents You're Settling on Agent Settling Page in Launch Environment

PASSED DURATION - 58.877 s / 5:15:10.101 PM // 5:16:08.978 PM / Agent Settling Transaction Process Feature @AgentsYoureSettlingAddedRemoved @Regression	<table border="1"> <caption>Test Results Data</caption> <thead> <tr> <th>Step</th> <th>Status</th> </tr> </thead> <tbody> <tr><td>1</td><td>Pass</td></tr> <tr><td>2</td><td>Pass</td></tr> <tr><td>3</td><td>Pass</td></tr> <tr><td>4</td><td>Pass</td></tr> <tr><td>5</td><td>Pass</td></tr> <tr><td>6</td><td>Pass</td></tr> <tr><td>7</td><td>Pass</td></tr> <tr><td>8</td><td>Pass</td></tr> <tr><td>9</td><td>Pass</td></tr> <tr><td>10</td><td>Pass</td></tr> <tr><td>11</td><td>Pass</td></tr> <tr><td>12</td><td>Pass</td></tr> <tr><td>13</td><td>Pass</td></tr> <tr><td>14</td><td>Pass</td></tr> <tr><td>15</td><td>Pass</td></tr> </tbody> </table>	Step	Status	1	Pass	2	Pass	3	Pass	4	Pass	5	Pass	6	Pass	7	Pass	8	Pass	9	Pass	10	Pass	11	Pass	12	Pass	13	Pass	14	Pass	15	Pass	Steps Total - 18 Pass - 18 Fail - 0 Skip - 0	
Step	Status																																		
1	Pass																																		
2	Pass																																		
3	Pass																																		
4	Pass																																		
5	Pass																																		
6	Pass																																		
7	Pass																																		
8	Pass																																		
9	Pass																																		
10	Pass																																		
11	Pass																																		
12	Pass																																		
13	Pass																																		
14	Pass																																		
15	Pass																																		

#	Step / Hook Details	Status	Duration
1	Given Run Test for "ebhlaunch" on Browser "chrome" and Enter the url for EBH	PASSED	2.700 s
2	And Login to the Agents Portal with username "SMRITIDHUNGANA" and password "Legendary@1"	PASSED	1.918 s
3	And Navigate to the Corporate Page on Main Menu and to the Settlements page	PASSED	1.169 s
4	And Navigate to the Agent Settling page	PASSED	0.090 s

#	Step / Hook Details	Status	Duration
5	And Pop Up Menu arises insert password "settle"	PASSED	0.080 s
6	And Click on Ok	PASSED	0.113 s
7	And Conformation pop up menu arises Reset or Continue, click Continue	PASSED	8.544 s
8	And Verify you are on Agent Settling Page	PASSED	5.079 s
9	And Add Vendor Code as "10000" in Agent's You're Settling, Vendor Code Column then Click on Add	PASSED	6.394 s
10	And Click Yes on Conformation PopUp	PASSED	3.328 s
11	And Verify Vendor "10000" is present in Agent's You're Settling Table	PASSED	10.688 s
12	And Navigate to the Settlements page on Agent Settlement	PASSED	0.419 s
13	And Navigate to the Agent Settling page	PASSED	0.075 s
14	And Pop Up Menu arises insert password "settle"	PASSED	0.049 s
15	And Click on Ok	PASSED	0.123 s
16	And Conformation pop up menu arises Reset or Continue, click Reset	PASSED	13.393 s
17	And Verify Vendor "10000" added before is removed from Agent's You're Settling, Vendor Code Column	PASSED	1.617 s
18	And Close all open Browsers	PASSED	3.095 s

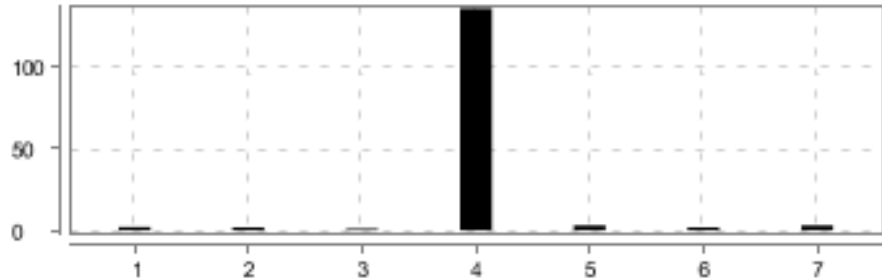

Validate My Active Agents Not Settled on Agent Settling Page in Launch Environment

PASSED DURATION - 26.247 s / 5:16:09.003 PM // 5:16:35.250 PM / Agent Settling Transaction Process Feature @MyActiveAgentsNotSettled @Regression				Steps Total - 12 Pass - 12 Fail - 0 Skip - 0	
--	--	---	--	--	--

#	Step / Hook Details	Status	Duration
1	Given Run Test for "ebhlaunch" on Browser "chrome" and Enter the url for EBH	PASSED	2.505 s
2	And Login to the Agents Portal with username "SMRITIDHUNGANA" and password "Legendary@1"	PASSED	1.733 s
3	And Navigate to the Corporate Page on Main Menu and to the Settlements page	PASSED	1.636 s
4	And Navigate to the Agent Settling page	PASSED	0.082 s
5	And Pop Up Menu arises insert password "settle"	PASSED	0.069 s
6	And Click on Ok	PASSED	0.118 s
7	And Conformation pop up menu arises Reset or Continue, click Continue	PASSED	8.144 s
8	And Verify you are on Agent Settling Page	PASSED	5.067 s

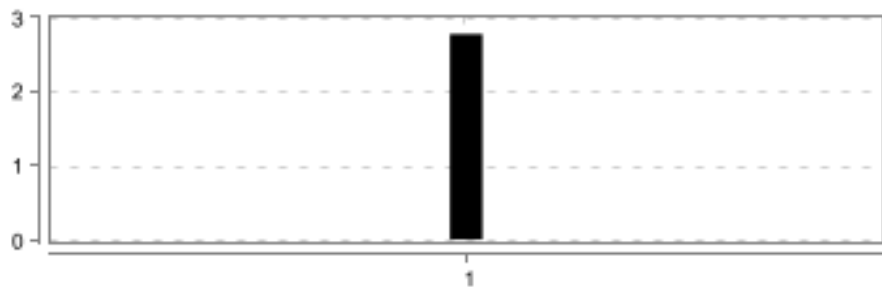

#	Step / Hook Details	Status	Duration
9	And Click on Reload All My Active Agents Not Settled	PASSED	0.501 s
10	And Validate My Active Agents Not Settled for "9859"	PASSED	2.203 s
11	And Validate My Active Agents Not Settled with Database Record "ebhlaunch" and "[EBHLaunch].[dbo].[usp_GetSettlementSummaryDetail]" "SMRITIDHUNGANA" "07/12/2022" "27" "9859"	PASSED	1.103 s
12	Then Close all open Browsers	PASSED	3.084 s

Validate Agent Settlement Flag Maintenance in Launch Environment

PASSED	DURATION - 2 m 27.798 s		Steps Total - 7 Pass - 7 Fail - 0 Skip - 0	
/ 5:16:35.291 PM // 5:19:03.089 PM /				
Agent Settling Transaction Process Feature				
@AgentSettlementFlagMaintenance @Regression				

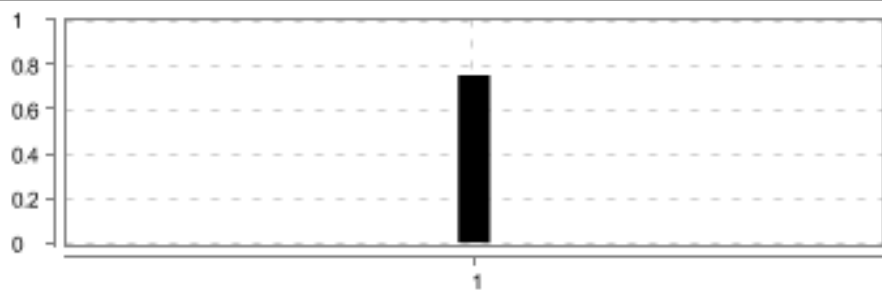

#	Step / Hook Details	Status	Duration
1	Given Run Test for "ebhlaunch" on Browser "chrome" and Enter the url for EBH	PASSED	1.921 s
2	And Login to the Agents Portal with username "SMRITIDHUNGANA" and password "Legendary@1"	PASSED	1.791 s
3	And Navigate to the Corporate Page on Main Menu and to the Settlements page	PASSED	1.047 s
4	And Navigate to the Agent Settlement Flag Maintenance	PASSED	2 m 15.169 s
5	And Validate total records returned	PASSED	3.049 s
6	And Validate total records returned with Database Record "ebhlaunch" and "[EBHLaunch].[dbo].[usp_GetAgentSettlementFlagData]"	PASSED	1.721 s
7	Then Close all open Browsers	PASSED	3.098 s

Validate AGENT_SETTLEMENTS and AGENT_STL_TRANS on Database EBHLaunch

<div>PASSED</div> <div>DURATION - 2.771 s</div>	<div></div>	<div>Steps</div> <div>Total - 1</div> <div>Pass - 1</div> <div>Fail - 0</div> <div>Skip - 0</div>	<div></div>
<div>/ 5:19:03.120 PM // 5:19:05.891 PM /</div>			
<div>Agent Settling Transaction Process Feature</div>			
<div>@DBAgentSettlements&AgentStlTrans @Regression</div>			



#	Step / Hook Details	Status	Duration
1	Given Connect to "ebhlaunch" and "[EBHLaunch].[dbo].[AGENT_SETTLEMENTS]" and "[EBHLaunch].[dbo].[AGENT_STL_TRANS]" "YNN129857" and Validate the records for AGENT SETTLEMENTS and AGENT_STL_TRANS	PASSED	2.770 s

Validate ORDER_DOCS and tf_doc_data_d4 on Database

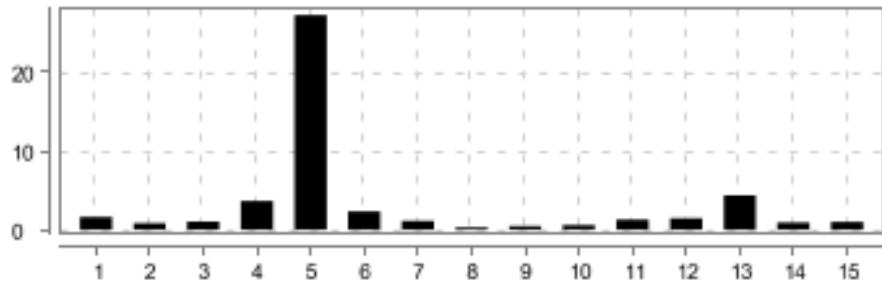

<div>PASSED</div> <div>DURATION - 0.752 s</div>	<div></div>	<div>Steps</div> <div>Total - 1</div> <div>Pass - 1</div> <div>Fail - 0</div> <div>Skip - 0</div>	<div></div>
<div>/ 5:19:05.912 PM // 5:19:06.664 PM /</div>			
<div>Agent Settling Transaction Process Feature</div>			
<div>@Regression @DBOrderDocs&TfDocDataD4</div>			

#	Step / Hook Details	Status	Duration
1	Given Connect to "ebhlaunch" and "[EBHLaunch].[dbo].[ORDER_DOCS]" "YNN" "129857" and Validate the records for ORDER_DOCS and Connect to "transflo" "[TRANSFLO].[dbo].[tf_doc_data_d4]" and Validate the records for tf_doc_data	PASSED	0.752 s

BCPD Tractor Validation Feature

<div>FAILED</div> <div>DURATION - 4 m 9.702 s</div>		<div>Scenarios</div> <div>Total - 8</div> <div>Pass - 6</div> <div>Fail - 2</div> <div>Skip - 0</div>	<div></div>	<div>Steps</div> <div>Total - 88</div> <div>Pass - 82</div> <div>Fail - 2</div> <div>Skip - 4</div>	<div></div>
/ 5:23:49.405 PM // 5:27:59.107 PM /					

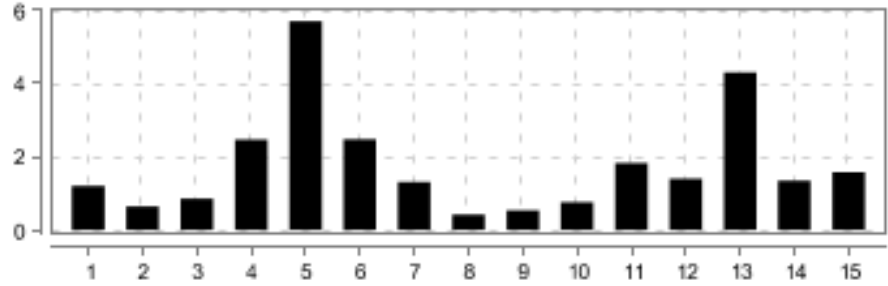

Bill Customer and Pay Driver Create Bill (Positive Scenario)

<div><div>PASSED</div><div>DURATION - 1 m 21.051 s</div></div>		<div></div>	<div><div>Steps</div><div>Total - 21</div><div>Pass - 21</div><div>Fail - 0</div><div>Skip - 0</div></div>	<div></div>
/ 5:23:49.406 PM // 5:25:10.457 PM /				
BCPD Tractor Validation Feature				
@Regression @BCPDCreateBillPositive				

#	Step / Hook Details	Status	Duration
1	Given run test for "staging" on browser "chrome" for Tractor Validation	PASSED	1.632 s
2	And enter the url for Tractor Validation	PASSED	0.835 s
3	And login on the Agents Portal with username "hci" and password "legendary"	PASSED	1.055 s
4	And navigate to the Bookload Page	PASSED	3.662 s
5	And enter Billto as "TESTABC" From as "HCI02147" and To as "HCI02257"	PASSED	27.267 s
6	And in References Tab enter Container as "fsd" Chassis as "asf" and Empty Container as "xbc"	PASSED	2.336 s
7	And in References Tab enter ReferenceOne as "bxc" ReferenceTwo as "bbn" and RefOne as "nbvvc"	PASSED	1.146 s
8	And in Financial Information - Customer Charges Tab enter Freight Charges as "1000"	PASSED	0.287 s
9	And in Financial Information - Customer Charges Tab enter Fuel Surcharges Quantity as "1" and Rate as "100"	PASSED	0.458 s
10	And in Financial Information - Customer Charges Tab enter Daily Chassis Charges Quantity as "1" and Rate as "10"	PASSED	0.598 s
11	And in Financial Information - Independent Contractor Pay Tab pass the value "WCB" from the TractorOne Field, Freight Charges "14", Fuel Surcharges "11" and Daily Chassis Charges "3"	PASSED	1.298 s
12	And in Financial Information - Independent Contractor Pay Tab pass the value "57763" from the TractorTwo Field, Freight Charges "15", Fuel Surcharges "10" and Daily Chassis Charges "3"	PASSED	1.475 s
13	And in Financial Information - Independent Contractor Pay Tab pass the value "WCB" from the TractorThree Field, Freight Charges "15", Fuel Surcharges "10" and Daily Chassis Charges "3"	PASSED	4.345 s
14	And in Financial Information - Independent Contractor Pay Tab pass the value "WCB" from the TractorFour Field, Freight Charges "13", Fuel Surcharges "10" and Daily Chassis Charges "2"	PASSED	0.924 s
15	And in Financial Information - Independent Contractor Pay Tab pass the value "WCB" from the TractorFive Field, Freight Charges "14", Fuel Surcharges "11" and Daily Chassis Charges "3"	PASSED	1.012 s
16	And in Financial Information - Independent Contractor Pay Tab pass the value "57763" from the TractorSix Field, Freight Charges "15", Fuel Surcharges "10" and Daily Chassis Charges "3"	PASSED	0.926 s
17	And in Operations Information - Actual enter Date as "08/02/2022" and Time as "10:00"	PASSED	0.283 s
18	And in Operations Information - enter Delivery Appointment Date as "08/02/2022" and Time as "10:00"	PASSED	0.270 s

#	Step / Hook Details	Status	Duration
19	Then click on Book Load and validate if the Booking Number got generated	PASSED	11.955 s
20	And click on Bill Customer Pay Driver Button	PASSED	18.449 s
21	Then close all Open Browsers for Tractor Validation	PASSED	0.835 s

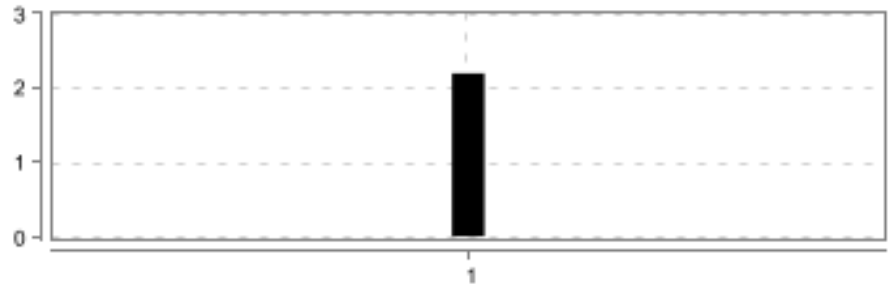

Bill Customer and Pay Driver Create Bill (Negative Scenario)

<div>FAILED</div> <div>DURATION - 48.931 s</div>		<div></div>	<div>Steps</div> <div>Total - 21</div> <div>Pass - 18</div> <div>Fail - 1</div> <div>Skip - 2</div>	<div></div>
/ 5:25:10.489 PM // 5:25:59.420 PM /				
BCPD Tractor Validation Feature				
@BCPDCreateBillNeg @Regression				

#	Step / Hook Details	Status	Duration
1	Given run test for "staging" on browser "chrome" for Tractor Validation	PASSED	1.205 s
2	And enter the url for Tractor Validation	PASSED	0.645 s
3	And login on the Agents Portal with username "hci" and password "legendary"	PASSED	0.855 s
4	And navigate to the Bookload Page	PASSED	2.464 s
5	And enter Billto as "TESTABC" From as "HCI02147" and To as "HCI02257"	PASSED	5.693 s
6	And in References Tab enter Container as "fsd" Chassis as "asf" and Empty Container as "xbc"	PASSED	2.477 s
7	And in References Tab enter ReferenceOne as "bxc" ReferenceTwo as "bbn" and RefOne as "nbvvc"	PASSED	1.310 s
8	And in Financial Information - Customer Charges Tab enter Freight Charges as "1000"	PASSED	0.417 s
9	And in Financial Information - Customer Charges Tab enter Fuel Surcharges Quantity as "1" and Rate as "100"	PASSED	0.532 s
10	And in Financial Information - Customer Charges Tab enter Daily Chassis Charges Quantity as "1" and Rate as "10"	PASSED	0.758 s
11	And in Financial Information - Independent Contractor Pay Tab pass the value "00001PD-PJ DUNCAN" from the TractorOne Field, Freight Charges "14", Fuel Surcharges "11" and Daily Chassis Charges "3"	PASSED	1.825 s
12	And in Financial Information - Independent Contractor Pay Tab pass the value "57763" from the TractorTwo Field, Freight Charges "15", Fuel Surcharges "10" and Daily Chassis Charges "3"	PASSED	1.398 s
13	And in Financial Information - Independent Contractor Pay Tab pass the value "00001PD-PJ DUNCAN" from the TractorThree Field, Freight Charges "15", Fuel Surcharges "10" and Daily Chassis Charges "3"	PASSED	4.302 s
14	And in Financial Information - Independent Contractor Pay Tab pass the value "WCB" from the TractorFour Field, Freight Charges "13", Fuel Surcharges "10" and Daily Chassis Charges "2"	PASSED	1.342 s
15	And in Financial Information - Independent Contractor Pay Tab pass the value "WCB" from the TractorFive Field, Freight	PASSED	1.575 s

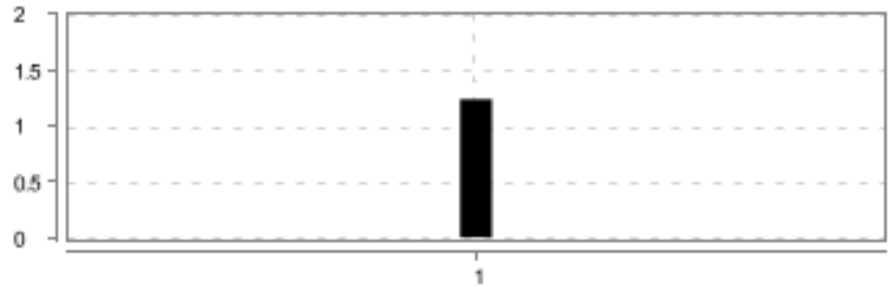

#	Step / Hook Details	Status	Duration
	Charges "14", Fuel Surcharges "11" and Daily Chassis Charges "3"		
16	And in Financial Information - Independent Contractor Pay Tab pass the value "57763" from the TractorSix Field, Freight Charges "15", Fuel Surcharges "10" and Daily Chassis Charges "3"	PASSED	1.093 s
17	And in Operations Information - Actual enter Date as "08/02/2022" and Time as "10:00"	PASSED	0.367 s
18	And in Operations Information - enter Delivery Appointment Date as "08/02/2022" and Time as "10:00"	PASSED	0.362 s
19	Then click on Book Load and validate if the Booking Number got generated for BCPD Negative Scenario "57763" "WCB"	FAILED	20.306 s
	<p>org.openqa.selenium.NoSuchElementException: no such element: Unable to locate element: {"method":"xpath","selector":"/html/body/div[1]/table/tbody"} (Session info: chrome=105.0.5195.102) For documentation on this error, please visit: http://seleniumhq.org/exceptions/no_such_element.html Build info: version: '3.11.0', revision: 'e59cfb3', time: '2018-03-11T20:26:55.152Z' System info: host: 'SCH-ITLT-50', ip: '192.168.0.20', os.name: 'Windows 10', os.arch: 'amd64', os.version: '10.0', java.version: '1.8.0_311' Driver info: org.openqa.selenium.chrome.ChromeDriver Capabilities {acceptInsecureCerts: false, browserName: chrome, browserVersion: 105.0.5195.102, chrome: {chromedriverVersion: 105.0.5195.52 (412c95e51883..., userDataDir: C:\Users\SMRITI~1\AppData\L..., goog:chromeOptions: {debuggerAddress: localhost:64683}, javascriptEnabled: true, networkConnectionEnabled: false, pageLoadStrategy: normal, platform: WINDOWS, platformName: WINDOWS, proxy: Proxy(), setWindowRect: true, strictFileInteractability: false, timeouts: {implicit: 0, pageLoad: 300000, script: 30000}, unhandledPromptBehavior: dismiss and notify, webauthn:extension:credBlob: true, webauthn:extension:largeBlob: true, webauthn:virtualAuthenticators: true} Session ID: 5845418c442b29156513f1f3c980778e *** Element info: {Using=xpath, value=/html/body/div[1]/table/tbody}</p> <p>at sun.reflect.NativeConstructorAccessorImpl.newInstance0(Native Method) at sun.reflect.NativeConstructorAccessorImpl.newInstance(NativeConstructorAccessorImpl.java:62) at sun.reflect.DelegatingConstructorAccessorImpl.newInstance(DelegatingConstructorAccessorImpl.java:45) at java.lang.reflect.Constructor.newInstance(Constructor.java:423) at org.openqa.selenium.remote.http.W3CHttpResponseCodec.createException(W3CHttpResponseCodec.java:187) at org.openqa.selenium.remote.http.W3CHttpResponseCodec.decode(W3CHttpResponseCodec.java:122) at org.openqa.selenium.remote.http.W3CHttpResponseCodec.decode(W3CHttpResponseCodec.java:49) at org.openqa.selenium.remote.HttpCommandExecutor.execute(HttpCommandExecutor.java:158) at org.openqa.selenium.remote.service.DriverCommandExecutor.execute(DriverCommandExecutor.java:83) at org.openqa.selenium.remote.RemoteWebDriver.execute(RemoteWebDriver.java:545) at org.openqa.selenium.remote.RemoteWebDriver.findElement(RemoteWebDriver.java:319) at org.openqa.selenium.remote.RemoteWebDriver.findElementByXPath(RemoteWebDriver.java:421) at org.openqa.selenium.By\$ByXPath.findElement(By.java:361) at org.openqa.selenium.remote.RemoteWebDriver.findElement(RemoteWebDriver.java:311) at stepDefinitions.BCPDTractorValidationStepDef. click_on_Book_Load_and_validate_if_the_Booking_Number_got_generated_for_BCPD_Negative_Scenario(BCPDTractorValidationStepDef. java:383) at ?.click on Book Load and validate if the Booking Number got generated for BCPD Negative Scenario "57763" "WCB"(file:///C:/Users/Smriti%20Dhugana/Documents/AP-RegressionSmritiBranchFORjenkins/src/test/resources/featureFiles/BCPDTractorValidation.feature:54) * Not displayable characters are replaced by '?'. </p>		
20	And click on Bill Customer Pay Driver Button for Negative Scenario	SKIPPED	0.000 s
21	Then close all Open Browsers for Tractor Validation	SKIPPED	0.000 s

Bill Customer and Pay Driver Bill Created validate on Database

<div>PASSED</div>	<div>DURATION - 2.192 s</div>	<div></div>	<div>Steps</div> <div>Total - 1</div> <div>Pass - 1</div> <div>Fail - 0</div> <div>Skip - 0</div>	<div></div>
<div>/ 5:25:59.430 PM // 5:26:01.622 PM /</div>				
<div>BCPD Tractor Validation Feature</div>				
<div>@Regression @BCPDOrderNumOnDB</div>				

#	Step / Hook Details	Status	Duration
1	Given validate the created Order Number for Bill Customer Pay Driver with Database Record "ebhstaging" and "[EBH].[dbo].[ORDERS]" "124021" "HCI" "TESTABC" "HCI02147" "HCI02257"	PASSED	2.192 s

Bill Customer and Pay Driver Bill Created validate on Database

<div>PASSED</div>	<div>DURATION - 1.238 s</div>	<div></div>	<div>Steps</div> <div>Total - 1</div> <div>Pass - 1</div> <div>Fail - 0</div> <div>Skip - 0</div>	<div></div>
<div>/ 5:26:01.635 PM // 5:26:02.873 PM /</div>				
<div>BCPD Tractor Validation Feature</div>				
<div>@Regression @BCPDOrderNumOnDB</div>				

#	Step / Hook Details	Status	Duration
1	Given validate the created Order Number for Bill Customer Pay Driver with Database Record "ebhstaging" and "[EBH].[dbo].[ORDERS]" "124024" "HCI" "TESTABC" "HCI02147" "HCI02257"	PASSED	1.238 s

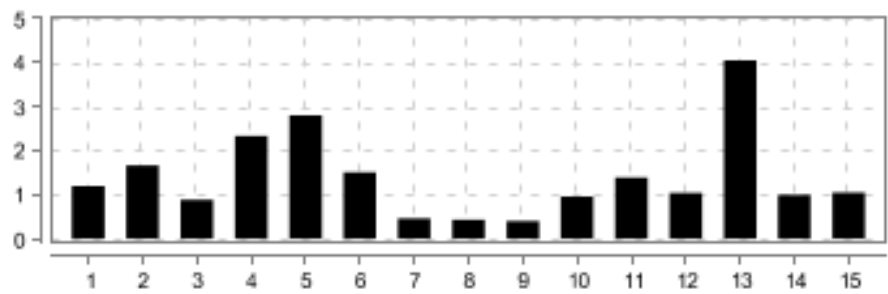
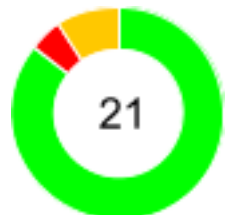
Pay Driver Only Create Bill (Positive Scenario)

PASSED	DURATION - 1 m 13.655 s		Steps Total - 21 Pass - 21 Fail - 0 Skip - 0	
/ 5:26:02.886 PM // 5:27:16.541 PM /				
BCPD Tractor Validation Feature				
@PDOnlyCreateBillPositive @Regression				

#	Step / Hook Details	Status	Duration
1	Given run test for "staging" on browser "chrome" for Tractor Validation	PASSED	2.902 s
2	And enter the url for Tractor Validation	PASSED	2.753 s
3	And login on the Agents Portal with username "hci" and password "legendary"	PASSED	2.829 s
4	And navigate to the Bookload Page	PASSED	10.368 s
5	And enter Billto as "TESTABC" From as "HCI02147" and To as "HCI02257"	PASSED	5.264 s
6	And in References Tab enter Container as "fsd" Chassis as "asf" and Empty Container as "xbc"	PASSED	2.915 s
7	And in References Tab enter ReferenceOne as "bxc" ReferenceTwo as "bbn" and RefOne as "nbvvc"	PASSED	1.191 s
8	And in Financial Information - Customer Charges Tab enter Freight Charges as "1000"	PASSED	0.286 s
9	And in Financial Information - Customer Charges Tab enter Fuel Surcharges Quantity as "1" and Rate as "100"	PASSED	0.522 s
10	And in Financial Information - Customer Charges Tab enter Daily Chassis Charges Quantity as "1" and Rate as "10"	PASSED	0.613 s
11	And in Financial Information - Independent Contractor Pay Tab pass the value "WCB" from the TractorOne Field, Freight Charges "14", Fuel Surcharges "11" and Daily Chassis Charges "3"	PASSED	1.439 s
12	And in Financial Information - Independent Contractor Pay Tab pass the value "57763" from the TractorTwo Field, Freight Charges "15", Fuel Surcharges "10" and Daily Chassis Charges "3"	PASSED	1.509 s
13	And in Financial Information - Independent Contractor Pay Tab pass the value "WCB" from the TractorThree Field, Freight Charges "15", Fuel Surcharges "10" and Daily Chassis Charges "3"	PASSED	4.224 s
14	And in Financial Information - Independent Contractor Pay Tab pass the value "WCB" from the TractorFour Field, Freight Charges "13", Fuel Surcharges "10" and Daily Chassis Charges "2"	PASSED	1.550 s
15	And in Financial Information - Independent Contractor Pay Tab pass the value "WCB" from the TractorFive Field, Freight Charges "14", Fuel Surcharges "11" and Daily Chassis Charges "3"	PASSED	1.461 s
16	And in Financial Information - Independent Contractor Pay Tab pass the value "57763" from the TractorSix Field, Freight Charges "15", Fuel Surcharges "10" and Daily Chassis Charges "3"	PASSED	0.960 s
17	And in Operations Information - Actual enter Date as "08/02/2022" and Time as "10:00"	PASSED	0.266 s
18	And in Operations Information - enter Delivery Appointment Date as "08/02/2022" and Time as "10:00"	PASSED	0.316 s
19	Then click on Book Load and validate if the Booking Number got generated	PASSED	12.196 s

#	Step / Hook Details	Status	Duration
20	And click on Pay Driver Only Button	PASSED	19.297 s
21	Then close all Open Browsers for Tractor Validation	PASSED	0.791 s

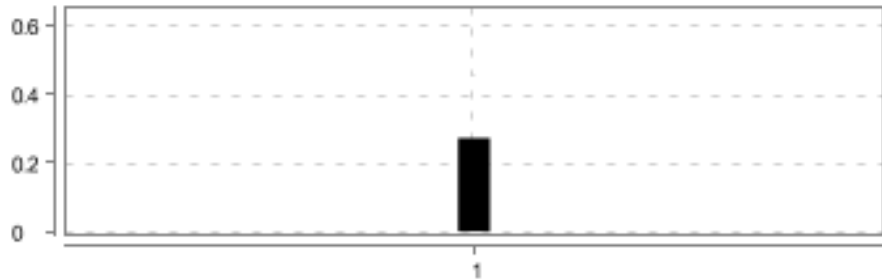

Pay Driver Only Create Bill (Negative Scenario)

<div>FAILED</div> <div>DURATION - 41.979 s</div>		<div></div>	<div>Steps</div> <div>Total - 21</div> <div>Pass - 18</div> <div>Fail - 1</div> <div>Skip - 2</div>	<div></div>
/ 5:27:16.581 PM // 5:27:58.560 PM /				
BCPD Tractor Validation Feature				
@PDOnlyCreateBillNeg @Regression				

#	Step / Hook Details	Status	Duration
1	Given run test for "staging" on browser "chrome" for Tractor Validation	PASSED	1.192 s
2	And enter the url for Tractor Validation	PASSED	1.665 s
3	And login on the Agents Portal with username "hci" and password "legendary"	PASSED	0.883 s
4	And navigate to the Bookload Page	PASSED	2.333 s
5	And enter Billto as "TESTABC" From as "HCI02147" and To as "HCI02257"	PASSED	2.797 s
6	And in References Tab enter Container as "fsd" Chassis as "asf" and Empty Container as "xbc"	PASSED	1.505 s
7	And in References Tab enter ReferenceOne as "bxc" ReferenceTwo as "bbn" and RefOne as "nbvvc"	PASSED	0.458 s
8	And in Financial Information - Customer Charges Tab enter Freight Charges as "1000"	PASSED	0.431 s
9	And in Financial Information - Customer Charges Tab enter Fuel Surcharges Quantity as "1" and Rate as "100"	PASSED	0.398 s
10	And in Financial Information - Customer Charges Tab enter Daily Chassis Charges Quantity as "1" and Rate as "10"	PASSED	0.956 s
11	And in Financial Information - Independent Contractor Pay Tab pass the value "00001PD-PJ DUNCAN" from the TractorOne Field, Freight Charges "14", Fuel Surcharges "11" and Daily Chassis Charges "3"	PASSED	1.384 s
12	And in Financial Information - Independent Contractor Pay Tab pass the value "57763" from the TractorTwo Field, Freight Charges "15", Fuel Surcharges "10" and Daily Chassis Charges "3"	PASSED	1.040 s
13	And in Financial Information - Independent Contractor Pay Tab pass the value "00001PD-PJ DUNCAN" from the TractorThree Field, Freight Charges "15", Fuel Surcharges "10" and Daily Chassis Charges "3"	PASSED	4.043 s
14	And in Financial Information - Independent Contractor Pay Tab pass the value "WCB" from the TractorFour Field, Freight Charges "13", Fuel Surcharges "10" and Daily Chassis Charges "2"	PASSED	0.998 s
15	And in Financial Information - Independent Contractor Pay Tab pass the value "WCB" from the TractorFive Field, Freight Charges "14", Fuel Surcharges "11" and Daily Chassis Charges "3"	PASSED	1.044 s

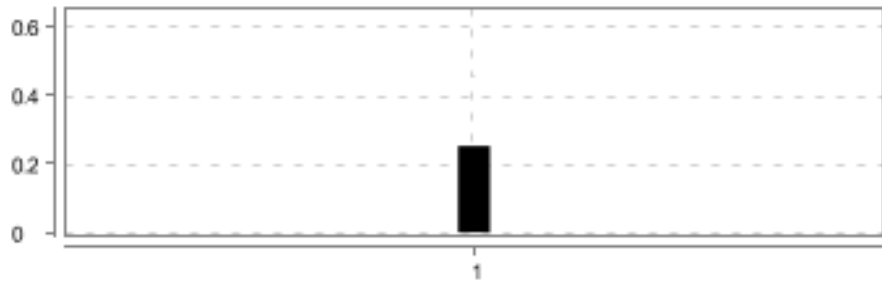

#	Step / Hook Details	Status	Duration
16	And in Financial Information - Independent Contractor Pay Tab pass the value "57763" from the TractorSix Field, Freight Charges "15", Fuel Surcharges "10" and Daily Chassis Charges "3"	PASSED	0.930 s
17	And in Operations Information - Actual enter Date as "08/02/2022" and Time as "10:00"	PASSED	0.246 s
18	And in Operations Information - enter Delivery Appointment Date as "08/02/2022" and Time as "10:00"	PASSED	0.245 s
19	Then click on Book Load and validate if the Booking Number got generated for Pay Driver Only Negative Scenario "57763" "WCB"	FAILED	19.428 s
	<p>org.openqa.selenium.NoSuchElementException: no such element: Unable to locate element: {"method":"xpath","selector":"/html/body/div[1]/table/tbody"} (Session info: chrome=105.0.5195.102) For documentation on this error, please visit: http://seleniumhq.org/exceptions/no_such_element.html Build info: version: '3.11.0', revision: 'e59cfb3', time: '2018-03-11T20:26:55.152Z' System info: host: 'SCH-ITLT-50', ip: '192.168.0.20', os.name: 'Windows 10', os.arch: 'amd64', os.version: '10.0', java.version: '1.8.0_311' Driver info: org.openqa.selenium.chrome.ChromeDriver Capabilities {acceptInsecureCerts: false, browserName: chrome, browserVersion: 105.0.5195.102, chrome: {chromedriverVersion: 105.0.5195.52 (412c95e51883..., userDataDir: C:\Users\SMRITI~1\AppData\Local..., goog:chromeOptions: {debuggerAddress: localhost:53189}, javascriptEnabled: true, networkConnectionEnabled: false, pageLoadStrategy: normal, platform: WINDOWS, platformName: WINDOWS, proxy: Proxy(), setWindowRect: true, strictFileInteractability: false, timeouts: {implicit: 0, pageLoad: 300000, script: 30000}, unhandledPromptBehavior: dismiss and notify, webauthn:extension:credBlob: true, webauthn:extension:largeBlob: true, webauthn:virtualAuthenticators: true} Session ID: 5cca6bfac825131185c2a341c9436a64 *** Element info: {Using=xpath, value=/html/body/div[1]/table/tbody}</p> <p>at sun.reflect.NativeConstructorAccessorImpl.newInstance0(Native Method) at sun.reflect.NativeConstructorAccessorImpl.newInstance(NativeConstructorAccessorImpl.java:62) at sun.reflect.DelegatingConstructorAccessorImpl.newInstance(DelegatingConstructorAccessorImpl.java:45) at java.lang.reflect.Constructor.newInstance(Constructor.java:423) at org.openqa.selenium.remote.http.W3CHttpResponseCodec.createException(W3CHttpResponseCodec.java:187) at org.openqa.selenium.remote.http.W3CHttpResponseCodec.decode(W3CHttpResponseCodec.java:122) at org.openqa.selenium.remote.http.W3CHttpResponseCodec.decode(W3CHttpResponseCodec.java:49) at org.openqa.selenium.remote.HttpCommandExecutor.execute(HttpCommandExecutor.java:158) at org.openqa.selenium.remote.service.DriverCommandExecutor.execute(DriverCommandExecutor.java:83) at org.openqa.selenium.remote.RemoteWebDriver.execute(RemoteWebDriver.java:545) at org.openqa.selenium.remote.RemoteWebDriver.findElement(RemoteWebDriver.java:319) at org.openqa.selenium.remote.RemoteWebDriver.findElementByXPath(RemoteWebDriver.java:421) at org.openqa.selenium.By\$ByXPath.findElement(By.java:361) at org.openqa.selenium.remote.RemoteWebDriver.findElement(RemoteWebDriver.java:311) at stepDefinitions.BCPDTractorValidationStepDef. click_on_Book_Load_and_validate_if_the_Booking_Number_got_generated_for_Pay_Driver_Only_Negative_Scenario(BCPDTractorValidationStepDef.java:720) at ?.click on Book Load and validate if the Booking Number got generated for Pay Driver Only Negative Scenario "57763" "WCB"(file:///C:/Users/Smriti%20Dhugana/Documents/AP-Regression%20smritiBranchFORjenkins/src/test/resources/featureFiles/BCPDTractorValidation.feature:136) * Not displayable characters are replaced by '?'. </p>		
20	And click on Pay Driver Only Button for Negative Scenario	SKIPPED	0.000 s
21	Then close all Open Browsers for Tractor Validation	SKIPPED	0.000 s

Pay Driver Only Bill Created validate on Database

<div>PASSED</div> <div>DURATION - 0.272 s</div>			<div>Steps</div> <div>Total - 1</div> <div>Pass - 1</div> <div>Fail - 0</div> <div>Skip - 0</div>	
/ 5:27:58.570 PM // 5:27:58.842 PM /				
BCPD Tractor Validation Feature				
@Regression @PDOnlyOrderNumOnDB				

#	Step / Hook Details	Status	Duration
1	Given validate the created Order Number for Pay Driver Only with Database Record "ebhstaging" and "[EBH].[dbo].[ORDERS]" "124022" "HCI" "TESTABC" "HCI02147" "HCI02257"	PASSED	0.272 s

Pay Driver Only Bill Created validate on Database

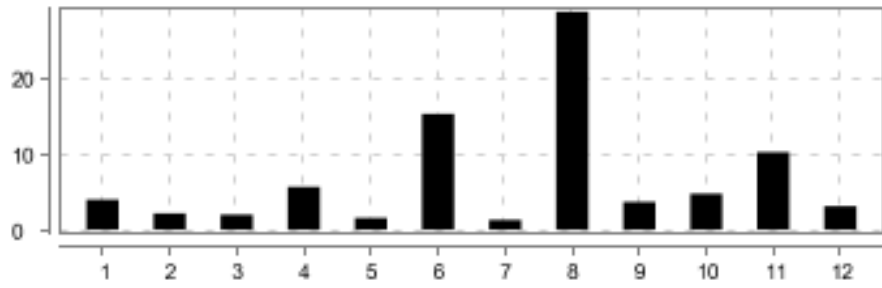

<div>PASSED</div> <div>DURATION - 0.252 s</div>			<div>Steps</div> <div>Total - 1</div> <div>Pass - 1</div> <div>Fail - 0</div> <div>Skip - 0</div>	
/ 5:27:58.855 PM // 5:27:59.107 PM /				
BCPD Tractor Validation Feature				
@Regression @PDOnlyOrderNumOnDB				

#	Step / Hook Details	Status	Duration
1	Given validate the created Order Number for Pay Driver Only with Database Record "ebhstaging" and "[EBH].[dbo].[ORDERS]" "124028" "HCI" "TESTABC" "HCI02147" "HCI02257"	PASSED	0.252 s

Basic File Maintenance Process Feature

<div>PASSED</div>	<div>DURATION - 1 m 45.979 s</div>	<div>Scenarios</div> <div>Total - 2</div> <div>Pass - 2</div> <div>Fail - 0</div> <div>Skip - 0</div>	<div><div></div><div>2</div></div>	<div>Steps</div> <div>Total - 20</div> <div>Pass - 20</div> <div>Fail - 0</div> <div>Skip - 0</div>	<div><div></div><div>20</div></div>
<div>/ 5:27:59.127 PM // 5:29:45.106 PM /</div>					

Validate Account File in Launch Environment

<div>PASSED</div>	<div>DURATION - 1 m 22.178 s</div>	<div></div>	<div>Steps</div> <div>Total - 12</div> <div>Pass - 12</div> <div>Fail - 0</div> <div>Skip - 0</div>	<div></div>
<div>/ 5:27:59.127 PM // 5:29:21.305 PM /</div>				
<div>Basic File Maintenance Process Feature</div>				
<div>@AccountFile @Regression</div>				

#	Step / Hook Details	Status	Duration
1	Given Run Test for "ebhlaunch" on Browser "chrome" and Enter the url for EBH Basic File Maintenance	PASSED	3.953 s
2	And Login to the Agents Portal with username "SMRITIDHUNGANA" and password "Legendary@1" for EBH Basic File Maintenance	PASSED	2.147 s
3	And Navigate to the Corporate Page on Main Menu and to the Basic File Maintenance page for EBH Basic File Maintenance	PASSED	2.005 s
4	And Navigate to the Account File page	PASSED	5.651 s
5	And Enter Agent/Location Code as "BAY" in Search In Box and click	PASSED	1.540 s
6	And Verify Bill-To is Checked on and get the Records Returned for "BAY"	PASSED	15.218 s
7	And Validate Records Returned on Bill-To with Database Record "ebhlaunch" and "[EBHLaunch].[dbo].[ACCOUNTS]" "BAY %" "BAY METAL INC"	PASSED	1.311 s
8	And Click on SH/CON, Verify SH/CON is Checked on and get the Records Returned for "BAY"	PASSED	28.645 s
9	And Validate Records Returned on SH/CON with Database Record "ebhlaunch" and "[EBHLaunch].[dbo].[ACCOUNTS]" "BAY %" "BJW00632"	PASSED	3.682 s
10	And Click Select of first column	PASSED	4.723 s
11	And Validate Table Header and Name on Account File Maintenance	PASSED	10.182 s
12	Then Close all open Browsers on EBH	PASSED	3.121 s

Validate Location File in Launch Environment

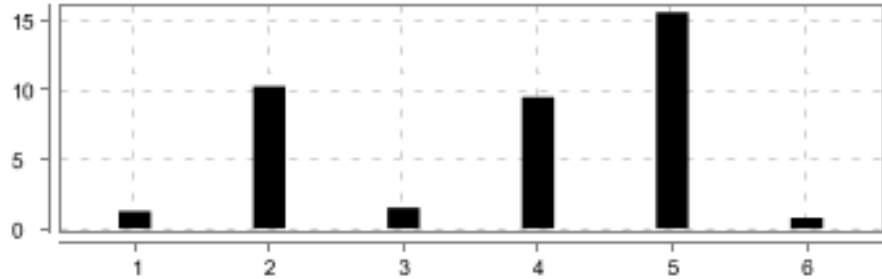

<div>PASSED</div> <div>DURATION - 23.762 s</div>		<div><table><thead><tr><th>Step</th><th>Duration (s)</th></tr></thead><tbody><tr><td>1</td><td>2.7</td></tr><tr><td>2</td><td>1.1</td></tr><tr><td>3</td><td>1.3</td></tr><tr><td>4</td><td>4.2</td></tr><tr><td>5</td><td>5.1</td></tr><tr><td>6</td><td>0.3</td></tr><tr><td>7</td><td>6.0</td></tr><tr><td>8</td><td>3.1</td></tr></tbody></table></div>	Step	Duration (s)	1	2.7	2	1.1	3	1.3	4	4.2	5	5.1	6	0.3	7	6.0	8	3.1	<div>Steps</div> <div>Total - 8</div> <div>Pass - 8</div> <div>Fail - 0</div> <div>Skip - 0</div> <div></div>
Step	Duration (s)																				
1	2.7																				
2	1.1																				
3	1.3																				
4	4.2																				
5	5.1																				
6	0.3																				
7	6.0																				
8	3.1																				
/ 5:29:21.344 PM // 5:29:45.106 PM /																					
Basic File Maintenance Process Feature																					
@LocationFile @Regression																					

#	Step / Hook Details	Status	Duration
1	Given Run Test for "ebhlaunch" on Browser "chrome" and Enter the url for EBH Basic File Maintenance	PASSED	2.695 s
2	And Login to the Agents Portal with username "SMRITIDHUNGANA" and password "Legendary@1" for EBH Basic File Maintenance	PASSED	1.088 s
3	And Navigate to the Corporate Page on Main Menu and to the Basic File Maintenance page for EBH Basic File Maintenance	PASSED	1.291 s
4	And Navigate to the Location File page	PASSED	4.176 s
5	And Enter Part of Location Name as "MACAR" and click	PASSED	5.107 s
6	And Validate Records Returned for Location File Maintenance with Database Record "ebhlaunch" and "[EBHLaunch].[dbo].[LOCATIONS]" "%MACAR%"	PASSED	0.310 s
7	And Click on Select and Validate Name, Status and AAR Rep	PASSED	6.013 s
8	Then Close all open Browsers on EBH	PASSED	3.079 s

Billing Feature

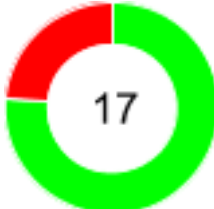
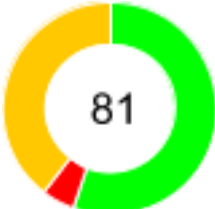
<div>PASSED</div>	<div>DURATION - 38.781 s</div>	<div>Scenarios</div> <div>Total - 1</div> <div>Pass - 1</div> <div>Fail - 0</div> <div>Skip - 0</div>	<div><div></div><div>1</div></div>	<div>Steps</div> <div>Total - 6</div> <div>Pass - 6</div> <div>Fail - 0</div> <div>Skip - 0</div>	<div><div></div><div>6</div></div>
<div>/ 5:29:45.150 PM // 5:30:23.931 PM /</div>					

Book a Load through Agents Portal in Staging Environment

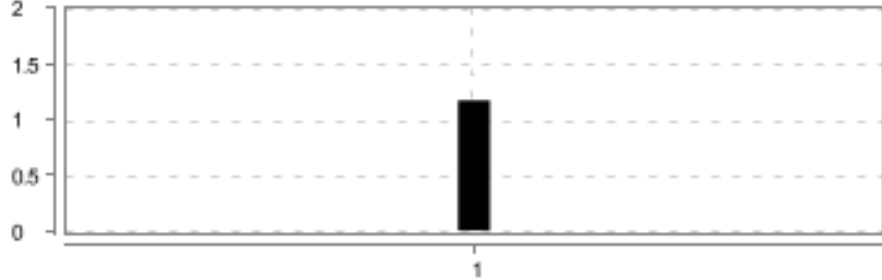

<div>PASSED</div>	<div>DURATION - 38.781 s</div>		<div>Steps</div> <div>Total - 6</div> <div>Pass - 6</div> <div>Fail - 0</div> <div>Skip - 0</div>	
<div>/ 5:29:45.150 PM // 5:30:23.931 PM /</div>				
<div>Billing Feature</div>				
<div>@BookLoadScenarioOutLine @Regression</div>				

#	Step / Hook Details	Status	Duration
1	Given run test for "launch" on browser "chrome"	PASSED	1.254 s
2	And enter the url	PASSED	10.221 s
3	And login on the agents portal with username "pss" and password "taffy"	PASSED	1.504 s
4	And navigate to the bookload page	PASSED	9.465 s
5	And enter billto as "ICARBGA" from as "WCH00741 " and to as "WCH00742"	PASSED	15.563 s
6	Then close all open browsers	PASSED	0.772 s

Equipment Console Process Feature

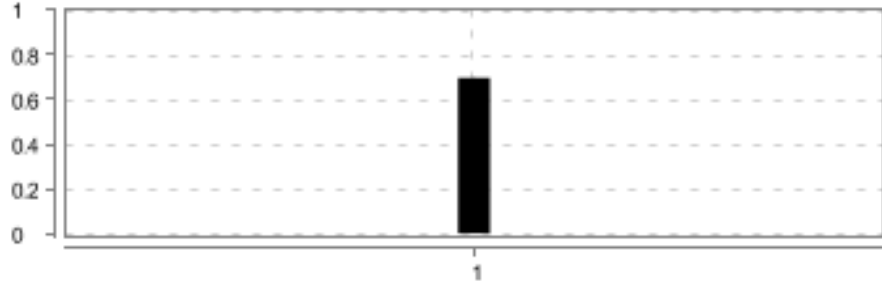

<div>FAILED</div> <div>DURATION - 1 m 27.931 s</div>		<div>Scenarios</div> <div>Total - 17</div> <div>Pass - 13</div> <div>Fail - 4</div> <div>Skip - 0</div>	<div></div>	<div>Steps</div> <div>Total - 81</div> <div>Pass - 45</div> <div>Fail - 4</div> <div>Skip - 32</div>	<div></div>
/ 5:30:23.970 PM // 5:31:51.901 PM /					

Identify INVOICE, for Agent Reimbursement Process on EQUIPMENT CONSOLE

<div>PASSED</div>	<div>DURATION - 1.171 s</div>		<div>Steps</div> <div>Total - 1</div> <div>Pass - 1</div> <div>Fail - 0</div> <div>Skip - 0</div>	
<div>/ 5:30:23.970 PM // 5:30:25.141 PM /</div>				
<div>Equipment Console Process Feature</div>				
<div>@IdentifyINVOICEforAgentReimbursement</div> <div>@Regression @EquipmentConsole</div>				

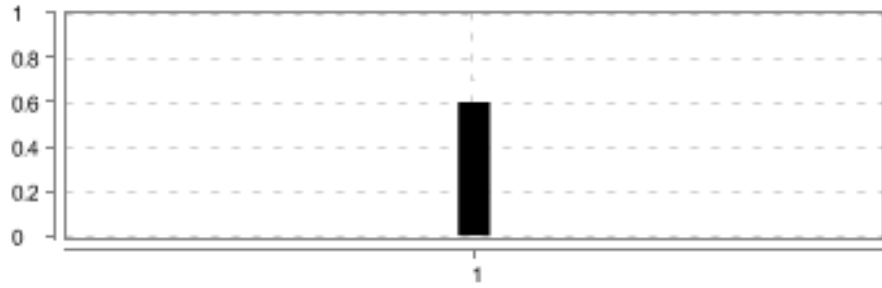

#	Step / Hook Details	Status	Duration
1	Given Locate a Record from Database, Agent Status must have a Status of Agent Review or Corp Review "ebhlaunch" "[Evans]. [dbo].[InvoiceRegisterRecord]" "01/01/2022"	PASSED	1.170 s

Identify INVOICE, Test for Agent without a record on the Agent_Settlement_Info Table, Agent Reimbursements

PASSED	DURATION - 0.697 s		Steps Total - 1 Pass - 1 Fail - 0 Skip - 0	
/ 5:30:25.154 PM // 5:30:25.851 PM /				
Equipment Console Process Feature				
@IdentifyINVOICEforAgentReimbursementTestForAgentWithoutRecordOnAgentSettlementInfoTable @Regression @EquipmentConsole				

#	Step / Hook Details	Status	Duration
1	Given Locate a Record to test from Database, Must have a Corp Status of Agent Review or Corp Review "ebhlaunch" "[Evans]. [dbo].[InvoiceRegisterRecord]" "01/01/2022"	PASSED	0.697 s

Identify INVOICE, Test for Agent without a record on the Agent_Settlement_Info Table, Agent Reimbursements

PASSED	DURATION - 0.600 s		Steps Total - 1 Pass - 1 Fail - 0 Skip - 0	
/ 5:31:08.721 PM // 5:31:09.321 PM /				
Equipment Console Process Feature				
@IdentifyINVOICEforAgentReimbursementTestForAgentWithoutRecordOnAgentSettlementInfoTable @Regression @EquipmentConsole *				

#	Step / Hook Details	Status	Duration
1	Given Locate a Record to test from Database, Must have a Corp Status of Agent Review or Corp Review "ebhlaunch" "[Evans]. [dbo].[InvoiceRegisterRecord]" "01/01/2022"	PASSED	0.600 s

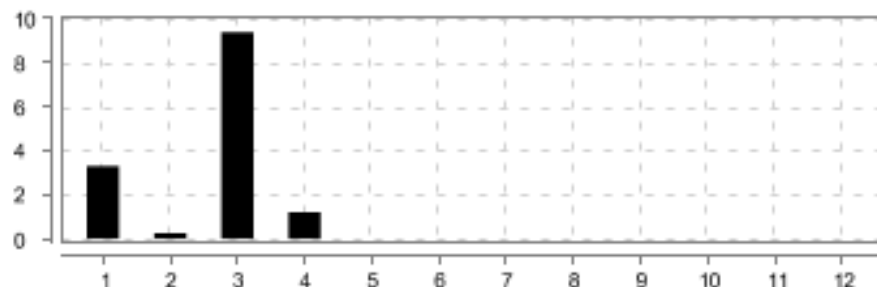
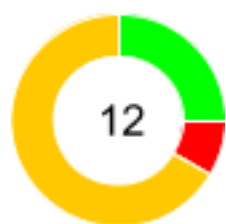
Test for Agent without a record on the Agent_Settlement_Info table, Agent Reimbursements

FAILED	DURATION - 19.043 s	<table border="1"><thead><tr><th>Step</th><th>Duration (s)</th></tr></thead><tbody><tr><td>1</td><td>11.046</td></tr><tr><td>2</td><td>0.408</td></tr><tr><td>3</td><td>6.377</td></tr><tr><td>4</td><td>1.209</td></tr></tbody></table>	Step	Duration (s)	1	11.046	2	0.408	3	6.377	4	1.209	<div>Steps</div> <div>Total - 12</div> <div>Pass - 3</div> <div>Fail - 1</div> <div>Skip - 8</div> <div><div>12</div></div>
Step	Duration (s)												
1	11.046												
2	0.408												
3	6.377												
4	1.209												
/ 5:30:25.864 PM // 5:30:44.907 PM /													
Equipment Console Process Feature													
@Regression @EquipmentConsole @AgentReimbursementTestForAgentWithoutRecordOn- AgentSettlementInfoTable													

#	Step / Hook Details	Status	Duration
1	Given Run Test for "eclaunch" on Browser "chrome" and Enter the url for Equipment Console	PASSED	11.046 s
2	And Login to the Portal with USERNAME "eqpb" and PASSWORD "taffy" for Equipment Console	PASSED	0.408 s
3	And Click on NO on alert	PASSED	6.377 s
4	And Enter Invoice Number "JH202204081615DM" in Search Criteria on Equipment Console Interface and Click Refresh org.openqa.selenium.ElementClickInterceptedException: element click intercepted: Element is not clickable at point (562, 570). Other element would receive the click: <input type="text" id="end" autocomplete="off" onkeyup="ValidateDatePickerValue(event)" maxlength="10" placeholder="MM/DD/YYYY" style="width:120px;" class="hasDatepicker"> (Session info: chrome=105.0.5195.102) Build info: version: '3.11.0', revision: 'e59cfb3', time: '2018-03-11T20:26:55.152Z' System info: host: 'SCH-ITLT-50', ip: '192.168.0.20', os.name: 'Windows 10', os.arch: 'amd64', os.version: '10.0', java.version: '1.8.0_311' Driver info: org.openqa.selenium.chrome.ChromeDriver Capabilities {acceptInsecureCerts: false, browserName: chrome, browserVersion: 105.0.5195.102, chrome: {chromedriverVersion: 105.0.5195.52 (412c95e51883..., userDataDir: C:\Users\SMRITI~1\AppData\Local..., goog:chromeOptions: {debuggerAddress: localhost:53413}, javascriptEnabled: true, networkConnectionEnabled: false, pageLoadStrategy: normal, platform: WINDOWS, platformName: WINDOWS, proxy: Proxy(), setWindowRect: true, strictFileInteractability: false, timeouts: {implicit: 0, pageLoad: 300000, script: 30000}, unhandledPromptBehavior: dismiss and notify, webauthn:extension:credBlob: true, webauthn:extension:largeBlob: true, webauthn:virtualAuthenticators: true} Session ID: f1f54af2fcfbf40095f002923858ae4fd at sun.reflect.NativeConstructorAccessorImpl.newInstance0(Native Method) at sun.reflect.NativeConstructorAccessorImpl.newInstance(NativeConstructorAccessorImpl.java:62) at sun.reflect.DelegatingConstructorAccessorImpl.newInstance(DelegatingConstructorAccessorImpl.java:45) at java.lang.reflect.Constructor.newInstance(Constructor.java:423) at org.openqa.selenium.remote.http.W3CHttpResponseCodec.createException(W3CHttpResponseCodec.java:187) at org.openqa.selenium.remote.http.W3CHttpResponseCodec.decode(W3CHttpResponseCodec.java:122) at org.openqa.selenium.remote.http.W3CHttpResponseCodec.decode(W3CHttpResponseCodec.java:49) at org.openqa.selenium.remote.HttpCommandExecutor.execute(HttpCommandExecutor.java:158) at org.openqa.selenium.remote.service.DriverCommandExecutor.execute(DriverCommandExecutor.java:83) at org.openqa.selenium.remote.RemoteWebDriver.execute(RemoteWebDriver.java:545) at org.openqa.selenium.remote.RemoteWebElement.execute(RemoteWebElement.java:279) at org.openqa.selenium.remote.RemoteWebElement.click(RemoteWebElement.java:83) at stepDefinitions.EquipmentConsoleAgentAdjustmentsStepDef. enter_Invoice_Number_in_Search_Criteria_on_Equipment_Console_Interface_and_Click_Refresh(EquipmentConsoleAgentAdjustmentsStepDef.java:725)	FAILED	1.209 s

#	Step / Hook Details	Status	Duration
	at ?.Enter Invoice Number "JH202204081615DM" in Search Criteria on Equipment Console Interface and Click Refresh(file:///C:/Users/Smriti%20Dhugana/Documents/AP-RegressionSmritiBranchFORjenkins/src/test/resources/featureFiles/EquipmentConsoleAgentAdjustments.feature:67) * Not displayable characters are replaced by '?'. 5 And Select a record that has a Corp Status = Corp Review or Agent Review "CorpReview"		
5	And Select a record that has a Corp Status = Corp Review or Agent Review "CorpReview"	SKIPPED	0.000 s
6	And Select Agent Reimbursement	SKIPPED	0.000 s
7	And Verify Notes Column has the Customer Number, Chassis No and Container No, Prefilled in the notes column	SKIPPED	0.000 s
8	And Enter Amount OR Days, Effective Date = Todays Date "300" "07-15-2022"	SKIPPED	0.001 s
9	And Enter something into the Notes Column "Automation Testing Done" and Select Go, Select Yes, Select OK	SKIPPED	0.000 s
10	And Select X to Close Agent Reimbursement Form	SKIPPED	0.000 s
11	And Conform Equipment Console Main Form is Displayed and Agent Status and Corp Status remained the same	SKIPPED	0.000 s
12	Then Close all open Browsers for Equipment Console	SKIPPED	0.000 s

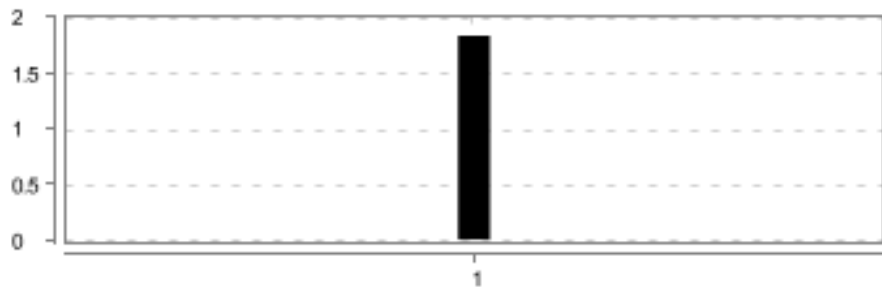

Test for Agent without a record on the Agent_Settlement_Info table, Agent Reimbursements

FAILED		DURATION - 14.127 s	
/ 5:31:09.335 PM // 5:31:23.462 PM /			
Equipment Console Process Feature			
@Regression @EquipmentConsole @AgentReimbursementTestForAgentWithoutRecordOn- AgentSettlementInfoTable *			
		<div>Steps</div> <div>Total - 12</div> <div>Pass - 3</div> <div>Fail - 1</div> <div>Skip - 8</div>	
			

#	Step / Hook Details	Status	Duration
1	Given Run Test for "eclaunch" on Browser "chrome" and Enter the url for Equipment Console	PASSED	3.301 s
2	And Login to the Portal with USERNAME "eqpb" and PASSWORD "taffy" for Equipment Console	PASSED	0.257 s
3	And Click on NO on alert	PASSED	9.357 s
4	And Enter Invoice Number "JH202204081615DM" in Search Criteria on Equipment Console Interface and Click Refresh org.openqa.selenium.ElementClickInterceptedException: element click intercepted: Element is not clickable at point (562, 570). Other element would receive the click: <input type="text" id="end" autocomplete="off" onkeyup="ValidateDatePickerValue(event)" maxlength="10" placeholder="MM/DD/YYYY" style="width:120px;" class="hasDatepicker"> (Session info: chrome=105.0.5195.102) Build info: version: '3.11.0', revision: 'e59cfb3', time: '2018-03-11T20:26:55.152Z' System info: host: 'SCH-ITLT-50', ip: '192.168.0.20', os.name: 'Windows 10', os.arch: 'amd64', os.version: '10.0', java.version: '1.8.0_311' Driver info: org.openqa.selenium.chrome.ChromeDriver Capabilities {acceptInsecureCerts: false, browserName: chrome, browserVersion: 105.0.5195.102, chrome: {chromedriverVersion: 105.0.5195.52 (412c95e51883..., userDataDir: C:\Users\SMRITI~1\AppData\Local..., goog:chromeOptions: {debuggerAddress: localhost:53487}, javascriptEnabled: true,	FAILED	1.209 s

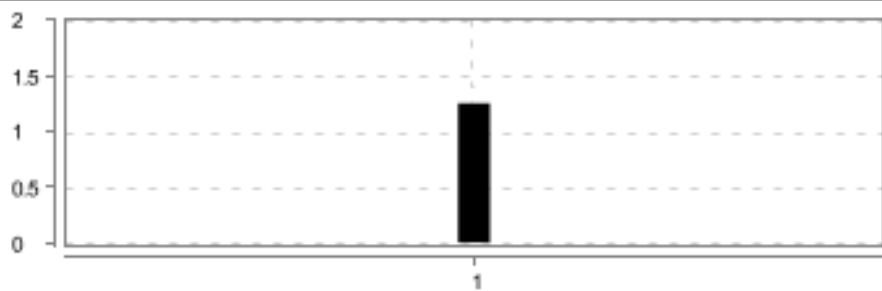

#	Step / Hook Details	Status	Duration
	<p>networkConnectionEnabled: false, pageLoadStrategy: normal, platform: WINDOWS, platformName: WINDOWS, proxy: Proxy(), setWindowRect: true, strictFileInteractability: false, timeouts: {implicit: 0, pageLoad: 300000, script: 30000}, unhandledPromptBehavior: dismiss and notify, webauthn:extension:credBlob: true, webauthn:extension:largeBlob: true, webauthn:virtualAuthenticators: true} Session ID: 198b55e0b8465eec47f469b91f40fe72</p> <p>at sun.reflect.NativeConstructorAccessorImpl.newInstance0(Native Method) at sun.reflect.NativeConstructorAccessorImpl.newInstance(NativeConstructorAccessorImpl.java:62) at sun.reflect.DelegatingConstructorAccessorImpl.newInstance(DelegatingConstructorAccessorImpl.java:45) at java.lang.reflect.Constructor.newInstance(Constructor.java:423) at org.openqa.selenium.remote.http.W3CHttpResponseCodec.createException(W3CHttpResponseCodec.java:187) at org.openqa.selenium.remote.http.W3CHttpResponseCodec.decode(W3CHttpResponseCodec.java:122) at org.openqa.selenium.remote.http.W3CHttpResponseCodec.decode(W3CHttpResponseCodec.java:49) at org.openqa.selenium.remote.HttpCommandExecutor.execute(HttpCommandExecutor.java:158) at org.openqa.selenium.remote.service.DriverCommandExecutor.execute(DriverCommandExecutor.java:83) at org.openqa.selenium.remote.RemoteWebDriver.execute(RemoteWebDriver.java:545) at org.openqa.selenium.remote.RemoteWebElement.execute(RemoteWebElement.java:279) at org.openqa.selenium.remote.RemoteWebElement.click(RemoteWebElement.java:83) at stepDefinitions.EquipmentConsoleAgentAdjustmentsStepDef. enter_Invoice_Number_in_Search_Criteria_on_Equipment_Console_Interface_and_Click_Refresh(EquipmentConsoleAgentAdjustmentsStepDef.java:725) at ?.Enter Invoice Number "JH202204081615DM" in Search Criteria on Equipment Console Interface and Click Refresh(file:///C:/Users/Smriti%20Dhugana/Documents/AP-RegressionSmritiBranchFORjenkins/src/test/resources/featureFiles/EquipmentConsoleTractorAdjustments.feature:64) * Not displayable characters are replaced by '?'. </p>		
5	And Select a record that has a Corp Status = Corp Review or Agent Review "CorpReview"	SKIPPED	0.000 s
6	And Select Agent Reimbursement	SKIPPED	0.000 s
7	And Verify Notes Column has the Customer Number, Chassis No and Container No, Prefilled in the notes column	SKIPPED	0.000 s
8	And Enter Amount OR Days, Effective Date = Todays Date "300" "07-15-2022"	SKIPPED	0.000 s
9	And Enter something into the Notes Column "Automation Testing Done" and Select Go, Select Yes, Select OK	SKIPPED	0.000 s
10	And Select X to Close Agent Reimbursement Form	SKIPPED	0.000 s
11	And Conform Equipment Console Main Form is Displayed and Agent Status and Corp Status remained the same	SKIPPED	0.000 s
12	Then Close all open Browsers for Equipment Console	SKIPPED	0.000 s

Identify INVOICE, for Agent Deduction Process

<div>PASSED</div>	<div>DURATION - 1.834 s</div>		<div>Steps</div> <div>Total - 1</div> <div>Pass - 1</div> <div>Fail - 0</div> <div>Skip - 0</div>	
<div>/ 5:30:44.919 PM // 5:30:46.753 PM /</div>				
<div>Equipment Console Process Feature</div>				
<div>@IdentifyINVOICEforAgentDeduction @Regression</div> <div>@EquipmentConsole</div>				

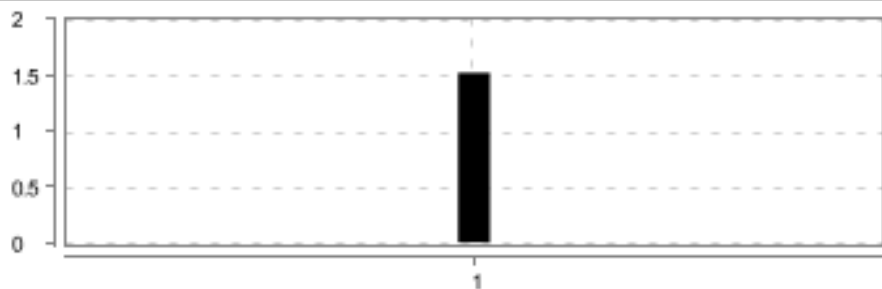

#	Step / Hook Details	Status	Duration
1	Given Locate a Record from Database for Agent Deduction Process, Agent Status must have a Status of Agent Review "ebhlaunch" "[Evans].[dbo].[InvoiceRegisterRecord]" "01/01/2022"	PASSED	1.834 s

Identify INVOICE, for Agent Deduction Process

<div>PASSED</div>	<div>DURATION - 1.254 s</div>	<div></div>	<div>Steps</div> <div>Total - 1</div> <div>Pass - 1</div> <div>Fail - 0</div> <div>Skip - 0</div>	<div></div>
<div>/ 5:31:23.473 PM // 5:31:24.727 PM /</div>				
<div>Equipment Console Process Feature</div>				
<div>@IdentifyINVOICEforAgentDeduction @Regression</div> <div>@EquipmentConsole</div> <div>@IdentifyINVOICEforTractorReimbursement</div>				


#	Step / Hook Details	Status	Duration
1	Given Locate a Record from Database for Agent Deduction Process, Agent Status must have a Status of Agent Review "ebhlaunch" "[Evans].[dbo].[InvoiceRegisterRecord]" "01/01/2022"	PASSED	1.253 s

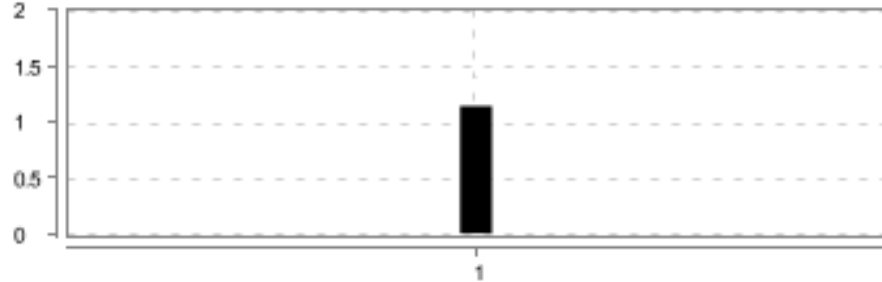
Identify INVOICE, Test for Agent without a record on the Agent_Settlement_Info table, Agent Deduction

<div>PASSED</div>	<div>DURATION - 1.519 s</div>	<div></div>	<div>Steps</div> <div>Total - 1</div> <div>Pass - 1</div> <div>Fail - 0</div> <div>Skip - 0</div>	<div></div>
<div>/ 5:30:46.764 PM // 5:30:48.283 PM /</div>				
<div>Equipment Console Process Feature</div>				
<div>@IdentifyINVOICEforAgentDeductionTestForAgentWithoutRecordOnAgentSettlementInfoTable @Regression @EquipmentConsole</div>				

#	Step / Hook Details	Status	Duration
1	Given Locate a Record to test from Database, select a record that has Corp Status = Corp Review "ebhlaunch" "[Evans].[dbo].[InvoiceRegisterRecord]" "01/01/2022"	PASSED	1.519 s

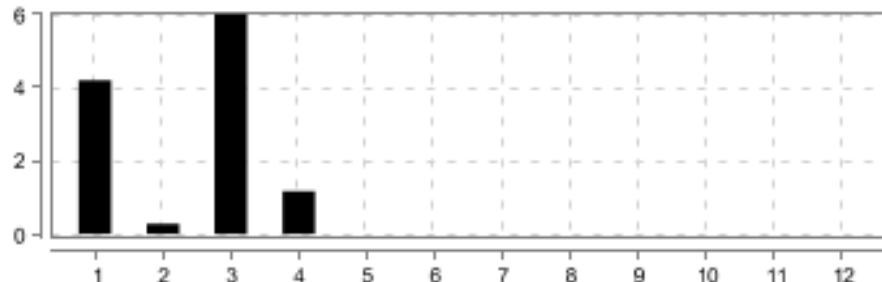
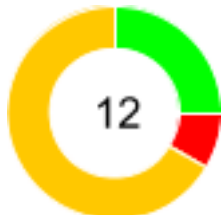
Identify INVOICE, Test for Agent without a record on the Agent_Settlement_Info table, Agent Deduction

PASSED	DURATION - 1.142 s	<div>Steps</div> <div>Total - 1</div> <div>Pass - 1</div> <div>Fail - 0</div> <div>Skip - 0</div> <div></div>
/ 5:31:24.737 PM // 5:31:25.879 PM /		
Equipment Console Process Feature		
@IdentifyINVOICEforAgentDeductionTestForAgentWithoutRecordOnAgentSettlementInfoTable @Regression @EquipmentConsole *		


--

#	Step / Hook Details	Status	Duration
1	Given Locate a Record to test from Database, select a record that has Corp Status = Corp Review "ebhlaunch" "[Evans].[dbo].[InvoiceRegisterRecord]" "01/01/2022"	PASSED	1.142 s

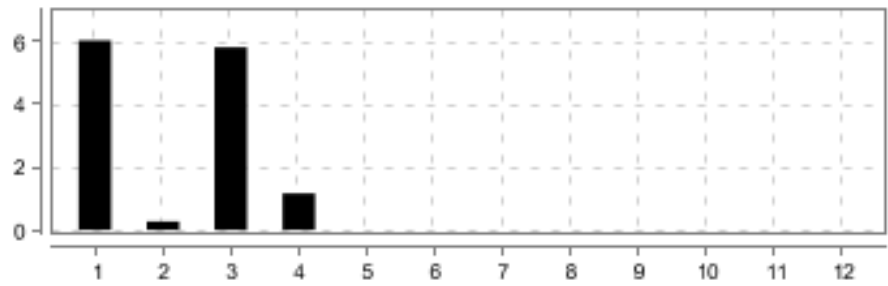
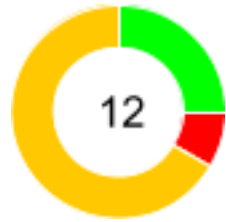
Test for Agent without a record on the Agent_Settlement_Info table, Agent Deduction

FAILED	DURATION - 11.638 s	 <p>Steps Total - 12 Pass - 3 Fail - 1 Skip - 8</p> 
/ 5:30:48.302 PM // 5:30:59.940 PM /		
Equipment Console Process Feature		
@Regression @EquipmentConsole @AgentDeductionTestForAgentWithoutRecordOnAgentSettlementInfoTable		

#	Step / Hook Details	Status	Duration
1	Given Run Test for "eclaunch" on Browser "chrome" and Enter the url for Equipment Console	PASSED	4.194 s
2	And Login to the Portal with USERNAME "eqpb" and PASSWORD "taffy" for Equipment Console	PASSED	0.275 s
3	And Click on NO on alert	PASSED	5.999 s
4	And Enter Invoice Number "JH202204081630CH" in Search Criteria on Equipment Console and Click Refresh	FAILED	1.166 s
	org.openqa.selenium.ElementClickInterceptedException: element click intercepted: Element is not clickable at point (562, 570). Other element would receive the click: <input type="text" id="end" autocomplete="off" onkeyup="ValidateDatePickerValue(event)" maxlength="10" placeholder="MM/DD/		

#	Step / Hook Details	Status	Duration
	<p>YYYY" style="width:120px;" class="hasDatepicker"> (Session info: chrome=105.0.5195.102) Build info: version: '3.11.0', revision: 'e59cfb3', time: '2018-03-11T20:26:55.152Z' System info: host: 'SCH-ITLT-50', ip: '192.168.0.20', os.name: 'Windows 10', os.arch: 'amd64', os.version: '10.0', java.version: '1.8.0_311' Driver info: org.openqa.selenium.chrome.ChromeDriver Capabilities {acceptInsecureCerts: false, browserName: chrome, browserVersion: 105.0.5195.102, chrome: {chromedriverVersion: 105.0.5195.52 (412c95e51883..., userDataDir: C:\Users\SMRITI~1\AppData\Local\..., goog:chromeOptions: {debuggerAddress: localhost:53446}, javascriptEnabled: true, networkConnectionEnabled: false, pageLoadStrategy: normal, platform: WINDOWS, platformName: WINDOWS, proxy: Proxy(), setWindowRect: true, strictFileInteractability: false, timeouts: {implicit: 0, pageLoad: 300000, script: 30000}, unhandledPromptBehavior: dismiss and notify, webauthn:extension:credBlob: true, webauthn:extension:largeBlob: true, webauthn:virtualAuthenticators: true} Session ID: 9db0ed59f34cfda30bba43c4acbcd81</p> <p>at sun.reflect.NativeConstructorAccessorImpl.newInstance0(Native Method) at sun.reflect.NativeConstructorAccessorImpl.newInstance(NativeConstructorAccessorImpl.java:62) at sun.reflect.DelegatingConstructorAccessorImpl.newInstance(DelegatingConstructorAccessorImpl.java:45) at java.lang.reflect.Constructor.newInstance(Constructor.java:423) at org.openqa.selenium.remote.http.W3CHttpResponseCodec.createException(W3CHttpResponseCodec.java:187) at org.openqa.selenium.remote.http.W3CHttpResponseCodec.decode(W3CHttpResponseCodec.java:122) at org.openqa.selenium.remote.http.W3CHttpResponseCodec.decode(W3CHttpResponseCodec.java:49) at org.openqa.selenium.remote.HttpCommandExecutor.execute(HttpCommandExecutor.java:158) at org.openqa.selenium.remote.service.DriverCommandExecutor.execute(DriverCommandExecutor.java:83) at org.openqa.selenium.remote.RemoteWebDriver.execute(RemoteWebDriver.java:545) at org.openqa.selenium.remote.RemoteWebElement.execute(RemoteWebElement.java:279) at org.openqa.selenium.remote.RemoteWebElement.click(RemoteWebElement.java:83) at stepDefinitions.EquipmentConsoleAgentAdjustmentsStepDef. enter_Invoice_Number_in_Search_Criteria_on_Equipment_Console_and_Click_Refresh(EquipmentConsoleAgentAdjustmentsStepDef. java:1474) at ?.Enter Invoice Number "JH202204081630CH" in Search Criteria on Equipment Console and Click Refresh(file:///C:/Users/ Smriti%20Dhugana/Documents/AP-RegressionSmritiBranchFORjenkins/src/test/resources/featureFiles/EquipmentConsoleAgentAdjustments. feature:148) * Not displayable characters are replaced by '?'. </p>		
5	And Select a record that has a Corp Status = Corp Review or Agent Review "CorpReview"	SKIPPED	0.001 s
6	And Select Agent Deduct	SKIPPED	0.000 s
7	And Verify Notes Column has the Customer No, Chassis No and Container No, Prefilled in the Notes Column	SKIPPED	0.000 s
8	And Enter Amount OR No of Days, Effective Date = Todays Date "450" "05-31-2022"	SKIPPED	0.000 s
9	And Enter some notes into the Notes Column "Automation Testing Done" and Select Go, Select Yes, Select OK	SKIPPED	0.000 s
10	And Select X to Close Agent Deduction Form	SKIPPED	0.000 s
11	And Conform Equipment Console Main Form is Displayed and Agent Status and Corp Status remained the Same	SKIPPED	0.001 s
12	Then Close all open Browsers for Equipment Console	SKIPPED	0.000 s



Test for Agent without a record on the Agent_Settlement_Info table, Agent Deduction

FAILED	DURATION - 13.293 s		Steps Total - 12 Pass - 3 Fail - 1 Skip - 8	
/ 5:31:25.894 PM // 5:31:39.187 PM /				
Equipment Console Process Feature				
@Regression @EquipmentConsole @IdentifyINVOICEforTractorReimbursement @AgentDeductionTestForAgentWithoutRecordOnAge *				

#	Step / Hook Details	Status	Duration
1	Given Run Test for "eclaunch" on Browser "chrome" and Enter the url for Equipment Console	PASSED	6.031 s
2	And Login to the Portal with USERNAME "eqpb" and PASSWORD "taffy" for Equipment Console	PASSED	0.274 s
3	And Click on NO on alert	PASSED	5.815 s
4	And Enter Invoice Number "JH202204081630CH" in Search Criteria on Equipment Console and Click Refresh <pre>org.openqa.selenium.ElementClickInterceptedException: element click intercepted: Element is not clickable at point (562, 570). Other element would receive the click: <input type="text" id="end" autocomplete="off" onkeyup="ValidateDatePickerValue(event)" maxlength="10" placeholder="MM/DD/YYYY" style="width:120px;" class="hasDatepicker"> (Session info: chrome=105.0.5195.102) Build info: version: '3.11.0', revision: 'e59cfb3', time: '2018-03-11T20:26:55.152Z' System info: host: 'SCH-ITLT-50', ip: '192.168.0.20', os.name: 'Windows 10', os.arch: 'amd64', os.version: '10.0', java.version: '1.8.0_311' Driver info: org.openqa.selenium.chrome.ChromeDriver Capabilities {acceptInsecureCerts: false, browserName: chrome, browserVersion: 105.0.5195.102, chrome: {chromedriverVersion: 105.0.5195.52 (412c95e51883..., userDataDir: C:\Users\SMRITI~1\AppData\Local..., goog:chromeOptions: {debuggerAddress: localhost:53511}, javascriptEnabled: true, networkConnectionEnabled: false, pageLoadStrategy: normal, platform: WINDOWS, platformName: WINDOWS, proxy: Proxy(), setWindowRect: true, strictFileInteractability: false, timeouts: {implicit: 0, pageLoad: 300000, script: 30000}, unhandledPromptBehavior: dismiss and notify, webauthn:extension:credBlob: true, webauthn:extension:largeBlob: true, webauthn:virtualAuthenticators: true} Session ID: 1dd7782f08c0b322cd71b7fd1dc60f1f at sun.reflect.NativeConstructorAccessorImpl.newInstance0(Native Method) at sun.reflect.NativeConstructorAccessorImpl.newInstance(NativeConstructorAccessorImpl.java:62) at sun.reflect.DelegatingConstructorAccessorImpl.newInstance(DelegatingConstructorAccessorImpl.java:45) at java.lang.reflect.Constructor.newInstance(Constructor.java:423) at org.openqa.selenium.remote.http.W3CHttpResponseCodec.createException(W3CHttpResponseCodec.java:187) at org.openqa.selenium.remote.http.W3CHttpResponseCodec.decode(W3CHttpResponseCodec.java:122) at org.openqa.selenium.remote.http.W3CHttpResponseCodec.decode(W3CHttpResponseCodec.java:49) at org.openqa.selenium.remote.HttpCommandExecutor.execute(HttpCommandExecutor.java:158) at org.openqa.selenium.remote.service.DriverCommandExecutor.execute(DriverCommandExecutor.java:83) at org.openqa.selenium.remote.RemoteWebDriver.execute(RemoteWebDriver.java:545) at org.openqa.selenium.remote.RemoteWebElement.execute(RemoteWebElement.java:279) at org.openqa.selenium.remote.RemoteWebElement.click(RemoteWebElement.java:83) at stepDefinitions.EquipmentConsoleAgentAdjustmentsStepDef. enter_Invoice_Number_in_Search_Criteria_on_Equipment_Console_and_Click_Refresh(EquipmentConsoleAgentAdjustmentsStepDef. java:1474)</pre>	FAILED	1.169 s

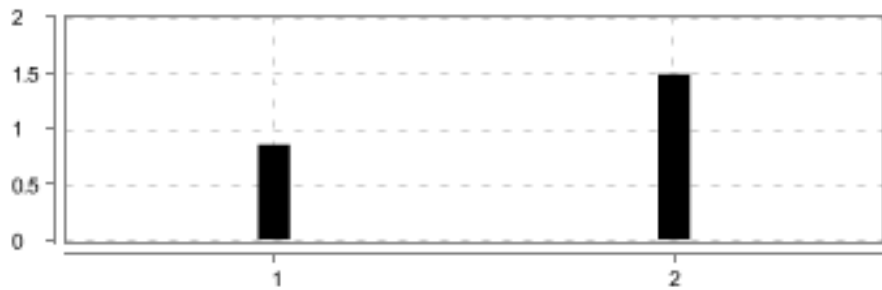

#	Step / Hook Details	Status	Duration
	at ?.Enter Invoice Number "JH202204081630CH" in Search Criteria on Equipment Console and Click Refresh(file:///C:/Users/Smriti%20Dhugana/Documents/AP-RegressionSmritiBranchFORjenkins/src/test/resources/featureFiles/EquipmentConsoleTractorAdjustments.feature:143) * Not displayable characters are replaced by '?'. 5 And Select a record that has a Corp Status = Corp Review or Agent Review "CorpReview"		
6	And Select Agent Deduct	SKIPPED	0.000 s
7	And Verify Notes Column has the Customer No, Chassis No and Container No, Prefilled in the Notes Column	SKIPPED	0.000 s
8	And Enter Amount OR No of Days, Effective Date = Todays Date "450" "05-31-2022"	SKIPPED	0.000 s
9	And Enter some notes into the Notes Column "Automation Testing Done" and Select Go, Select Yes, Select OK	SKIPPED	0.000 s
10	And Select X to Close Agent Deduction Form	SKIPPED	0.000 s
11	And Conform Equipment Console Main Form is Displayed and Agent Status and Corp Status remained the Same	SKIPPED	0.000 s
12	Then Close all open Browsers for Equipment Console	SKIPPED	0.000 s

Verify TAX and ADMIN BILLING CODES have been setup and Identify INVOICE for Bill Customer on EQUIPMENT CONSOLE

PASSED	DURATION - 1.541 s		<div>Steps</div> <div>Total - 2</div> <div>Pass - 2</div> <div>Fail - 0</div> <div>Skip - 0</div>	
/ 5:30:59.950 PM // 5:31:01.491 PM /				
Equipment Console Process Feature				
@VerifyTaxAndAdminBillingCodesHaveBeenSetup&IdentifyINVOICEforBillCustomer @Regression @EquipmentConsole				

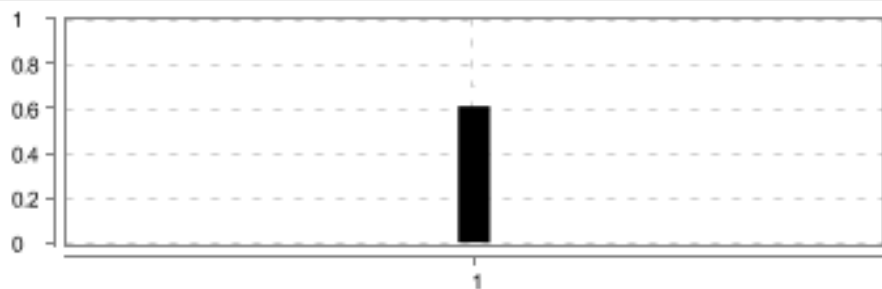

#	Step / Hook Details	Status	Duration
1	Given Locate a Record to Verify TAX and ADMIN BILLING CODES have been setup for Bill Customer from Database SQL-One "ebhlaunch" "[EBHLaunch].[dbo].[Billing_Codes]"	PASSED	0.779 s
2	Then Locate a Record to Identify INVOICE for Bill Customer from Database SQL-Two "ebhlaunch" "[Evans].[dbo].[InvoiceRegister]"	PASSED	0.761 s

Verify TAX and ADMIN BILLING CODES have been setup and Identify INVOICE for Bill Customer on EQUIPMENT CONSOLE

PASSED	<i>DURATION - 2.342 s</i>		Steps Total - 2 Pass - 2 Fail - 0 Skip - 0	
/ 5:31:39.198 PM // 5:31:41.540 PM /				
<i>Equipment Console Process Feature</i>				
@VerifyTaxAndAdminBillingCodesHaveBeenSetup&IdentifyINVOICEforBillCustomer @Regression @EquipmentConsole *				

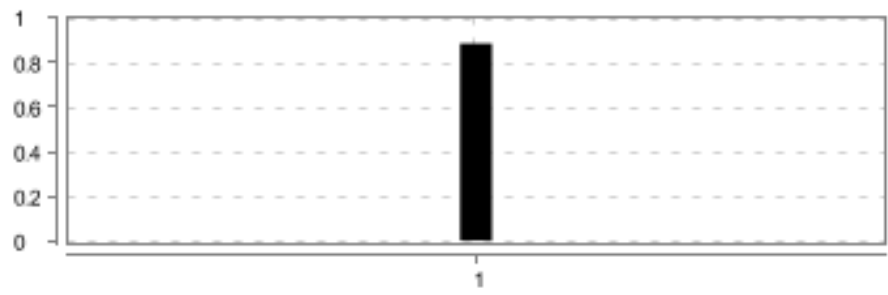

#	Step / Hook Details	Status	Duration
1	Given Locate a Record to Verify TAX and ADMIN BILLING CODES have been setup for Bill Customer from Database SQL-One "ebhlaunch" "[EBHLaunch].[dbo].[Billing_Codes]"	PASSED	0.854 s
2	Then Locate a Record to Identify INVOICE for Bill Customer from Database SQL-Two "ebhlaunch" "[Evans].[dbo].[InvoiceRegister]"	PASSED	1.488 s

Retrieve the NEW ORDER PRO (Order w/Suffix) from Chassis Bill Customer Record

<div>PASSED</div>	<div>DURATION - 0.610 s</div>		<div>Steps</div> <div>Total - 1</div> <div>Pass - 1</div> <div>Fail - 0</div> <div>Skip - 0</div>	
/ 5:31:01.500 PM // 5:31:02.110 PM /				
Equipment Console Process Feature				
@Regression @EquipmentConsole @RetrieveNewOrderPro				

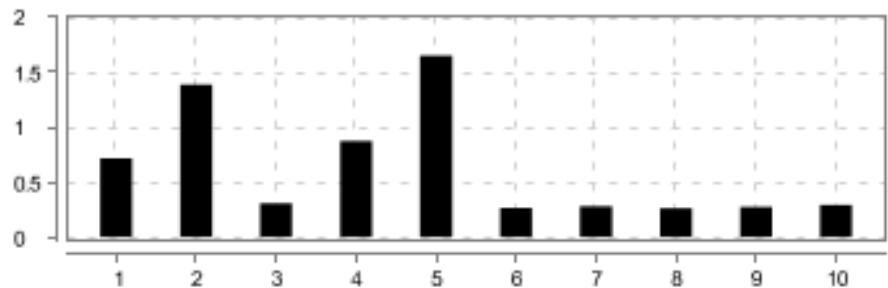
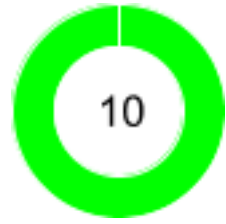
#	Step / Hook Details	Status	Duration
1	Given Verify Order Pro is created in Chassis Bill Customer Record, and Retrieve the NEW ORDER PRO from Database SQL-Three "ebhlaunch" "[Evans].[dbo].[ChassisBillCustomerRecord]" "AAR192758%"	PASSED	0.610 s

Retrieve the NEW ORDER PRO (Order w/Suffix) from Chassis Bill Customer Record

<div>PASSED</div>	<div>DURATION - 0.886 s</div>	<div></div>	<div>Steps</div> <div>Total - 1</div> <div>Pass - 1</div> <div>Fail - 0</div> <div>Skip - 0</div>	<div></div>
<div>/ 5:31:41.553 PM // 5:31:42.439 PM /</div>				
<div>Equipment Console Process Feature</div>				
<div>@Regression @EquipmentConsole</div> <div>@RetrieveNewOrderPro</div> <div>@IdentifyINVOICEforTractorReimbursement</div>				

#	Step / Hook Details	Status	Duration
1	Given Verify Order Pro is created in Chassis Bill Customer Record, and Retrieve the NEW ORDER PRO from Database SQL-Three "ebhlaunch" "[Evans].[dbo].[ChassisBillCustomerRecord]" "AAR192758%"	PASSED	0.886 s

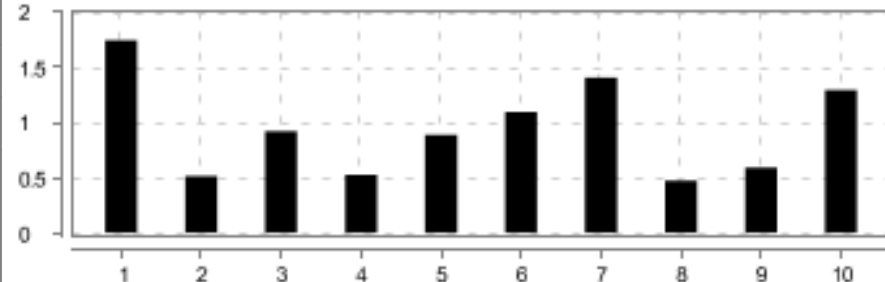
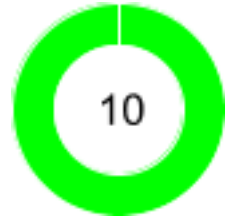
Verify Data in Tables

<div>PASSED</div> <div>DURATION - 6.296 s</div>	<div></div>	<div>Steps</div> <div>Total - 10</div> <div>Pass - 10</div> <div>Fail - 0</div> <div>Skip - 0</div>	<div></div>
<div>/ 5:31:02.125 PM // 5:31:08.421 PM /</div>			
<div>Equipment Console Process Feature</div>			
<div>@VerifyDataInTables @Regression</div> <div>@EquipmentConsole</div>			

#	Step / Hook Details	Status	Duration
1	Given Verify Data on Orders Table, Enter ORIGINAL PRO and NEW PRO and Retrieve records from Database SQL-Four "ebhlaunch" "[EBHLaunch].[dbo].[Orders]" "AAR192758" "AAR192758A"	PASSED	0.716 s
2	And Verify Data on Order_Billing Table, Enter ORDER ID from NEW PRO NUMBER and Retrieve records from Database SQL-Five "ebhlaunch" "[EBHLaunch].[dbo].[Orders]" "AAR192758A"	PASSED	1.386 s
3	And Verify Data on Order_Refs Table, Enter ORDER ID from ORIGINAL PRO NUMBER and NEW PRO NUMBER and Retrieve records from Database SQL-Six "ebhlaunch" "[EBHLaunch].[dbo].[Orders]" "AAR192758" "AAR192758A"	PASSED	0.306 s
4	And Verify Data on Order_Ops Table, Enter ORDER ID from ORIGINAL PRO NUMBER and NEW PRO NUMBER then Retrieve records from Database SQL-Seven "ebhlaunch" "[EBHLaunch].[dbo].[Orders]" "AAR192758" "AAR192758A"	PASSED	0.871 s
5	And Verify Data on Order_Misc Table, Enter ORDER ID from ORIGINAL PRO NUMBER and NEW PRO NUMBER and then Retrieve records from Database SQL-Eight "ebhlaunch" "[EBHLaunch].[dbo].[Orders]" "AAR192758" "AAR192758A"	PASSED	1.650 s
6	And Verify Data on Order_Action_History Table, Enter ORDER ID from NEW PRO NUMBER, and Retrieve Records from Database SQL-Nine "ebhlaunch" "[EBHLaunch].[dbo].[Orders]" "AAR192758A"	PASSED	0.264 s

#	Step / Hook Details	Status	Duration
7	And Verify Data on Order_Notes Table, Enter ORDER ID from NEW PRO NUMBER and then Retrieve records from Database SQL-Ten "ebhlaunch" "[EBHLaunch].[dbo].[Orders]" "AAR192758A"	PASSED	0.278 s
8	And Verify Data on Order_Billing_Com Table, Enter ORDER ID from NEW PRO NUMBER then Retrieve records from Database SQL-Eleven "ebhlaunch" "[EBHLaunch].[dbo].[Orders]" "AAR192758A"	PASSED	0.261 s
9	And Verify Record was added to Agent_Stl_Trans Table, Enter NEW PRO NUMBER and Retrieve records from Database SQL-Twelve "ebhlaunch" "[EBHLaunch].[dbo].[AGENT_STL_TRANS]" "AAR192758A"	PASSED	0.274 s
10	And Verify Record was added to the Agent_Settlements Table and Verify Calculations are correct, Enter NEW PRO NUMBER, then Retrieve records from Database SQL-Thirteen "ebhlaunch" "[EBHLaunch].[dbo].[AGENT_Settlements]" "AAR192758A"	PASSED	0.290 s



Verify Data in Tables

PASSED		DURATION - 9.450 s			<div>Steps</div> <div>Total - 10</div> <div>Pass - 10</div> <div>Fail - 0</div> <div>Skip - 0</div>	
/ 5:31:42.451 PM // 5:31:51.901 PM /						
Equipment Console Process Feature						
@VerifyDataInTables @Regression @EquipmentConsole @IdentifyINVOICEforTractorReimbursement						

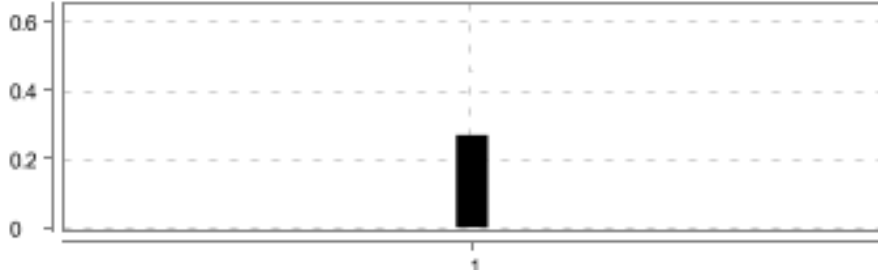

#	Step / Hook Details	Status	Duration
1	Given Verify Data on Orders Table, Enter ORIGINAL PRO and NEW PRO and Retrieve records from Database SQL-Four "ebhlaunch" "[EBHLaunch].[dbo].[Orders]" "AAR192758" "AAR192758A"	PASSED	1.746 s
2	And Verify Data on Order_Billing Table, Enter ORDER ID from NEW PRO NUMBER and Retrieve records from Database SQL-Five "ebhlaunch" "[EBHLaunch].[dbo].[Orders]" "AAR192758A"	PASSED	0.513 s
3	And Verify Data on Order_Refs Table, Enter ORDER ID from ORIGINAL PRO NUMBER and NEW PRO NUMBER and Retrieve records from Database SQL-Six "ebhlaunch" "[EBHLaunch].[dbo].[Orders]" "AAR192758" "AAR192758A"	PASSED	0.920 s
4	And Verify Data on Order_Ops Table, Enter ORDER ID from ORIGINAL PRO NUMBER and NEW PRO NUMBER then Retrieve records from Database SQL-Seven "ebhlaunch" "[EBHLaunch].[dbo].[Orders]" "AAR192758" "AAR192758A"	PASSED	0.525 s
5	And Verify Data on Order_Misc Table, Enter ORDER ID from ORIGINAL PRO NUMBER and NEW PRO NUMBER and then Retrieve records from Database SQL-Eight "ebhlaunch" "[EBHLaunch].[dbo].[Orders]" "AAR192758" "AAR192758A"	PASSED	0.886 s
6	And Verify Data on Order_Action_History Table, Enter ORDER ID from NEW PRO NUMBER, and Retrieve Records from Database SQL-Nine "ebhlaunch" "[EBHLaunch].[dbo].[Orders]" "AAR192758A"	PASSED	1.095 s
7	And Verify Data on Order_Notes Table, Enter ORDER ID from NEW PRO NUMBER and then Retrieve records from Database SQL-Ten "ebhlaunch" "[EBHLaunch].[dbo].[Orders]" "AAR192758A"	PASSED	1.406 s

#	Step / Hook Details	Status	Duration
8	And Verify Data on Order_Billing_Com Table, Enter ORDER ID from NEW PRO NUMBER then Retrieve records from Database SQL-Eleven "ebhlaunch" "[EBHLaunch].[dbo].[Orders]" "AAR192758A"	PASSED	0.472 s
9	And Verify Record was added to Agent_Stl_Trans Table, Enter NEW PRO NUMBER and Retrieve records from Database SQL-Twelve "ebhlaunch" "[EBHLaunch].[dbo].[AGENT_STL_TRANS]" "AAR192758A"	PASSED	0.590 s
10	And Verify Record was added to the Agent_Settlements Table and Verify Calculations are correct, Enter NEW PRO NUMBER, then Retrieve records from Database SQL-Thirteen "ebhlaunch" "[EBHLaunch].[dbo].[AGENT_Settlements]" "AAR192758A"	PASSED	1.294 s

Equipment Console Tractor Adjustments Process Feature

FAILED	DURATION - 0.271 s	Scenarios		Steps	
/ 5:31:08.440 PM // 5:31:08.711 PM /		Total - 1		Total - 1	
		Pass - 0		Pass - 0	
		Fail - 1		Fail - 1	
		Skip - 0		Skip - 0	


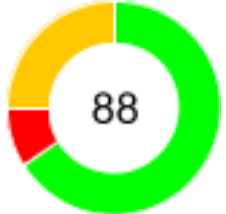
Identify INVOICE, for Tractor Reimbursement Process on EQUIPMENT CONSOLE

FAILED	DURATION - 0.269 s		Steps	
/ 5:31:08.442 PM // 5:31:08.711 PM /			Total - 1	
Equipment Console Tractor Adjustments Process Feature			Pass - 0	
@Regression @IdentifyINVOICEforTractorReimbursement			Fail - 1 Skip - 0	

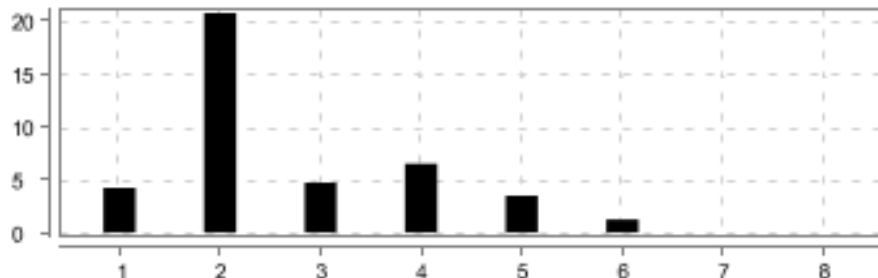

#	Step / Hook Details	Status	Duration
1	Given Locate a Record from Database for Tractor Reimbursement, Agent Status must have a Status of Agent Review or Corp Review "ebhstaging" "[Evans].[dbo].[InvoiceRegisterRecord]" "01/01/2022"	FAILED	0.269 s
	com.microsoft.sqlserver.jdbc.SQLServerException: The SELECT permission was denied on the object 'InvoiceRegisterRecord', database 'Evans', schema 'dbo'. at com.microsoft.sqlserver.jdbc.SQLServerException.makeFromDatabaseError(SQLServerException.java:262) at com.microsoft.sqlserver.jdbc.SQLServerStatement.getNextResult(SQLServerStatement.java:1621) at com.microsoft.sqlserver.jdbc.SQLServerStatement.doExecuteStatement(SQLServerStatement.java:868) at com.microsoft.sqlserver.jdbc.SQLServerStatement\$StmtExecCmd.doExecute(SQLServerStatement.java:768) at com.microsoft.sqlserver.jdbc.TDSCommand.execute(IOBuffer.java:7194)		

#	Step / Hook Details	Status	Duration
	<pre> at com.microsoft.sqlserver.jdbc.SQLServerConnection.executeCommand(SQLServerConnection.java:2935) at com.microsoft.sqlserver.jdbc.SQLServerStatement.executeCommand(SQLServerStatement.java:248) at com.microsoft.sqlserver.jdbc.SQLServerStatement.executeStatement(SQLServerStatement.java:223) at com.microsoft.sqlserver.jdbc.SQLServerStatement.executeQuery(SQLServerStatement.java:693) at stepDefinitions.EquipmentConsoleTractorAdjustmentsStepDef. Locate_a_Record_from_Database_for_Tractor_Reimbursement_Agent_Status_must_have_a_Status_of_Agent_Review_or_Corp_Review(Equ ipmentConsoleTractorAdjustmentsStepDef.java:152) at ?.Locate a Record from Database for Tractor Reimbursement, Agent Status must have a Status of Agent Review or Corp Review "ebhstaging" "[Evans].[dbo].[InvoiceRegisterRecord]" "01/01/2022"(file:///C:/Users/Smriti%20Dhugana/Documents/AP- RegressionsmritiBranchFORjenkins/src/test/resources/featureFiles/EquipmentConsoleTractorAdjustments.feature:7) * Not displayable characters are replaced by '?'. </pre>		

Fuel Purchase Maintenance Validation Feature

FAILED	DURATION - 5 m 12.718 s	Scenarios		Steps	
/ 5:31:51.924 PM // 5:37:04.642 PM /		Total - 10		Total - 88	
		Pass - 2		Pass - 58	
		Fail - 8		Fail - 8	
		Skip - 0		Skip - 22	

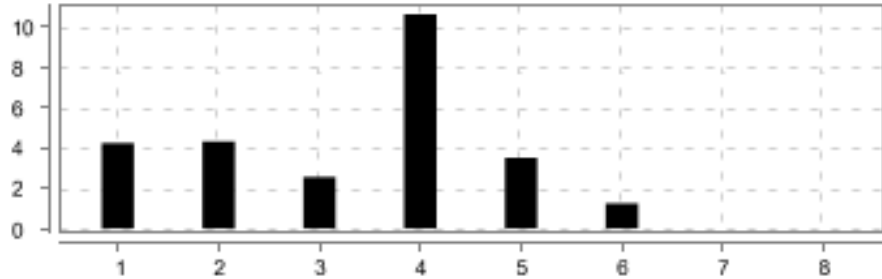

(FANDM-77) Validation of Fuel Purchase Maintenance when Tractor Id, Earliest Date, Latest Date, State and Company is selected

FAILED	DURATION - 40.883 s		Steps	
/ 5:31:51.924 PM // 5:32:32.807 PM /			Total - 8	
Fuel Purchase Maintenance Validation Feature			Pass - 5	
@FPMValidationTractorID @Regression			Fail - 1	
			Skip - 2	

#	Step / Hook Details	Status	Duration
1	Given Run Test for Environment "ebhstaging" on Browser "chrome" for EBH Tractors and Enter the url	PASSED	4.224 s
2	And Login to the EBH with username "SmritiTest" and password "Legendary@1" for EBH Tractors	PASSED	20.732 s
3	And Navigate to the Corporate Page on Main Menu then to the Fuel and Mileage page for EBH Tractors	PASSED	4.723 s

#	Step / Hook Details	Status	Duration
4	And Navigate to Fuel Purchase Maintenance Page	PASSED	6.493 s
5	And Click on Search Button	PASSED	3.485 s
6	And Enter Tractor Id "11084" Earliest Date "08/16/2022" Latest Date "08/17/2022" State "AK" Company "EVA"	FAILED	1.223 s
	<p>org.openqa.selenium.ElementClickInterceptedException: element click intercepted: Element <input type="text" id="txtSearchTractorid" autocomplete="off" tabindex="0" maxlength="12" class="js-allowCopyPaste" onblur="validateTractorLength(this)" onkeypress="return AllowOnlyAlphaNumeric(event)"> is not clickable at point (333, 118). Other element would receive the click: <div id="divSmoke" class="smokeDiv" style="display: block;"></div> (Session info: chrome=105.0.5195.102) Build info: version: '3.11.0', revision: 'e59cfb3', time: '2018-03-11T20:26:55.152Z' System info: host: 'SCH-ITLT-50', ip: '192.168.0.20', os.name: 'Windows 10', os.arch: 'amd64', os.version: '10.0', java.version: '1.8.0_311' Driver info: org.openqa.selenium.chrome.ChromeDriver Capabilities {acceptInsecureCerts: false, browserName: chrome, browserVersion: 105.0.5195.102, chrome: {chromedriverVersion: 105.0.5195.52 (412c95e51883..., userDataDir: C:\Users\SMRITI~1\AppData\Local..., goog:chromeOptions: {debuggerAddress: localhost:53578}, javascriptEnabled: true, networkConnectionEnabled: false, pageLoadStrategy: normal, platform: WINDOWS, platformName: WINDOWS, proxy: Proxy(), setWindowRect: true, strictFileInteractability: false, timeouts: {implicit: 0, pageLoad: 300000, script: 30000}, unhandledPromptBehavior: dismiss and notify, webauthn:extension:credBlob: true, webauthn:extension:largeBlob: true, webauthn:virtualAuthenticators: true} Session ID: 881162a9a5740731ef1c538348fc547d</p> <p>at sun.reflect.NativeConstructorAccessorImpl.newInstance0(Native Method) at sun.reflect.NativeConstructorAccessorImpl.newInstance(NativeConstructorAccessorImpl.java:62) at sun.reflect.DelegatingConstructorAccessorImpl.newInstance(DelegatingConstructorAccessorImpl.java:45) at java.lang.reflect.Constructor.newInstance(Constructor.java:423) at org.openqa.selenium.remote.http.W3CHttpResponseCodec.createException(W3CHttpResponseCodec.java:187) at org.openqa.selenium.remote.http.W3CHttpResponseCodec.decode(W3CHttpResponseCodec.java:122) at org.openqa.selenium.remote.http.W3CHttpResponseCodec.decode(W3CHttpResponseCodec.java:49) at org.openqa.selenium.remote.HttpCommandExecutor.execute(HttpCommandExecutor.java:158) at org.openqa.selenium.remote.service.DriverCommandExecutor.execute(DriverCommandExecutor.java:83) at org.openqa.selenium.remote.RemoteWebDriver.execute(RemoteWebDriver.java:545) at org.openqa.selenium.remote.RemoteWebElement.execute(RemoteWebElement.java:279) at org.openqa.selenium.remote.RemoteWebElement.click(RemoteWebElement.java:83) at stepDefinitions.TractorStepDef.enter_Tractor_Id_Earliest_Date_Latest_Date_State_Company_IFTA(TractorStepDef.java:135) at ?.Enter Tractor Id "11084" Earliest Date "08/16/2022" Latest Date "08/17/2022" State "AK" Company "EVA"(file:///C:/Users/Smriti%20Dhugana/Documents/AP-Regression-smritiBranchFORjenkins/src/test/resources/featureFiles/FuelPurchaseMaintenance.feature:12) * Not displayable characters are replaced by '?'. </p>		
7	And Verify the Total Records Returned with Database Record "ebhstaging" "[EBH].[dbo].[FUEL_PUR]" "11084" "2022-08-16" "2022-08-17" "AK" "EVA" for TractorID	SKIPPED	0.000 s
8	Then Close all open Browsers on EBH for Tractors	SKIPPED	0.001 s

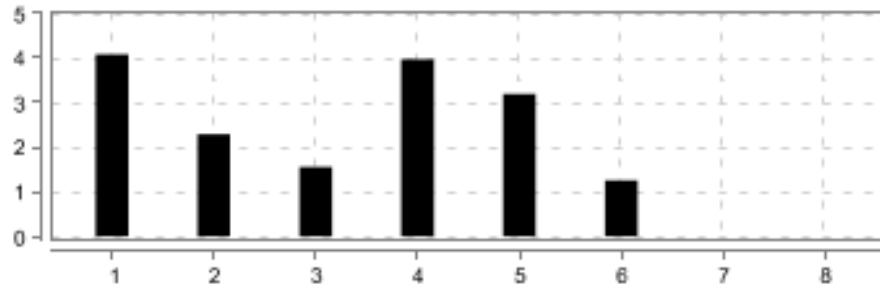

(FANDM-77) Validation of Fuel Purchase Maintenance when Tractor Id, Earliest Date, State and Company is selected

<div>FAILED</div> <div>DURATION - 26.436 s</div>			<div>Steps</div> <div>Total - 8</div> <div>Pass - 5</div> <div>Fail - 1</div> <div>Skip - 2</div>	
/ 5:32:32.817 PM // 5:32:59.253 PM /				
Fuel Purchase Maintenance Validation Feature				
@FPMValidationTractorIDEarliestDate @Regression				

#	Step / Hook Details	Status	Duration
1	Given Run Test for Environment "ebhstaging" on Browser "chrome" for EBH Tractors and Enter the url	PASSED	4.228 s
2	And Login to the EBH with username "SmritiTest" and password "Legendary@1" for EBH Tractors	PASSED	4.306 s
3	And Navigate to the Corporate Page on Main Menu then to the Fuel and Mileage page for EBH Tractors	PASSED	2.554 s
4	And Navigate to Fuel Purchase Maintenance Page	PASSED	10.600 s
5	And Click on Search Button	PASSED	3.503 s
6	And Enter Tractor Id "55922" Earliest Date "08/10/2022" State "PA" Company "EVA" org.openqa.selenium.ElementClickInterceptedException: element click intercepted: Element <input type="text" id="txtSearchTractorid" autocomplete="off" tabindex="0" maxlength="12" class="js-allowCopyPaste" onblur="validateTractorLength(this)" onkeypress="return AllowOnlyAlphaNumeric(event)"> is not clickable at point (333, 118). Other element would receive the click: <div id="divSmoke" class="smokeDiv" style="display: block;"></div> (Session info: chrome=105.0.5195.102) Build info: version: '3.11.0', revision: 'e59cfb3', time: '2018-03-11T20:26:55.152Z' System info: host: 'SCH-ITLT-50', ip: '192.168.0.20', os.name: 'Windows 10', os.arch: 'amd64', os.version: '10.0', java.version: '1.8.0_311' Driver info: org.openqa.selenium.chrome.ChromeDriver Capabilities {acceptInsecureCerts: false, browserName: chrome, browserVersion: 105.0.5195.102, chrome: {chromedriverVersion: 105.0.5195.52 (412c95e51883..., userDataDir: C:\Users\SMRITI~1\AppData\Local..., goog:chromeOptions: {debuggerAddress: localhost:53656}, javascriptEnabled: true, networkConnectionEnabled: false, pageLoadStrategy: normal, platform: WINDOWS, platformName: WINDOWS, proxy: Proxy(), setWindowRect: true, strictFileInteractability: false, timeouts: {implicit: 0, pageLoad: 300000, script: 30000}, unhandledPromptBehavior: dismiss and notify, webauthn:extension:credBlob: true, webauthn:extension:largeBlob: true, webauthn:virtualAuthenticators: true} Session ID: d4fe614c0789f8bfddb588531f8f0593 at sun.reflect.NativeConstructorAccessorImpl.newInstance0(Native Method) at sun.reflect.NativeConstructorAccessorImpl.newInstance(NativeConstructorAccessorImpl.java:62) at sun.reflect.DelegatingConstructorAccessorImpl.newInstance(DelegatingConstructorAccessorImpl.java:45) at java.lang.reflect.Constructor.newInstance(Constructor.java:423) at org.openqa.selenium.remote.http.W3CHttpResponseCodec.createException(W3CHttpResponseCodec.java:187) at org.openqa.selenium.remote.http.W3CHttpResponseCodec.decode(W3CHttpResponseCodec.java:122) at org.openqa.selenium.remote.http.W3CHttpResponseCodec.decode(W3CHttpResponseCodec.java:49) at org.openqa.selenium.remote.HttpCommandExecutor.execute(HttpCommandExecutor.java:158) at org.openqa.selenium.remote.service.DriverCommandExecutor.execute(DriverCommandExecutor.java:83) at org.openqa.selenium.remote.RemoteWebDriver.execute(RemoteWebDriver.java:545) at org.openqa.selenium.remote.RemoteWebElement.execute(RemoteWebElement.java:279) at org.openqa.selenium.remote.RemoteWebElement.click(RemoteWebElement.java:83)	FAILED	1.241 s

#	Step / Hook Details	Status	Duration
	at stepDefinitions.TractorStepDef.enter_Tractor_Id_Earliest_Date_Latest_Date_State_Company_IFTA(TractorStepDef.java:302) at ?.Enter Tractor Id "55922" Earliest Date "08/10/2022" State "PA" Company "EVA"(file:///C:/Users/Smriti%20Dhugana/Documents/AP- RegressionsmritiBranchFORjenkins/src/test/resources/featureFiles/FuelPurchaseMaintenance.feature:29) * Not displayable characters are replaced by '?'. 7 And Verify the Total Records Returned with Database Record "ebhstaging" "[EBH].[dbo].[FUEL_PUR]" "55922" Earliest Date "2022-08-10" "PA" "EVA" for TractorID 8 Then Close all open Browsers on EBH for Tractors		
7	And Verify the Total Records Returned with Database Record "ebhstaging" "[EBH].[dbo].[FUEL_PUR]" "55922" Earliest Date "2022-08-10" "PA" "EVA" for TractorID	SKIPPED	0.000 s
8	Then Close all open Browsers on EBH for Tractors	SKIPPED	0.000 s

(FANDM-77) Validation of Fuel Purchase Maintenance when Tractor Id, Latest Date, State and Company is selected

<div>FAILED</div> <div>DURATION - 16.326 s</div>		<div></div>	<div>Steps</div> <div>Total - 8</div> <div>Pass - 5</div> <div>Fail - 1</div> <div>Skip - 2</div>	<div></div>
/ 5:32:59.268 PM // 5:33:15.594 PM /				
Fuel Purchase Maintenance Validation Feature				
@Regression @FPMValidationTractorIDLatestDate				

#	Step / Hook Details	Status	Duration
1	Given Run Test for Environment "ebhstaging" on Browser "chrome" for EBH Tractors and Enter the url	PASSED	4.079 s
2	And Login to the EBH with username "SmritiTest" and password "Legendary@1" for EBH Tractors	PASSED	2.284 s
3	And Navigate to the Corporate Page on Main Menu then to the Fuel and Mileage page for EBH Tractors	PASSED	1.554 s
4	And Navigate to Fuel Purchase Maintenance Page	PASSED	3.965 s
5	And Click on Search Button	PASSED	3.192 s
6	And Enter Tractor Id "55922" Latest Date "08/17/2022" State "PA" Company "EVA"	FAILED	1.251 s
	org.openqa.selenium.ElementClickInterceptedException: element click intercepted: Element <input type="text" id="txtSearchTractorid" autocomplete="off" tabindex="0" maxlength="12" class="js-allowCopyPaste" onblur="validateTractorLength(this)" onkeypress="return AllowOnlyAlphaNumeric(event)"> is not clickable at point (333, 118). Other element would receive the click: <div id="divSmoke" class="smokeDiv" style="display: block;"></div> (Session info: chrome=105.0.5195.102) Build info: version: '3.11.0', revision: 'e59cfb3', time: '2018-03-11T20:26:55.152Z' System info: host: 'SCH-ITLT-50', ip: '192.168.0.20', os.name: 'Windows 10', os.arch: 'amd64', os.version: '10.0', java.version: '1.8.0_311' Driver info: org.openqa.selenium.chrome.ChromeDriver Capabilities {acceptInsecureCerts: false, browserName: chrome, browserVersion: 105.0.5195.102, chrome: {chromedriverVersion: 105.0.5195.52 (412c95e51883..., userDataDir: C:\Users\SMRITI~1\AppData\Local..., goog:chromeOptions: {debuggerAddress: localhost:53754}, javascriptEnabled: true, networkConnectionEnabled: false, pageLoadStrategy: normal, platform: WINDOWS, platformName: WINDOWS, proxy: Proxy(), setWindowRect: true, strictFileInteractability: false, timeouts: {implicit: 0, pageLoad: 300000, script: 30000}, unhandledPromptBehavior: dismiss and notify, webauthn:extension:credBlob: true, webauthn:extension:largeBlob: true, webauthn:virtualAuthenticators: true} Session ID: 5d1e115b7a7c1782dd77cb57e1959d4a		

#	Step / Hook Details	Status	Duration
	<pre> at sun.reflect.NativeConstructorAccessorImpl.newInstance0(Native Method) at sun.reflect.NativeConstructorAccessorImpl.newInstance(NativeConstructorAccessorImpl.java:62) at sun.reflect.DelegatingConstructorAccessorImpl.newInstance(DelegatingConstructorAccessorImpl.java:45) at java.lang.reflect.Constructor.newInstance(Constructor.java:423) at org.openqa.selenium.remote.http.W3CHttpResponseCodec.createException(W3CHttpResponseCodec.java:187) at org.openqa.selenium.remote.http.W3CHttpResponseCodec.decode(W3CHttpResponseCodec.java:122) at org.openqa.selenium.remote.http.W3CHttpResponseCodec.decode(W3CHttpResponseCodec.java:49) at org.openqa.selenium.remote.HttpCommandExecutor.execute(HttpCommandExecutor.java:158) at org.openqa.selenium.remote.service.DriverCommandExecutor.execute(DriverCommandExecutor.java:83) at org.openqa.selenium.remote.RemoteWebDriver.execute(RemoteWebDriver.java:545) at org.openqa.selenium.remote.RemoteWebElement.execute(RemoteWebElement.java:279) at org.openqa.selenium.remote.RemoteWebElement.click(RemoteWebElement.java:83) at stepDefinitions.TractorStepDef.enter_Tractor_Id_Latest_Date_State_Company(TractorStepDef.java:463) at ?.Enter Tractor Id "55922" Latest Date "08/17/2022" State "PA" Company "EVA"(file:///C:/Users/Smriti%20Dhugana/Documents/AP- RegressionsmritiBranchFORjenkins/src/test/resources/featureFiles/FuelPurchaseMaintenance.feature:46) * Not displayable characters are replaced by '?'. </pre>		
7	And Verify the Total Records Returned with Database Record "ebhstaging" "[EBH].[dbo].[FUEL_PUR]" "55922" Latest Date "2022-08-17" "PA" "EVA" for TractorID	SKIPPED	0.000 s
8	Then Close all open Browsers on EBH for Tractors	SKIPPED	0.000 s

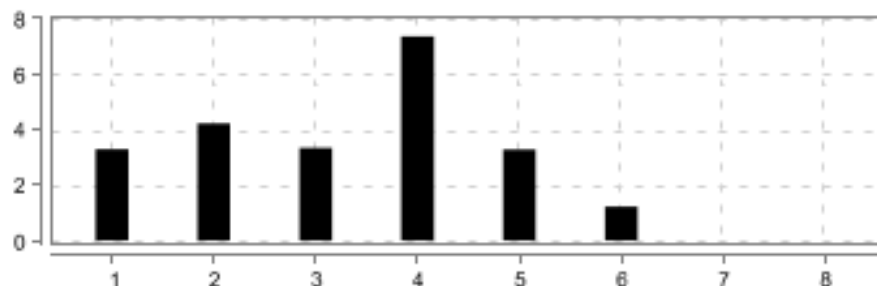
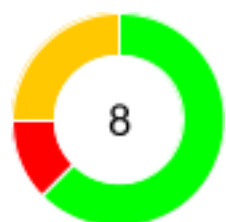
(FANDM-77) Validation of Fuel Purchase Maintenance when Tractor Id, Earliest Date, Latest Date, State, Company and IFTA is selected

FAILED DURATION - 23.657 s / 5:33:15.612 PM // 5:33:39.269 PM / Fuel Purchase Maintenance Validation Feature @FPMValidationIFTA @Regression		Steps Total - 8 Pass - 5 Fail - 1 Skip - 2	
---	--	--	--

#	Step / Hook Details	Status	Duration
1	Given Run Test for Environment "ebhstaging" on Browser "chrome" for EBH Tractors and Enter the url	PASSED	5.296 s
2	And Login to the EBH with username "SmritiTest" and password "Legendary@1" for EBH Tractors	PASSED	4.424 s
3	And Navigate to the Corporate Page on Main Menu then to the Fuel and Mileage page for EBH Tractors	PASSED	2.851 s
4	And Navigate to Fuel Purchase Maintenance Page	PASSED	6.583 s

#	Step / Hook Details	Status	Duration
5	And Click on Search Button	PASSED	3.267 s
6	And Enter Tractor Id "57763" Earliest Date "08/01/2022" Latest Date "08/22/2022" State "AK" Company "EVA" IFTA "IFTA" <pre> org.openqa.selenium.ElementClickInterceptedException: element click intercepted: Element <input type="text" id="txtSearchTractorId" autocomplete="off" tabindex="0" maxlength="12" class="js-allowCopyPaste" onblur="validateTractorLength(this)" onkeypress="return AllowOnlyAlphaNumeric(event)"> is not clickable at point (333, 118). Other element would receive the click: <div id="divSmoke" class="smokeDiv" style="display: block;"></div> (Session info: chrome=105.0.5195.102) Build info: version: '3.11.0', revision: 'e59cfb3', time: '2018-03-11T20:26:55.152Z' System info: host: 'SCH-ITLT-50', ip: '192.168.0.20', os.name: 'Windows 10', os.arch: 'amd64', os.version: '10.0', java.version: '1.8.0_311' Driver info: org.openqa.selenium.chrome.ChromeDriver Capabilities {acceptInsecureCerts: false, browserName: chrome, browserVersion: 105.0.5195.102, chrome: {chromedriverVersion: 105.0.5195.52 (412c95e51883..., userDataDir: C:\Users\SMRITI~1\AppData\Local..., goog:chromeOptions: {debuggerAddress: localhost:53796}, javascriptEnabled: true, networkConnectionEnabled: false, pageLoadStrategy: normal, platform: WINDOWS, platformName: WINDOWS, proxy: Proxy(), setWindowRect: true, strictFileInteractability: false, timeouts: {implicit: 0, pageLoad: 300000, script: 30000}, unhandledPromptBehavior: dismiss and notify, webauthn:extension:credBlob: true, webauthn:extension:largeBlob: true, webauthn:virtualAuthenticators: true} Session ID: bc2de2c287a5f4ee0e1d755955ac66ab at sun.reflect.NativeConstructorAccessorImpl.newInstance0(Native Method) at sun.reflect.NativeConstructorAccessorImpl.newInstance(NativeConstructorAccessorImpl.java:62) at sun.reflect.DelegatingConstructorAccessorImpl.newInstance(DelegatingConstructorAccessorImpl.java:45) at java.lang.reflect.Constructor.newInstance(Constructor.java:423) at org.openqa.selenium.remote.http.W3CHttpResponseCodec.createException(W3CHttpResponseCodec.java:187) at org.openqa.selenium.remote.http.W3CHttpResponseCodec.decode(W3CHttpResponseCodec.java:122) at org.openqa.selenium.remote.http.W3CHttpResponseCodec.decode(W3CHttpResponseCodec.java:49) at org.openqa.selenium.remote.HttpCommandExecutor.execute(HttpCommandExecutor.java:158) at org.openqa.selenium.remote.service.DriverCommandExecutor.execute(DriverCommandExecutor.java:83) at org.openqa.selenium.remote.RemoteWebDriver.execute(RemoteWebDriver.java:545) at org.openqa.selenium.remote.RemoteWebElement.execute(RemoteWebElement.java:279) at org.openqa.selenium.remote.RemoteWebElement.click(RemoteWebElement.java:83) at stepDefinitions.TractorStepDef.enter_Tractor_Id_Earliest_Date_Latest_Date_State_Company_IFTA(TractorStepDef.java:625) at ?.Enter Tractor Id "57763" Earliest Date "08/01/2022" Latest Date "08/22/2022" State "AK" Company "EVA" IFTA "IFTA"(file:///C:/Users/Smriti%20Dhugana/Documents/AP-Regression/mrityBranchFORjenkins/src/test/resources/featureFiles/FuelPurchaseMaintenance.feature:63) * Not displayable characters are replaced by '?'. </pre>	FAILED	1.233 s
7	And Verify The Total Records Returned with Database Record "ebhstaging" "[EBH].[dbo].[FUEL_PUR]" "2022-08-01" "2022-08-22" "AK" "EVA" "IFTA" for IFTA	SKIPPED	0.000 s
8	Then Close all open Browsers on EBH for Tractors	SKIPPED	0.000 s

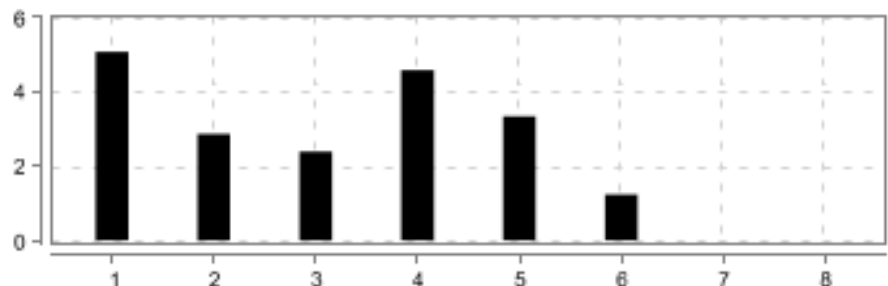

(FANDM-77) Validation of Fuel Purchase Maintenance when Tractor Id, Earliest Date, State, Company and IFTA is selected

<div>FAILED</div> <div>DURATION - 22.673 s</div>		<div></div>	<div>Steps</div> <div>Total - 8</div> <div>Pass - 5</div> <div>Fail - 1</div> <div>Skip - 2</div>	<div></div>
/ 5:33:39.287 PM // 5:34:01.960 PM /				
Fuel Purchase Maintenance Validation Feature				
@Regression @FPMValidationIFTAEarliestDate				

#	Step / Hook Details	Status	Duration
1	Given Run Test for Environment "ebhstaging" on Browser "chrome" for EBH Tractors and Enter the url	PASSED	3.285 s
2	And Login to the EBH with username "SmritiTest" and password "Legendary@1" for EBH Tractors	PASSED	4.211 s
3	And Navigate to the Corporate Page on Main Menu then to the Fuel and Mileage page for EBH Tractors	PASSED	3.337 s
4	And Navigate to Fuel Purchase Maintenance Page	PASSED	7.345 s
5	And Click on Search Button	PASSED	3.269 s
6	And Enter Tractor Id "V99998" Earliest Date "08/22/2022" State "TX" Company "WST" IFTA "IFTA" <pre>org.openqa.selenium.ElementClickInterceptedException: element click intercepted: Element <input type="text" id="txtSearchTractorid" autocomplete="off" tabindex="0" maxlength="12" class="js-allowCopyPaste" onblur="validateTractorLength(this)" onkeypress="return AllowOnlyAlphaNumeric(event)"> is not clickable at point (333, 118). Other element would receive the click: <div id="divSmoke" class="smokeDiv" style="display: block;"></div> (Session info: chrome=105.0.5195.102) Build info: version: '3.11.0', revision: 'e59cfb3', time: '2018-03-11T20:26:55.152Z' System info: host: 'SCH-ITLT-50', ip: '192.168.0.20', os.name: 'Windows 10', os.arch: 'amd64', os.version: '10.0', java.version: '1.8.0_311' Driver info: org.openqa.selenium.chrome.ChromeDriver Capabilities {acceptInsecureCerts: false, browserName: chrome, browserVersion: 105.0.5195.102, chrome: {chromedriverVersion: 105.0.5195.52 (412c95e51883..., userDataDir: C:\Users\SMRITI~1\AppData\Local\..., goog:chromeOptions: {debuggerAddress: localhost:53854}, javascriptEnabled: true, networkConnectionEnabled: false, pageLoadStrategy: normal, platform: WINDOWS, platformName: WINDOWS, proxy: Proxy(), setWindowRect: true, strictFileInteractability: false, timeouts: {implicit: 0, pageLoad: 300000, script: 30000}, unhandledPromptBehavior: dismiss and notify, webauthn:extension:credBlob: true, webauthn:extension:largeBlob: true, webauthn:virtualAuthenticators: true} Session ID: 089735c39fb9925cb362e050bba6faa3 at sun.reflect.NativeConstructorAccessorImpl.newInstance0(Native Method) at sun.reflect.NativeConstructorAccessorImpl.newInstance(NativeConstructorAccessorImpl.java:62) at sun.reflect.DelegatingConstructorAccessorImpl.newInstance(DelegatingConstructorAccessorImpl.java:45) at java.lang.reflect.Constructor.newInstance(Constructor.java:423) at org.openqa.selenium.remote.http.W3CHttpResponseCodec.createException(W3CHttpResponseCodec.java:187) at org.openqa.selenium.remote.http.W3CHttpResponseCodec.decode(W3CHttpResponseCodec.java:122) at org.openqa.selenium.remote.http.W3CHttpResponseCodec.decode(W3CHttpResponseCodec.java:49) at org.openqa.selenium.remote.HttpCommandExecutor.execute(HttpCommandExecutor.java:158) at org.openqa.selenium.remote.service.DriverCommandExecutor.execute(DriverCommandExecutor.java:83) at org.openqa.selenium.remote.RemoteWebDriver.execute(RemoteWebDriver.java:545) at org.openqa.selenium.remote.RemoteWebElement.execute(RemoteWebElement.java:279) at org.openqa.selenium.remote.RemoteWebElement.click(RemoteWebElement.java:83)</pre>	FAILED	1.224 s

#	Step / Hook Details	Status	Duration
	at stepDefinitions.TractorStepDef.enter_Tractor_Id_Earliest_Date_State_Company_IFTA(TractorStepDef.java:802) at ?.Enter Tractor Id "V99998" Earliest Date "08/22/2022" State "TX" Company "WST" IFTA "IFTA"(file:///C:/Users/Smriti%20Dhugana/Documents/AP-RegressionmritiBranchFORjenkins/src/test/resources/featureFiles/FuelPurchaseMaintenance.feature:79) * Not displayable characters are replaced by '?'.		
7	And Verify The Total Records Returned with Database Record "ebhstaging" "[EBH].[dbo].[FUEL_PUR]" Earliest Date "2022-08-22" "TX" "WST" "IFTA" for IFTA	SKIPPED	0.001 s
8	Then Close all open Browsers on EBH for Tractors	SKIPPED	0.000 s

(FANDM-77) Validation of Fuel Purchase Maintenance when Tractor Id, Latest Date, State, Company and IFTA is selected

<div>FAILED</div> <div>DURATION - 19.441 s</div>		<div></div>	<div>Steps</div> <div>Total - 8</div> <div>Pass - 5</div> <div>Fail - 1</div> <div>Skip - 2</div>	<div></div>
<div>/ 5:34:01.973 PM // 5:34:21.414 PM /</div>				
<div>Fuel Purchase Maintenance Validation Feature</div>				
<div>@FPMValidationIFTALatestDate @Regression</div>				

#	Step / Hook Details	Status	Duration
1	Given Run Test for Environment "ebhstaging" on Browser "chrome" for EBH Tractors and Enter the url	PASSED	5.066 s
2	And Login to the EBH with username "SmritiTest" and password "Legendary@1" for EBH Tractors	PASSED	2.856 s
3	And Navigate to the Corporate Page on Main Menu then to the Fuel and Mileage page for EBH Tractors	PASSED	2.380 s
4	And Navigate to Fuel Purchase Maintenance Page	PASSED	4.576 s
5	And Click on Search Button	PASSED	3.332 s
6	And Enter Tractor Id "55922" Latest Date "08/17/2022" State "NJ" Company "EVA" IFTA "OO" org.openqa.selenium.ElementClickInterceptedException: element click intercepted: Element <input type="text" id="txtSearchTractorid" autocomplete="off" tabindex="0" maxlength="12" class="js-allowCopyPaste" onblur="validateTractorLength(this)" onkeypress="return AllowOnlyAlphaNumeric(event)"> is not clickable at point (333, 118). Other element would receive the click: <div id="divSmoke" class="smokeDiv" style="display: block;"></div> (Session info: chrome=105.0.5195.102) Build info: version: '3.11.0', revision: 'e59cfb3', time: '2018-03-11T20:26:55.152Z' System info: host: 'SCH-ITLT-50', ip: '192.168.0.20', os.name: 'Windows 10', os.arch: 'amd64', os.version: '10.0', java.version: '1.8.0_311' Driver info: org.openqa.selenium.chrome.ChromeDriver Capabilities {acceptInsecureCerts: false, browserName: chrome, browserVersion: 105.0.5195.102, chrome: {chromedriverVersion: 105.0.5195.52 (412c95e51883..., userDataDir: C:\Users\SMRITI~1\AppData\Local..., goog:chromeOptions: {debuggerAddress: localhost:53913}, javascriptEnabled: true, networkConnectionEnabled: false, pageLoadStrategy: normal, platform: WINDOWS, platformName: WINDOWS, proxy: Proxy(), setWindowRect: true, strictFileInteractability: false, timeouts: {implicit: 0, pageLoad: 300000, script: 30000}, unhandledPromptBehavior: dismiss and notify, webauthn:extension:credBlob: true, webauthn:extension:largeBlob: true, webauthn:virtualAuthenticators: true} Session ID:	FAILED	1.231 s

#	Step / Hook Details	Status	Duration
	cbe901379839d500334eb1ffb7f51324 at sun.reflect.NativeConstructorAccessorImpl.newInstance0(Native Method) at sun.reflect.NativeConstructorAccessorImpl.newInstance(NativeConstructorAccessorImpl.java:62) at sun.reflect.DelegatingConstructorAccessorImpl.newInstance(DelegatingConstructorAccessorImpl.java:45) at java.lang.reflect.Constructor.newInstance(Constructor.java:423) at org.openqa.selenium.remote.http.W3CHttpResponseCodec.createException(W3CHttpResponseCodec.java:187) at org.openqa.selenium.remote.http.W3CHttpResponseCodec.decode(W3CHttpResponseCodec.java:122) at org.openqa.selenium.remote.http.W3CHttpResponseCodec.decode(W3CHttpResponseCodec.java:49) at org.openqa.selenium.remote.HttpCommandExecutor.execute(HttpCommandExecutor.java:158) at org.openqa.selenium.remote.service.DriverCommandExecutor.execute(DriverCommandExecutor.java:83) at org.openqa.selenium.remote.RemoteWebDriver.execute(RemoteWebDriver.java:545) at org.openqa.selenium.remote.RemoteWebElement.execute(RemoteWebElement.java:279) at org.openqa.selenium.remote.RemoteWebElement.click(RemoteWebElement.java:83) at stepDefinitions.TractorStepDef.enter_Tractor_Id_Latest_Date_State_Company_IFTA(TractorStepDef.java:973) at ?.Enter Tractor Id "55922" Latest Date "08/17/2022" State "NJ" Company "EVA" IFTA "OO"(file:///C:/Users/Smriti%20Dhugana/Documents/AP-RegressionmritiBranchFORjenkins/src/test/resources/featureFiles/FuelPurchaseMaintenance.feature:95) * Not displayable characters are replaced by '?'.		
7	And Verify The Total Records Returned with Database Record "ebhstaging" "[EBH].[dbo].[FUEL_PUR]" Latest Date "2022-08-17" "NJ" "EVA" "OO" for IFTA	SKIPPED	0.000 s
8	Then Close all open Browsers on EBH for Tractors	SKIPPED	0.000 s

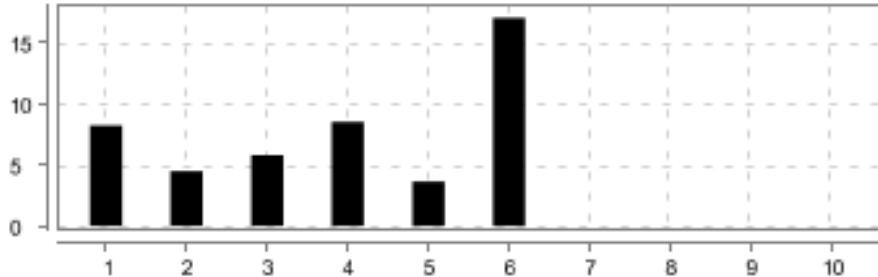

(FANDM-77) Validation of NEW on Fuel Purchase Maintenance Page

FAILED DURATION - 22.138 s / 5:34:21.426 PM // 5:34:43.564 PM / Fuel Purchase Maintenance Validation Feature @FPMSenarioNew @Regression		Steps Total - 12 Pass - 5 Fail - 1 Skip - 6	
--	--	---	--

#	Step / Hook Details	Status	Duration
1	Given Run Test for Environment "ebhstaging" on Browser "chrome" for EBH Tractors and Enter the url	PASSED	4.783 s
2	And Login to the EBH with username "SmritiTest" and password "Legendary@1" for EBH Tractors	PASSED	3.503 s
3	And Navigate to the Corporate Page on Main Menu then to the Fuel and Mileage page for EBH Tractors	PASSED	2.083 s
4	And Navigate to Fuel Purchase Maintenance Page	PASSED	7.234 s
5	And Click on Search Button	PASSED	3.414 s

#	Step / Hook Details	Status	Duration
6	<p>And Select the New Button, Enter required fields "EVA" "11084" "08/22/2022" "HCI" "AK" "10" "3.2"</p> <p>org.openqa.selenium.ElementClickInterceptedException: element click intercepted: Element New is not clickable at point (965, 455). Other element would receive the click: <div id="divSmoke" class="smokeDiv" style="display: block;"></div> (Session info: chrome=105.0.5195.102) Build info: version: '3.11.0', revision: 'e59cfb3', time: '2018-03-11T20:26:55.152Z' System info: host: 'SCH-ITLT-50', ip: '192.168.0.20', os.name: 'Windows 10', os.arch: 'amd64', os.version: '10.0', java.version: '1.8.0_311' Driver info: org.openqa.selenium.chrome.ChromeDriver Capabilities {acceptInsecureCerts: false, browserName: chrome, browserVersion: 105.0.5195.102, chrome: {chromedriverVersion: 105.0.5195.52 (412c95e51883..., userDataDir: C:\Users\SMRITI~1\AppData\L..., goog:chromeOptions: {debuggerAddress: localhost:53967}, javascriptEnabled: true, networkConnectionEnabled: false, pageLoadStrategy: normal, platform: WINDOWS, platformName: WINDOWS, proxy: Proxy(), setWindowRect: true, strictFileInteractability: false, timeouts: {implicit: 0, pageLoad: 300000, script: 30000}, unhandledPromptBehavior: dismiss and notify, webauthn:extension:credBlob: true, webauthn:extension:largeBlob: true, webauthn:virtualAuthenticators: true} Session ID: 19807a6e1394214dc111fb104da32045</p> <p>at sun.reflect.NativeConstructorAccessorImpl.newInstance0(Native Method) at sun.reflect.NativeConstructorAccessorImpl.newInstance(NativeConstructorAccessorImpl.java:62) at sun.reflect.DelegatingConstructorAccessorImpl.newInstance(DelegatingConstructorAccessorImpl.java:45) at java.lang.reflect.Constructor.newInstance(Constructor.java:423) at org.openqa.selenium.remote.http.W3CHttpResponseCodec.createException(W3CHttpResponseCodec.java:187) at org.openqa.selenium.remote.http.W3CHttpResponseCodec.decode(W3CHttpResponseCodec.java:122) at org.openqa.selenium.remote.http.W3CHttpResponseCodec.decode(W3CHttpResponseCodec.java:49) at org.openqa.selenium.remote.HttpCommandExecutor.execute(HttpCommandExecutor.java:158) at org.openqa.selenium.remote.service.DriverCommandExecutor.execute(DriverCommandExecutor.java:83) at org.openqa.selenium.remote.RemoteWebDriver.execute(RemoteWebDriver.java:545) at org.openqa.selenium.remote.RemoteWebElement.execute(RemoteWebElement.java:279) at org.openqa.selenium.remote.RemoteWebElement.click(RemoteWebElement.java:83) at stepDefinitions.TractorStepDef.select_the_New_Button_Enter_required_fields(TractorStepDef.java:1156) at ?.Select the New Button, Enter required fields "EVA" "11084" "08/22/2022" "HCI" "AK" "10" "3.2"(file:///C:/Users/Smriti%20Dhugana/Documents/AP-RegressionmritiBranchFORjenkins/src/test/resources/featureFiles/FuelPurchaseMaintenance.feature:111) * Not displayable characters are replaced by '?'. </p>	FAILED	1.119 s
7	And Click Cancel on Add Fuel Purchase	SKIPPED	0.000 s
8	And Re-Enter required fields "EVA" "11084" "08/22/2022" "HCI" "AK" "10" "3.2"	SKIPPED	0.000 s
9	And Click Save on Add Fuel Purchase	SKIPPED	0.000 s
10	And Select "EVA" "11084" "08/22/2022" "HCI" "AK" "10" "3.2" from dropdown	SKIPPED	0.000 s
11	And Validate the Records Returned with Database Record "ebhstaging" "[EBH].[dbo].[FUEL_PUR]" and "11084" "EVA" "08/22/2022" "HCI" "AK" "10" "3.2"	SKIPPED	0.000 s
12	Then Close all open Browsers on EBH for Tractors	SKIPPED	0.000 s

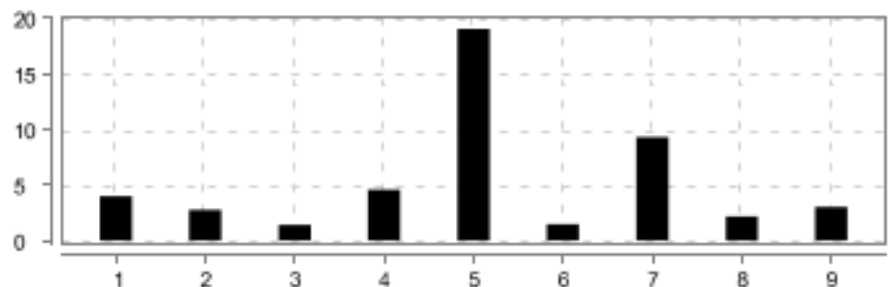

(FANDM-77) Validation of EDIT on Fuel Purchase Maintenance Page

<div>FAILED</div> <div>DURATION - 47.686 s</div>		<div></div>	<div>Steps</div> <div>Total - 10</div> <div>Pass - 5</div> <div>Fail - 1</div> <div>Skip - 4</div>	<div></div>
/ 5:34:43.582 PM // 5:35:31.268 PM /				
Fuel Purchase Maintenance Validation Feature				
@FPMScenarioEdit @Regression				

#	Step / Hook Details	Status	Duration
1	Given Run Test for Environment "ebhstaging" on Browser "chrome" for EBH Tractors and Enter the url	PASSED	8.216 s
2	And Login to the EBH with username "SmritiTest" and password "Legendary@1" for EBH Tractors	PASSED	4.489 s
3	And Navigate to the Corporate Page on Main Menu then to the Fuel and Mileage page for EBH Tractors	PASSED	5.784 s
4	And Navigate to Fuel Purchase Maintenance Page	PASSED	8.530 s
5	And Click on Search Button	PASSED	3.627 s
6	And Select "EVA" "55922" "08/17/2022" "HCI" "PA" "8" "4" from dropdown org.openqa.selenium.NoSuchElementException: no such element: Unable to locate element: {"method":"xpath","selector":"//*[@id="img1"]"} (Session info: chrome=105.0.5195.102) For documentation on this error, please visit: http://seleniumhq.org/exceptions/no_such_element.html Build info: version: '3.11.0', revision: 'e59c9b3', time: '2018-03-11T20:26:55.152Z' System info: host: 'SCH-ITLT-50', ip: '192.168.0.20', os.name: 'Windows 10', os.arch: 'amd64', os.version: '10.0', java.version: '1.8.0_311' Driver info: org.openqa.selenium.chrome.ChromeDriver Capabilities {acceptInsecureCerts: false, browserName: chrome, browserVersion: 105.0.5195.102, chrome: {chromedriverVersion: 105.0.5195.52 (412c95e51883..., userDataDir: C:\Users\SMRITI~1\AppData\Local\..., goog:chromeOptions: {debuggerAddress: localhost:54046}, javascriptEnabled: true, networkConnectionEnabled: false, pageLoadStrategy: normal, platform: WINDOWS, platformName: WINDOWS, proxy: Proxy(), setWindowRect: true, strictFileInteractability: false, timeouts: {implicit: 0, pageLoad: 300000, script: 30000}, unhandledPromptBehavior: dismiss and notify, webauthn:extension:credBlob: true, webauthn:extension:largeBlob: true, webauthn:virtualAuthenticators: true} Session ID: c29514060694a9ee5e852bc7de81fe32 *** Element info: {Using=xpath, value=//*[@id="img1"]} at sun.reflect.NativeConstructorAccessorImpl.newInstance0(Native Method) at sun.reflect.NativeConstructorAccessorImpl.newInstance(NativeConstructorAccessorImpl.java:62) at sun.reflect.DelegatingConstructorAccessorImpl.newInstance(DelegatingConstructorAccessorImpl.java:45) at java.lang.reflect.Constructor.newInstance(Constructor.java:423) at org.openqa.selenium.remote.http.W3CHttpResponseCodec.createException(W3CHttpResponseCodec.java:187) at org.openqa.selenium.remote.http.W3CHttpResponseCodec.decode(W3CHttpResponseCodec.java:122) at org.openqa.selenium.remote.http.W3CHttpResponseCodec.decode(W3CHttpResponseCodec.java:49) at org.openqa.selenium.remote.HttpCommandExecutor.execute(HttpCommandExecutor.java:158) at org.openqa.selenium.remote.service.DriverCommandExecutor.execute(DriverCommandExecutor.java:83) at org.openqa.selenium.remote.RemoteWebDriver.execute(RemoteWebDriver.java:545) at org.openqa.selenium.remote.RemoteWebDriver.findElement(RemoteWebDriver.java:319) at org.openqa.selenium.remote.RemoteWebDriver.findElementByXPath(RemoteWebDriver.java:421) at org.openqa.selenium.By\$ByXPath.findElement(By.java:361) at org.openqa.selenium.remote.RemoteWebDriver.findElement(RemoteWebDriver.java:311)	FAILED	17.037 s

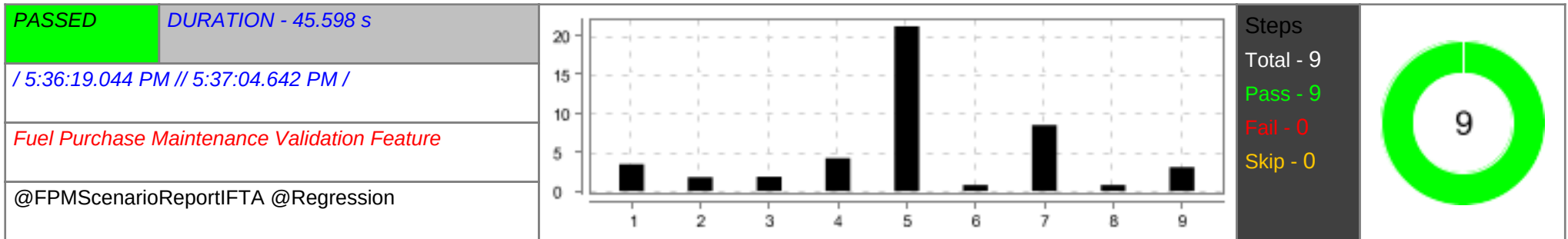
#	Step / Hook Details	Status	Duration
	at stepDefinitions.TractorStepDef.select_from_dropdown(TractorStepDef.java:1226) at ?.Select "EVA" "55922" "08/17/2022" "HCI" "PA" "8" "4" from dropdown(file:///C:/Users/Smriti%20Dhugana/Documents/AP- RegressionsmritiBranchFORjenkins/src/test/resources/featureFiles/FuelPurchaseMaintenance.feature:131) * Not displayable characters are replaced by '?'.		
7	And Click on Edit, and edit the fields "AK" "10" "3.5"	SKIPPED	0.001 s
8	And Click Save on Edit Fuel Purchase	SKIPPED	0.000 s
9	And Validate the Newly Edited Record with Database Record "ebhstaging" "[EBH].[dbo].[FUEL_PUR]" and "55922" "EVA" "08/17/2022" "AK" "PA" "10" "3.5"	SKIPPED	0.000 s
10	Then Close all open Browsers on EBH for Tractors	SKIPPED	0.000 s

(FANDM-77) Validation of REPORT on Fuel Purchase Maintenance Page when Tractor ID is selected

PASSED	DURATION - 47.750 s		Steps Total - 9 Pass - 9 Fail - 0 Skip - 0	
/ 5:35:31.280 PM // 5:36:19.030 PM /				
Fuel Purchase Maintenance Validation Feature				
@FPMScenarioReportTractorID @Regression				

#	Step / Hook Details	Status	Duration
1	Given Run Test for Environment "ebhstaging" on Browser "chrome" for EBH Tractors and Enter the url	PASSED	3.989 s
2	And Login to the EBH with username "SmritiTest" and password "Legendary@1" for EBH Tractors	PASSED	2.751 s
3	And Navigate to the Corporate Page on Main Menu then to the Fuel and Mileage page for EBH Tractors	PASSED	1.407 s
4	And Navigate to Fuel Purchase Maintenance Page	PASSED	4.579 s
5	And Enter Tractor Id "55922" Earliest Date "08/01/2022" Latest Date "08/22/2022" State "PA" Company "EVA"	PASSED	19.045 s
6	And Click on Report Button and Click on SEARCH RESULTS	PASSED	1.477 s
7	And Get SEARCH RESULTS Excel Report from Downloads for FPM	PASSED	9.284 s
8	And Validate SEARCH RESULTS Excel Report with Database Record "ebhstaging" "[EBH].[dbo].[FUEL_PUR]" "55922" "2022-08-01" "2022-08-22" "PA" "EVA"	PASSED	2.181 s
9	Then Close all open Browsers on EBH for Tractors	PASSED	3.036 s

(FANDM-77) Validation of REPORT on Fuel Purchase Maintenance Page when IFTA is selected



#	Step / Hook Details	Status	Duration
1	Given Run Test for Environment "ebhstaging" on Browser "chrome" for EBH Tractors and Enter the url	PASSED	3.461 s
2	And Login to the EBH with username "SmritiTest" and password "Legendary@1" for EBH Tractors	PASSED	1.763 s
3	And Navigate to the Corporate Page on Main Menu then to the Fuel and Mileage page for EBH Tractors	PASSED	1.851 s
4	And Navigate to Fuel Purchase Maintenance Page	PASSED	4.231 s
5	And Enter Tractor Id "57763" Earliest Date "08/01/2022" Latest Date "08/22/2022" State "AK" Company "EVA" IFTA "IFTA"	PASSED	21.205 s
6	And Click on Report Button and Click on SEARCH RESULTS	PASSED	0.768 s
7	And Get SEARCH RESULTS Excel Report from Downloads for FPM	PASSED	8.479 s
8	And Validate SEARCH RESULTS Excel Report with Database Record for IFTA "ebhstaging" "[EBH].[dbo].[FUEL_PUR]" "2022-08-01" "2022-08-22" "AK" "EVA" "IFTA"	PASSED	0.768 s
9	Then Close all open Browsers on EBH for Tractors	PASSED	3.071 s