

MTD Report

MOBILE SALES DASHBOARD



Mobile Model

All

Brand

All

Payment Method

All

Same period last date

Average_Price
40K



total_Sales
769M

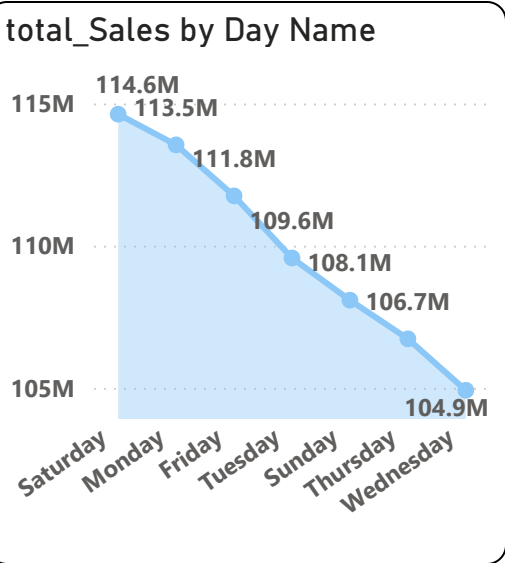
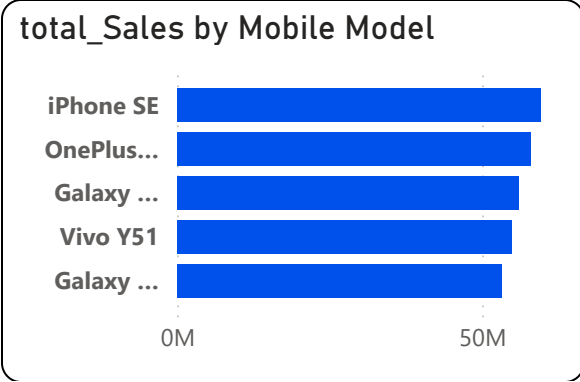
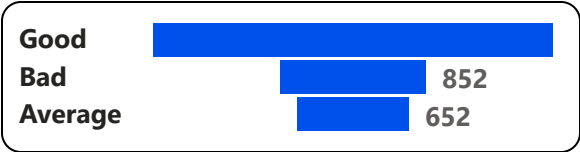
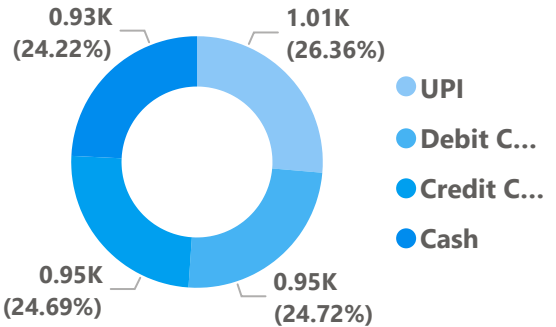
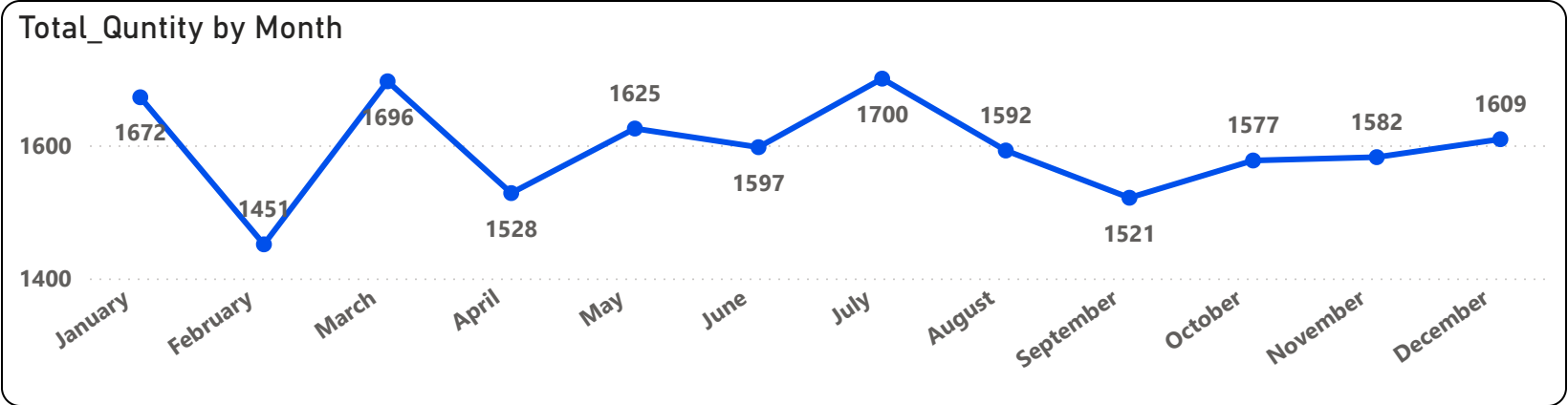
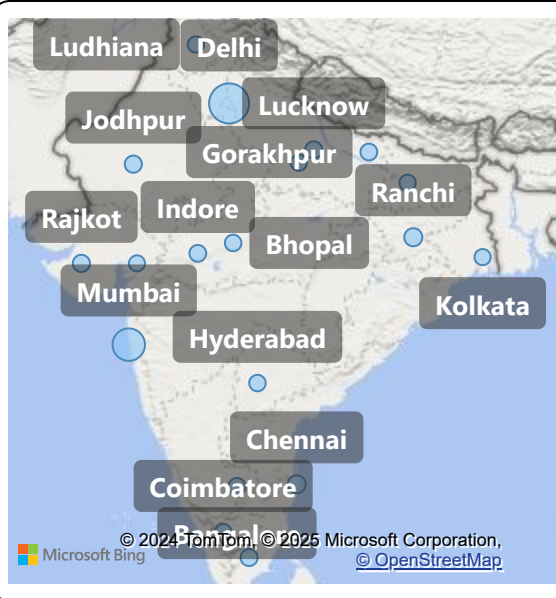


total_Quntity
19K



Transcation
4K

- January
- February
- March
- April
- May
- June
- July
- August
- September
- October
- November
- December



Brand	total_Sales	Transcation
Apple	161615730	783
OnePlus	153719439	768
Samsung	160038055	775
Vivo	150078428	766
Xiaomi	143753337	743
Total	769204988	3835

- January
- February
- March
- April
- May
- June
- July
- August
- September
- October
- November
- December

MOBILE SALES
DASHBOARD



Mobile Model

All

Year

2022

Payment Method

All

Average_Price

41K



total_Sales

262M



total_Quntity

6K



Transcation

1K

MTD by Year, Quarter, Month and Day

