

Category ▾

Revenue
194.2M

Sales
1.0M

Price
253.78

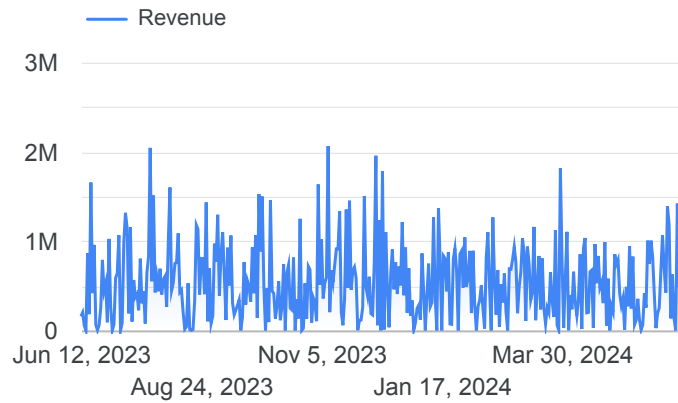
Rating
3.03

Select date range ▾

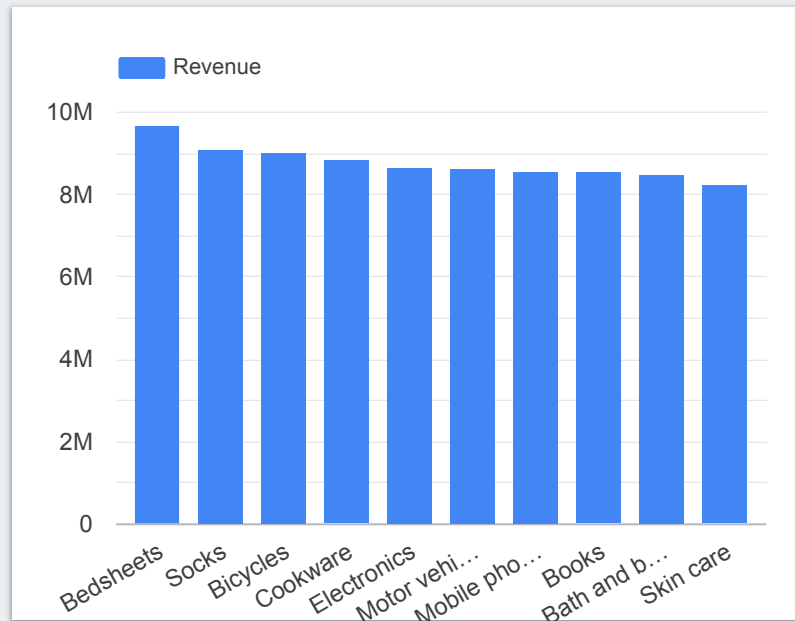
Top 3 Products By Revenue

	ProductN...	Revenue ▾
1.	Biography	4,926,934.01
2.	Mountain Bike	4,195,194.92

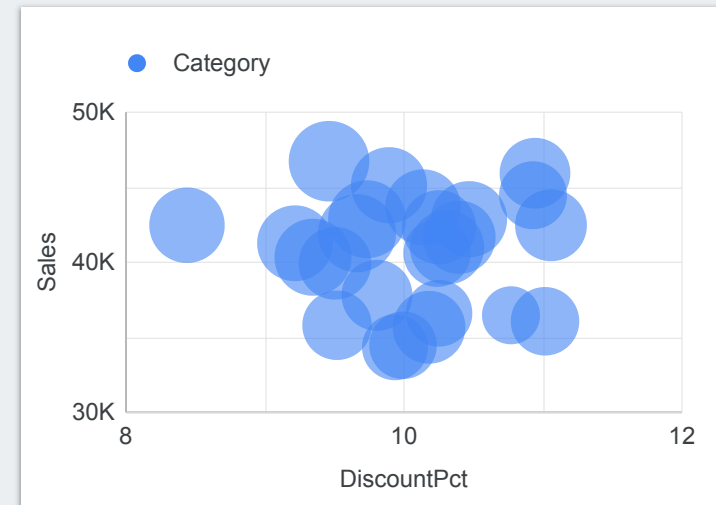
Revenue over time



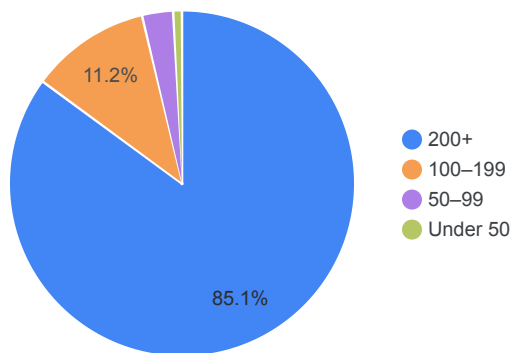
Revenue by Category



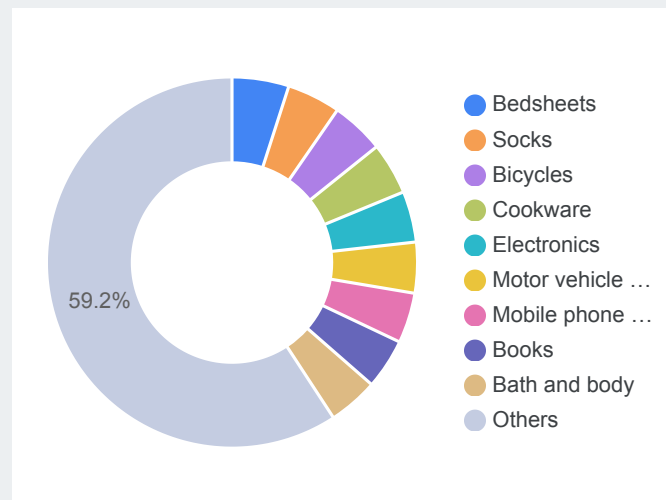
Discount vs Sales



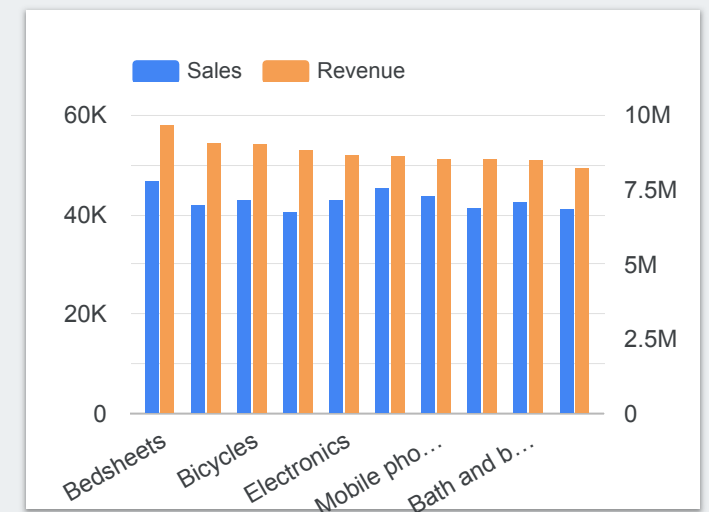
PriceBand by Revenue



Category by Revenue



Sales and Revenue by Category



Rating

1

5

PriceBand

Category

Select date range

Table

LowStock...		Category	Produc...	Price	Sales	Record...	Reven... ▾	Effecti...	Rating	InventoryValue	NumReviews
1.	OK	Books	Biography	275.46	23,947	22	4,926,934.01	5,030.81	3.17	3,527,526.14	52,097
2.	OK	Bicycles	Mountain...	235.41	20,069	19	4,195,194.92	3,493.3	3.24	2,066,866.41	51,767
3.	OK	Socks	Wool Socks	331.47	12,560	10	3,574,086.06	2,482.91	3.77	1,832,856.51	25,471
4.	OK	Coats and jackets	Denim Ja...	272.96	14,472	17	3,454,978.71	3,642.47	3.52	2,365,764.27	37,787
5.	OK	Nail care	Nail Clipp...	277.63	13,854	12	3,335,185.7	2,539.4	3.26	1,641,785.58	28,921
6.	OK	Drinkware	Water Bo...	272.33	13,051	13	3,218,312.86	2,735.68	2.75	1,915,991.93	29,618
7.	OK	Mobile phone access...	Earbuds	306.29	13,788	12	3,216,976.54	2,616.96	2.77	2,194,726.37	25,139
8.	OK	Skin care	Cleanser	324.38	14,872	12	3,204,172.42	2,662.92	2.63	2,478,146.71	27,055
9.	OK	Perfume and cologne	Eau de T...	295.49	14,820	15	3,106,033.87	3,009.36	2.55	2,280,176.09	39,615
10.	OK	Vitamins and suppl...	Vitamin D	254.81	15,239	15	3,023,215.87	2,904.12	2.55	1,856,388.56	42,678
11.	OK	Electronics	Smartwatch	333.93	10,185	10	2,904,538.91	2,710.33	2.7	1,297,694.36	16,848
12.	OK	Motor vehicle parts	Spark Plu...	229.85	14,786	11	2,884,196.31	1,955.04	3.04	1,221,070.48	29,201
13.	OK	Mobile phone access...	Phone C...	263.23	11,996	10	2,843,453.57	2,070.52	3.07	1,401,242.94	33,371
14.	OK	Makeup	Foundation	297.05	13,220	12	2,794,550.67	2,734.87	2.59	1,921,041.42	23,298
15.	OK	Blankets	Throw Bl...	250.42	14,990	17	2,789,540.52	3,207.44	3.15	1,749,817.11	44,119
16.	OK	Underwear	Thongs	308.94	9,862	11	2,766,805.31	2,673.62	3.42	1,908,175.18	39,694
17.	OK	Bath and body	Body Lotion	272.1	10,422	9	2,744,406.31	2,050.59	3.07	1,761,161.32	18,456
18.	OK	Art and crafting mater...	Paint Set	275.14	14,455	10	2,640,371.42	1,949.95	3.35	1,307,399.88	24,253
19.	OK	Electronics	Headpho...	232.42	14,650	12	2,562,981.31	1,888.17	2.56	1,678,802.37	28,346

InventoryValue

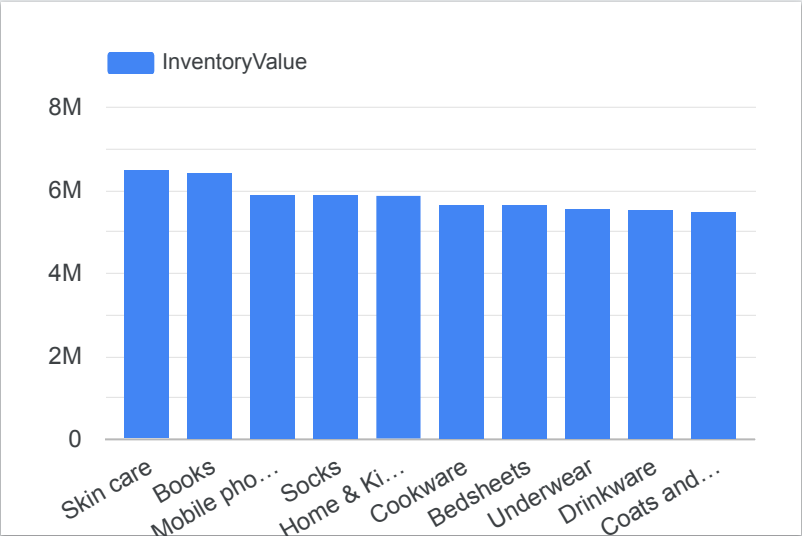
125.5M

StockQuantity

495.4

Select date range

InventoryValue by Category



Table

	Product...	LowStockFlag	InventoryValue ▾	StockQuantity
1.	Biography	OK	3,527,526.14	13,594
2.	Cleanser	OK	2,478,146.71	7,468
3.	Denim Jacket	OK	2,365,764.27	8,655
4.	Coffee Maker	OK	2,355,738.44	6,325
5.	Eau de Toil...	OK	2,280,176.09	7,529
6.	Earbuds	OK	2,194,726.37	6,891
7.	Linen Sheets	OK	2,136,386.48	7,792
1 - 100 / 121 < >				