

EXTERNSHIP PROJECT: VIT VELLORE CAMPUS

TITLE OF THE PROJECT:

Crime Vision: Advanced Crime Classification With Deep Learning

Group members :

SV SNEHA SNIGDHA - 20MID0179

SARVANI SHIREEN TAJ - 20MID0219

VARADARAJ KAMISSETTY – 20MID0086

KETHAM DHANUSH – 20MID0173

1 INTRODUCTION:

1.1 Overview:

Advanced Crime Classification with Deep Learning is a hypothetical project that aims to improve crime classification using deep learning techniques. The project would involve collecting a diverse dataset of crime-related images or videos. This data would be preprocessed and used to train deep learning models, such as convolutional neural networks (CNNs). The trained model would then be evaluated and optimized for better performance. Once deployed, the system could classify new crime images or videos into different crime categories.

1.2 Purpose:

The purpose of the "Crime Vision: Advanced Crime Classification With Deep Learning" project is to enhance crime classification and analysis through the application of deep learning techniques.

By leveraging the power of artificial neural networks and computer vision, the project aims to achieve the following objectives:

Improved Accuracy: The project aims to develop a system that can accurately classify different types of crimes based on visual data, such as images or videos. Deep learning models have shown promising results in image classification tasks and can potentially achieve higher accuracy rates compared to traditional methods.

Efficient Crime Analysis: By automatically categorizing and classifying crimes, the system can assist law enforcement agencies and investigators in analysing and understanding crime patterns. This can help in identifying trends, allocating resources effectively, and developing targeted crime prevention strategies.

Real-time Crime Detection: The project might strive to create a system capable of real-time crime detection by processing and analysing live video feeds or surveillance footage. This could enable swift response and intervention in criminal activities, enhancing public safety and reducing response times.

2 LITERATURE SURVEY:

2.1 Existing problem:

One of the existing problems in crime classification is the reliance on manual methods, which can be time-consuming, subjective, and prone to human error.

Traditional methods of crime classification often involve manual inspection and analysis of crime scene evidence, which can be a labor-intensive and inefficient process. Human investigators may have biases, limited expertise, or varying levels of experience, leading to inconsistent results.

In the field of crime classification, there are several existing problems that researchers and law enforcement agencies encounter. Some of these problems include:

Subjectivity and Bias: Crime classification can be subjective, as it often relies on human interpretation and judgment. Different individuals may categorize crimes differently based on their own biases, experiences, and perspectives. This subjectivity can lead to inconsistent classifications and hinder the accuracy and reliability of crime data.

Lack of Standardization: Crime classification systems can vary across jurisdictions, making it difficult to compare and analyze crime data on a broader scale. The lack of standardization hampers the ability to identify patterns, trends, and similarities across different regions, limiting the effectiveness of crime analysis and prevention efforts.

Handling Complex and Evolving Crimes: Traditional crime classification methods may struggle to effectively classify complex and evolving crimes, such as cybercrimes or financial fraud. These types of crimes often require specialized knowledge and expertise, and traditional systems may not adequately capture the nuances and characteristics of these offenses.

Volume and Variety of Data: The increasing volume and variety of crime-related data pose challenges in accurately and efficiently classifying crimes. Law enforcement agencies face large amounts of data, including surveillance footage, forensic evidence, and digital information. Developing effective algorithms and models that can handle and process diverse data types is crucial for accurate crime classification.

Limited Data Availability: Access to comprehensive and diverse crime datasets can be a challenge due to privacy concerns, data protection regulations, and limited data sharing among different agencies. The availability of high-quality, labeled datasets is essential for training accurate and robust crime classification models.

Real-time Classification: The ability to classify crimes in real-time is crucial for prompt response and prevention. However, existing systems may struggle to handle real-time data streams and provide timely classification results. Developing efficient and scalable algorithms that can process streaming data and provide near real-time crime classification is an ongoing challenge.

2.2 Proposed solution:

To address the existing problems in crime classification, here are some proposed solutions:

Standardization and Collaboration: Establishing standardized crime classification systems and promoting collaboration among law enforcement agencies and researchers can enhance consistency and comparability of crime data. This would facilitate data sharing, analysis, and the identification of cross-regional patterns and trends.

Data-driven Approach: Utilize a data-driven approach by leveraging advanced analytics, machine learning, and deep learning techniques to improve crime classification accuracy. This involves developing algorithms and models that can handle diverse data types, extract meaningful features, and adapt to evolving crime patterns.

Training with Diverse and Representative Data: Building comprehensive and diverse crime datasets is crucial for training accurate classification models. Efforts should be made to collect and label data that encompass various types of crimes, scenarios, and demographics. Special attention should be given to addressing biases and ensuring representation from underrepresented communities.

Real-time Crime Classification: Develop real-time crime classification systems capable of processing and analyzing streaming data in near real-time. This would involve implementing scalable algorithms, efficient data processing pipelines, and leveraging cloud computing and distributed systems for timely crime classification.

Expert System Integration: Combine the power of deep learning models with the expertise of domain-specific professionals, such as forensic experts or criminal investigators. Integrating expert knowledge into the classification system can enhance accuracy, address complex cases, and reduce subjectivity and bias.

Continual Learning and Adaptation: Crime classification systems should be designed to continually learn and adapt to changing crime patterns and emerging offenses. This could involve employing techniques like online learning, active learning, and transfer learning to keep the models up to date and accurate.

Ethical Considerations: Ensure that the development and implementation of crime classification systems adhere to ethical guidelines and respect privacy rights. Safeguards should be in place to prevent misuse of data and to maintain transparency and accountability in the decision-making process.

Expert System Integration: Combine the power of deep learning models with the expertise of domain-specific professionals, such as forensic experts or criminal investigators. Integrating expert knowledge into the classification system can enhance accuracy, address complex cases, and reduce subjectivity and bias.

Continual Learning and Adaptation: Crime classification systems should be designed to continually learn and adapt to changing crime patterns and emerging offenses. This could involve employing techniques like online learning, active learning, and transfer learning to keep the models up to date and accurate.

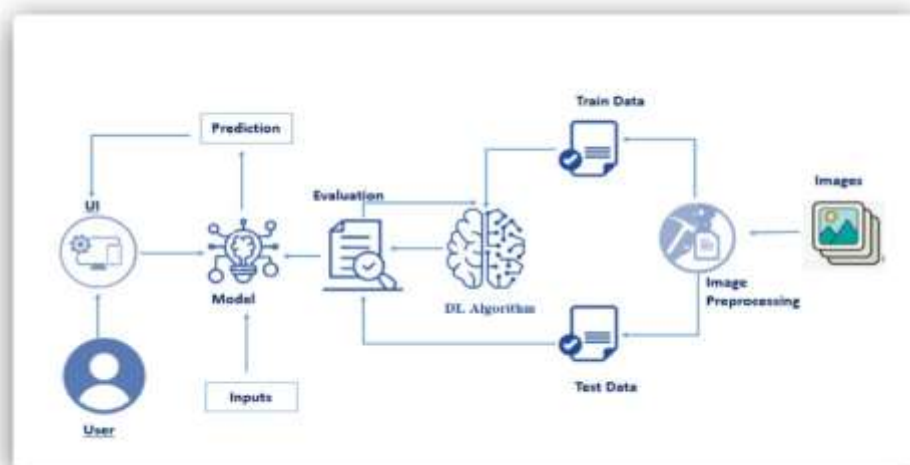
Ethical Considerations: Ensure that the development and implementation of crime classification systems adhere to ethical guidelines and respect privacy rights. Safeguards should be in place to prevent misuse of data and to maintain transparency and accountability in the decision-making process.

3 THEORITICAL ANALYSIS:

3.1 Block diagram:

Diagrammatic overview of the project.

Technical Architecture:



3.2 Hardware / Software designing

Hardware and software requirements of the project

Hardware Requirements:

Computer or Server: A powerful computer or server with sufficient processing power and memory is necessary for training and running deep learning models. The specific hardware requirements depend on the scale of the project and the size of the dataset.

Graphics Processing Unit (GPU): Training deep learning models can benefit significantly from GPU acceleration. GPUs are capable of parallel processing and can speed up model training and inference. Having a compatible GPU, such as NVIDIA CUDA-enabled GPUs, can greatly enhance the performance of deep learning tasks.

Storage: Sufficient storage capacity is required to store the dataset, model weights, and other project-related files. The size of the storage depends on the size of the dataset and the complexity of the project.

Software Requirements:

Deep Learning Frameworks: Popular deep learning frameworks such as TensorFlow, PyTorch, or Keras are essential for building, training, and evaluating deep learning models. These frameworks provide APIs for designing neural network architectures, handling data preprocessing, and optimizing model training.

Python: Deep learning frameworks are typically implemented using Python programming language. Therefore, having Python installed is necessary for developing and running the project. Python also provides a wide range of libraries and tools for data manipulation, visualization, and evaluation.

Data Manipulation and Analysis Libraries: Libraries like NumPy, Pandas, and OpenCV are commonly used for data manipulation, analysis, and preprocessing tasks. These libraries enable tasks such as image or video loading, resizing, normalization, and feature extraction.

GPU Support: If utilizing GPU acceleration, it's important to install and configure the necessary GPU drivers and libraries compatible with the deep learning framework and GPU hardware being used. Libraries such as CUDA and cuDNN are often required for GPU support.

Development Environment: A suitable integrated development environment (IDE) like PyCharm, Jupyter Notebook, or Visual Studio Code can streamline the development process by providing code editing, debugging, and project management features.

Optional Libraries: Depending on the specific requirements of the project, additional libraries like scikit-learn, Matplotlib, or Seaborn are used for data visualization, evaluation metrics, or model interpretation.

4 EXPERIMENTAL INVESTIGATIONS:

Experimental investigations play a crucial role in assessing the performance and feasibility of the proposed crime classification system. By conducting systematic experiments, researchers can refine and improve the system, identify its strengths and limitations, and provide empirical evidence to support its effectiveness and potential real-world applicability.

In the context of the "Crime Vision: Advanced Crime Classification With Deep Learning" project, experimental investigations would involve conducting empirical studies and tests to evaluate the performance and effectiveness of the proposed crime classification system. Here are some key aspects of experimental investigations that could be conducted:

Dataset Preparation: Curate a diverse and representative dataset of crime-related images or videos. The dataset should cover various types of crimes, different scenarios, and demographic factors. Ensure proper labeling and annotation of the dataset to facilitate model training and evaluation.

Model Selection and Architecture: Choose appropriate deep learning models, such as convolutional neural networks (CNNs), that are suitable for image or video classification tasks. Experiment with different architectures, such as VGGNet, ResNet, or InceptionNet, to determine the most effective model for crime classification.

Training and Validation: Divide the dataset into training and validation sets. Train the selected models on the training set using appropriate optimization techniques (e.g., stochastic gradient descent) and loss functions (e.g., categorical cross-entropy). Monitor the model's performance on the validation set to tune hyperparameters, avoid overfitting, and ensure generalization.

Performance Metrics: Define appropriate performance metrics to evaluate the crime classification system's effectiveness. Common metrics include accuracy, precision, recall, and F1-score. Additionally, consider class-specific metrics to assess the model's performance on individual crime categories.

Comparative Analysis: Compare the performance of the proposed deep learning models with baseline methods or existing crime classification approaches. This could involve comparing accuracy rates, computational efficiency, and robustness against different variations in the dataset.

Real-time Testing: Evaluate the system's performance on real-time crime data or video feeds. Measure the system's ability to handle streaming data, process it efficiently, and provide timely and accurate crime classification results.

Ethical Considerations: Conduct an ethical evaluation of the system's performance, including analyzing potential biases, fairness, and privacy concerns. Ensure that the system does not discriminate against specific demographics and respects individual privacy rights.

Iterative Refinement: Analyze the experimental results, identify areas for improvement, and iteratively refine the system. This may involve fine-tuning hyperparameters, data augmentation techniques, or incorporating additional features or contextual information into the models.

Cross-validation and Generalization: Perform cross-validation experiments to assess the model's generalization capabilities. This involves dividing the dataset into multiple folds and training/evaluating the model on different folds to measure its performance across various subsets of data.

Reporting and Documentation: Document the experimental setup, methodology, results, and conclusions in a comprehensive manner. Present the findings, including performance metrics, comparative analysis, limitations, and potential future directions, in a clear and reproducible manner.

5 FLOWCHART:

```
graph TD
    Start --> LoadDataset[Load Dataset]
    LoadDataset --> Preprocessing
    Preprocessing --> SplitDataset[Split Dataset]
    SplitDataset --> LoadPretrained[Load Pretrained DenseNet121]
    LoadPretrained --> CustomizeDenseNet121[Customize DenseNet121]
    CustomizeDenseNet121 --> TrainFineTune[Train and Fine-tune]
    TrainFineTune --> Evaluation[Evaluation and Performance Analysis]
    Evaluation --> TestRealWorld[Test on Real-world Crime Images]
    TestRealWorld --> Classification[Classification Results]
    Classification --> End
```


6 RESULT:

- IMPORTING LIBRARY

```
import pandas as pd
import numpy as np
import matplotlib.pyplot as plt
import seaborn as sns
import plotly.express as px
import os
import tensorflow as tf
from tensorflow.keras.preprocessing import image_dataset_from_directory
from tensorflow.keras.applications import DenseNet121
from sklearn.preprocessing import LabelEncoder
from tensorflow.keras.layers import Dense, GlobalAveragePooling2D, Dropout, MaxPooling2D, Conv2D, Flatten
from tensorflow.keras.models import Sequential
from IPython.display import clear_output
import warnings
warnings.filterwarnings('ignore')
```

- IMPORTING DATASET FROM KAGGLE

```
[2] !pip install kaggle

Requirement already satisfied: kaggle in /usr/local/lib/python3.10/dist-packages (1.5.12)
Requirement already satisfied: six<1.10 in /usr/local/lib/python3.10/dist-packages (from kaggle) (1.16.0)
Requirement already satisfied: certifi in /usr/local/lib/python3.10/dist-packages (from kaggle) (2023.5.7)
Requirement already satisfied: python-dateutil in /usr/local/lib/python3.10/dist-packages (from kaggle) (2.8.2)
Requirement already satisfied: python-datutil in /usr/local/lib/python3.10/dist-packages (from kaggle) (2.8.2)
```

- IMPORTING DATASET FROM KAGGLE

```
[2] !pip install kaggle

Requirement already satisfied: kaggle in /usr/local/lib/python3.10/dist-packages (1.5.12)
Requirement already satisfied: six<1.10 in /usr/local/lib/python3.10/dist-packages (from kaggle) (1.16.0)
Requirement already satisfied: certifi in /usr/local/lib/python3.10/dist-packages (from kaggle) (2023.5.7)
Requirement already satisfied: python-dateutil in /usr/local/lib/python3.10/dist-packages (from kaggle) (2.8.2)
Requirement already satisfied: requests in /usr/local/lib/python3.10/dist-packages (from kaggle) (2.31.1)
Requirement already satisfied: tqdm in /usr/local/lib/python3.10/dist-packages (from kaggle) (4.65.0)
Requirement already satisfied: python-slugify in /usr/local/lib/python3.10/dist-packages (from kaggle) (8.0.1)
Requirement already satisfied: orjson in /usr/local/lib/python3.10/dist-packages (from kaggle) (3.10.3)
Requirement already satisfied: text-unidecode<1.3 in /usr/local/lib/python3.10/dist-packages (from python-slugify-kaggle) (1.1)
Requirement already satisfied: charset-normalizer<3.0.0 in /usr/local/lib/python3.10/dist-packages (from requests-kaggle) (2.0.12)
Requirement already satisfied: idna<3.0 in /usr/local/lib/python3.10/dist-packages (from requests-kaggle) (3.4)
```

```
!mkdir ~/.kaggle
```

```
[4] !cp kaggle.json ~/.kaggle
```

```
[5] !chmod 600 ~/.kaggle/kaggle.json
```

```
[6] !kaggle datasets download -d edrumn/ucf-crime-dataset
```

Downloaded ucf-crime-dataset.zip to /content

```
!unzip ucf-crime-dataset.zip
```

```
inflating: Train/Vandalism/Vandalism049_x264_7870.png
inflating: Train/Vandalism/Vandalism049_x264_7880.png
inflating: Train/Vandalism/Vandalism049_x264_7890.png
inflating: Train/Vandalism/Vandalism049_x264_7900.png
inflating: Train/Vandalism/Vandalism049_x264_7910.png
inflating: Train/Vandalism/Vandalism049_x264_7920.png
inflating: Train/Vandalism/Vandalism049_x264_7930.png
inflating: Train/Vandalism/Vandalism049_x264_7940.png
inflating: Train/Vandalism/Vandalism049_x264_7950.png
inflating: Train/Vandalism/Vandalism049_x264_7960.png
inflating: Train/Vandalism/Vandalism049_x264_7970.png
inflating: Train/Vandalism/Vandalism049_x264_7980.png
inflating: Train/Vandalism/Vandalism049_x264_7990.png
inflating: Train/Vandalism/Vandalism049_x264_800.png
inflating: Train/Vandalism/Vandalism049_x264_800.png
inflating: Train/Vandalism/Vandalism049_x264_810.png
inflating: Train/Vandalism/Vandalism049_x264_820.png
inflating: Train/Vandalism/Vandalism049_x264_830.png
inflating: Train/Vandalism/Vandalism049_x264_840.png
```

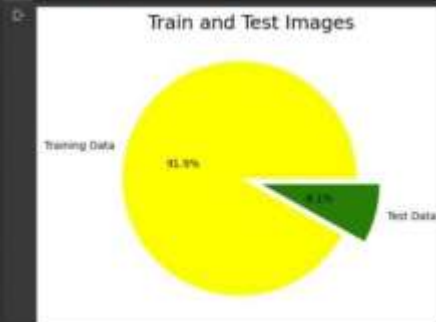
DATAVISUALIZATION OF THE DATASET

```

crimes=[]
train_dir=train_dir
for dir in crime_types:
    train_dir=train_dir.join(train_dir,dir)
    train_dir=train_dir
    test_dir=test_dir.join(test_dir,dir)
    crimes+=dir

plt.figure(figsize=(8, 5))
plt.pie([len(train_dir), len(test_dir)], autopct='%1.1f%%', explode=(0.1, 0.1), labels=['Training Data', 'Test Data'], pctdistance=0.8, colors=['yellow', 'green'])
plt.title('Train and Test Images')

```



TRAINING AND TESTING DATA SEPERATION

```

[8] train_dir = "/content/train"
test_dir = "/content/test"
SEED = 12
IMG_HEIGHT = 64
IMG_WIDTH = 64
BATCH_SIZE = 128
EPOCHS = 5
LR = 0.00001
crime_types=os.listdir(train_dir)
n=len(crime_types)
print("Number of crime categories : ",n)

```

Number of crime categories : 14

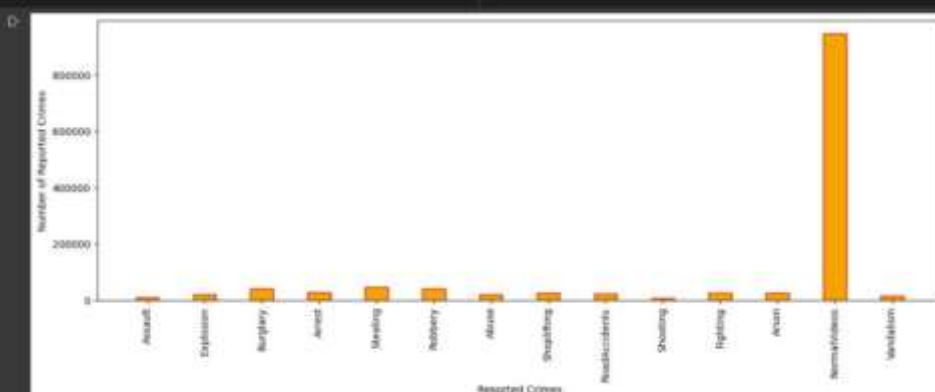
DATAVISUALIZATION OF THE DATASET

```

plt.figure(figsize=(15, 10))
plt.bar(list(crime_types), list(crime_types), width=0.5, align="center", edgecolor="red", color="orange")
plt.xticks(rotation=45)

plt.xlabel("Reported Crimes")
plt.ylabel("Number of Reported Crimes")
plt.show()

```



• TRAIN SET ,TEST SET AND VAL SET

```
10 1 IMG_SHAPE=(64,64)
    #Apply Image_Dataset_from_directory Functionality To Train Set And Test Set
    train_set=Image_Dataset_from_directory(
        train_dir,
        label_mode="categorical",
        batch_size=BATCH_SIZE,
        image_size=IMG_SHAPE,
        shuffle=True,
        seed=SEED,
        validation_split=0.2,
        subset="training",
    )

    val_set=Image_Dataset_from_directory(
        train_dir,
        label_mode="categorical",
        batch_size=BATCH_SIZE,
        image_size=IMG_SHAPE,
        shuffle=True,
        seed=SEED,
        validation_split =0.2,
        subset="validation",
    )

    test_set=Image_Dataset_from_directory(
        test_dir,
        label_mode="categorical",
        class_names=None,
        batch_size=BATCH_SIZE,
        image_size=IMG_SHAPE,
        shuffle=False,
        seed=SEED,
    )
}
```

20 # Configure The Learning Process

```
model=create_model()

model.compile(optimizer="adam",
              loss='categorical_crossentropy',
              metrics=['accuracy'])
```

Model: "sequential_1"

Layer (type)	Output Shape	Param #
densenet121 (Functional)	(None, 2, 2, 1024)	7037504
global_average_pooling2d_1 (GlobalAveragePooling2D)	(None, 1024)	0
dense_4 (Dense)	(None, 256)	262400
dense_5 (Dense)	(None, 512)	131584
dense_6 (Dense)	(None, 1024)	525312
dense_7 (Dense)	(None, 14)	14350

```
-----
Total params: 7,971,150
Trainable params: 933,646
Non-trainable params: 7,037,504
-----
```

- Load the saved model using load_model

```
[ ] #load the saved model using load_model
from tensorflow.keras.models import load_model
model=load_model('crime.h5')

[ ] model.load_weights('crime.h5')
```

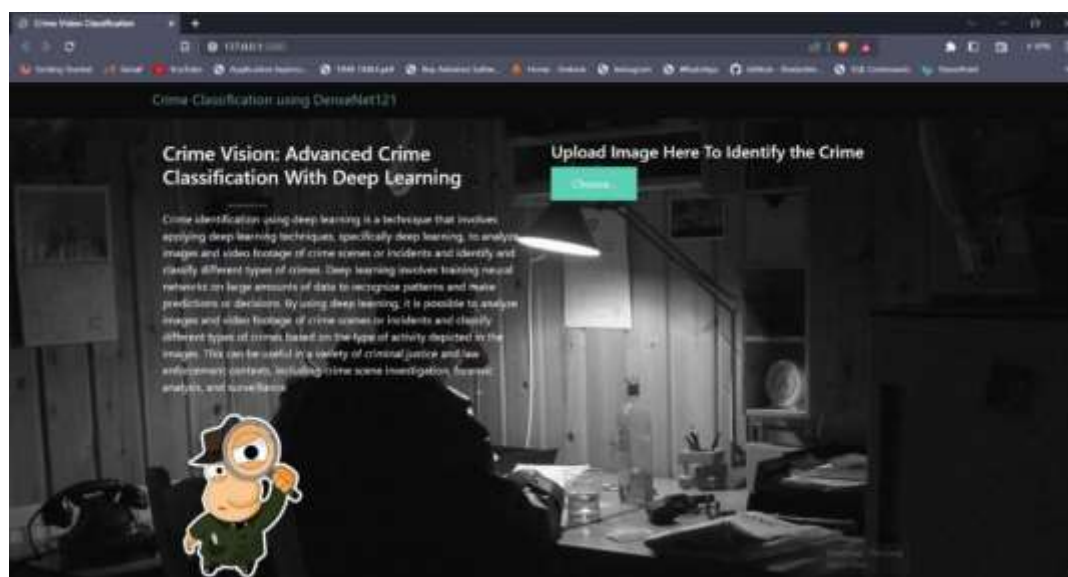
- y_prediction

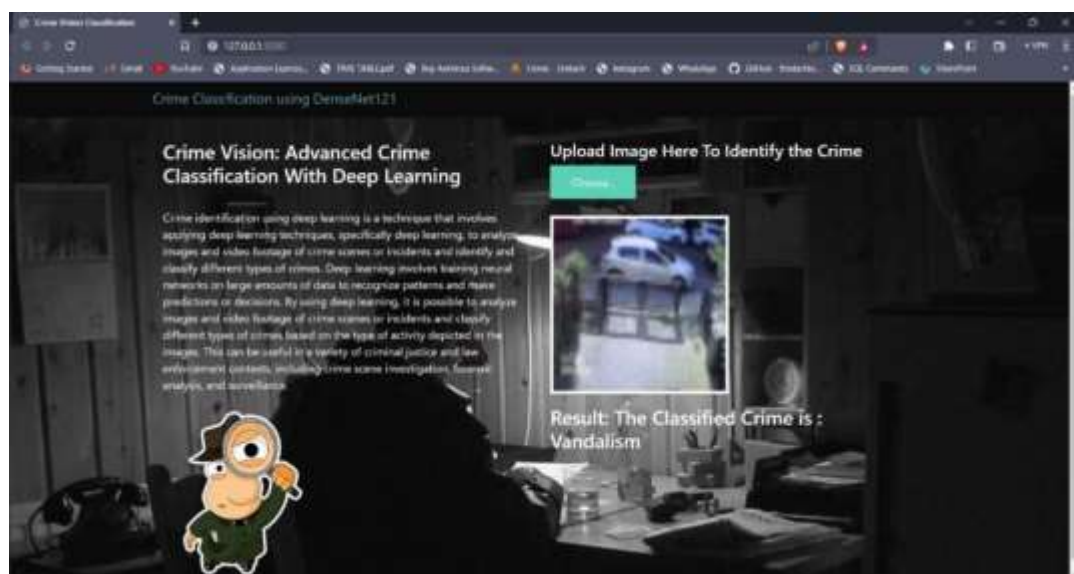
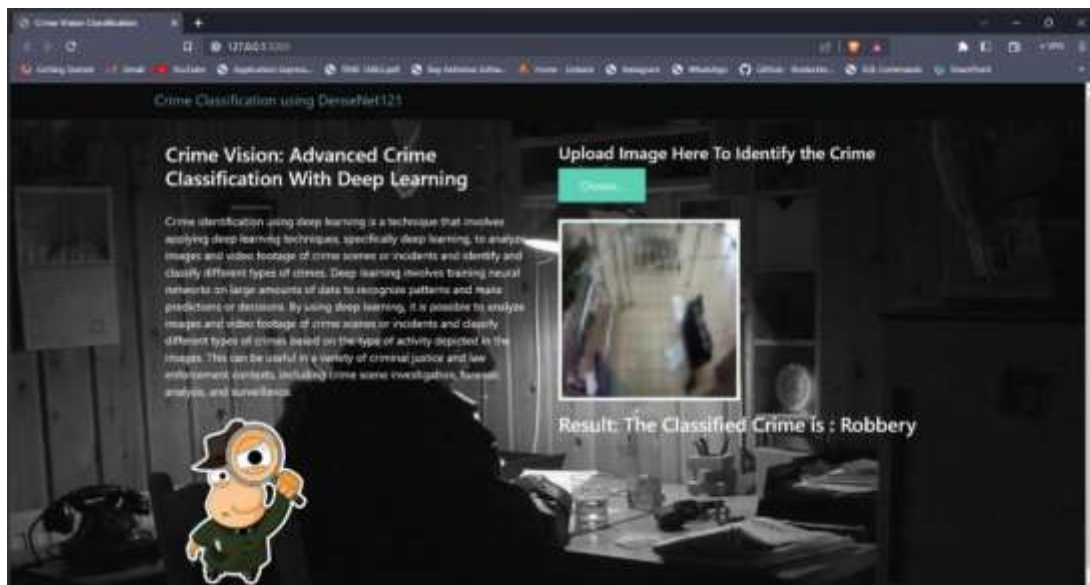
```
[ ] y_true = np.array([])
for x, y in test_set:
    y_true = np.concatenate([y_true, np.argmax(y.numpy(), axis=-1)])

y_pred=model.predict(test_set)
```

D: 878/878 [-----] -- 1827s 5s/step

DEPLOYMENT USING FLASK





7 ADVANTAGES & DISADVANTAGES:

Crime Vision: Advanced Crime Classification with Deep Learning is a system that utilizes deep learning algorithms to classify and analyze various types of crimes. While it offers several advantages, it also has certain disadvantages. Here are some advantages and disadvantages of Crime Vision:

Advantages:

- 1. Enhanced crime classification:** Crime Vision utilizes deep learning algorithms to classify crimes accurately. It can process large volumes of crime data and identify patterns and correlations that may not be apparent to human analysts alone. This can lead to improved crime prevention and investigation strategies.
- 2. Real-time analysis:** Crime Vision has the potential to provide real-time analysis of crime data, allowing law enforcement agencies to respond more quickly to incidents. By rapidly processing and interpreting data, the system can provide valuable insights and support decision-making processes.
- 3. Scalability:** Deep learning algorithms are highly scalable, meaning that Crime Vision can handle large amounts of data without compromising its performance. This scalability enables the system to accommodate increasing crime data over time, making it adaptable to evolving crime patterns and trends.
- 4. Automation and efficiency:** Crime Vision automates the process of crime classification, reducing the manual effort required by human analysts. It can analyze vast amounts of data quickly and efficiently, freeing up resources for other critical tasks within law enforcement agencies.

Disadvantages:

- 1. Reliance on data quality:** Crime Vision heavily relies on the quality and accuracy of the data it processes. If the input data contains errors, biases, or incomplete information, it may impact the reliability and effectiveness of the system's classifications. Ensuring high-quality data is crucial for obtaining accurate results.
- 2. Interpretability challenges:** Deep learning models, including those used in Crime Vision, often lack interpretability. It can be challenging to understand the underlying reasons or factors that contribute to the system's classifications. This lack of interpretability may limit the ability to explain the decision-making process, potentially raising concerns about transparency and accountability.
- 3. Bias and fairness considerations:** Deep learning models can inherit biases present in the training data, which may lead to biased classifications. If the training data is skewed or contains historical biases, Crime Vision may unintentionally perpetuate or amplify these biases. It is essential to carefully curate and evaluate the training data to mitigate potential bias issues.
- 4. Human oversight and ethical concerns:** While Crime Vision can automate crime classification, it should not replace human judgment and oversight entirely. The final decision-making authority should always rest with human analysts who can consider contextual factors, exercise discretion, and ensure ethical considerations are met. Over-reliance on automated systems without proper human oversight can raise ethical concerns and may lead to unintended consequences.

8 APPLICATIONS:

The areas where this solution can be applied:

The Crime Vision: Advanced Crime Classification with Deep Learning solution can be applied in various areas within law enforcement and public safety to enhance crime analysis and investigation processes. Here are some key areas where this solution can be applied:

- 1. Crime Classification and Prediction:** The primary application of Crime Vision is in classifying different types of crimes accurately. It can analyze historical crime data to identify patterns and trends, which can help in predicting future criminal activities in specific areas or time periods. This predictive capability allows law enforcement agencies to allocate resources more efficiently and proactively respond to potential crime hotspots.
- 2. Real-Time Crime Analysis:** Crime Vision's ability to process data in real-time enables law enforcement to respond quickly to ongoing incidents. It can help monitor live data feeds from surveillance cameras, social media, emergency calls, and other sources to provide immediate insights into developing crime situations.
- 3. Criminal Investigation Support:** By analyzing crime data and identifying patterns, Crime Vision can assist investigators in linking seemingly unrelated criminal activities, identifying potential suspects, and generating leads. It can also help prioritize cases based on their severity and urgency.
- 4. Resource Allocation and Deployment:** Law enforcement agencies can use Crime Vision to optimize resource allocation by identifying areas with higher crime rates or potential emerging threats. This can aid in deploying police officers, emergency response teams, and other resources where they are most needed.
- 5. Crime Prevention Strategies:** With its predictive capabilities, Crime Vision can support the development of targeted crime prevention strategies. By understanding crime patterns and factors contributing to criminal activities, law enforcement can implement proactive measures to deter criminals and improve community safety.
- 6. Criminal Justice and Policy Planning:** The insights provided by Crime Vision can be valuable for policymakers and criminal justice planners. It can help in assessing the effectiveness of existing policies, identifying areas of improvement, and formulating evidence-based crime reduction strategies.
- 7. Counterterrorism and National Security:** Crime Vision's deep learning algorithms can be adapted to analyze data related to terrorism and national security threats. It can assist in identifying suspicious activities, potential terrorist networks, and tracking illicit financial transactions.
- 8. Cybercrime Analysis:** In addition to conventional crimes, Crime Vision can be extended to analyze and classify cybercrimes. It can assist in detecting cyber threats, data breaches, and patterns of online criminal activities.

9. Traffic Safety and Accident Analysis: Crime Vision can be utilized to analyze traffic-related data, identify accident-prone areas, and improve traffic safety measures. It can also support accident investigation and reconstruction efforts.

10. Public Safety Planning: By understanding crime patterns and risks, Crime Vision can contribute to public safety planning, ensuring that communities are well-prepared for potential emergencies or natural disasters.

9 CONCLUSION:

Crime Vision finds applications in crime classification and prediction, real-time crime analysis, criminal investigation support, resource allocation, crime prevention strategies, policy planning, counterterrorism, cybercrime analysis, traffic safety, and public safety planning. It has the potential to enhance these areas by providing valuable insights and aiding in proactive decision-making.

Crime Vision can be applied in various areas within law enforcement and public safety. It can assist in crime classification and prediction, real-time crime analysis, criminal investigation support, resource allocation, crime prevention strategies, policy planning, counterterrorism, cybercrime analysis, traffic safety, and public safety planning.

Overall, Crime Vision has the potential to be a valuable asset in improving crime analysis, prevention, and public safety efforts. Responsible implementation and continuous evaluation will be key to maximizing its benefits and addressing any limitations or ethical concerns that may arise.

10 FUTURE SCOPE:

Enhancements that can be made in the future.

Looking ahead, there are several potential enhancements and future scope for Crime Vision: Advanced Crime Classification with Deep Learning:

1. Improved Interpretability: Addressing the challenge of interpretability in deep learning models would be valuable. Developing techniques to provide explanations for the system's classifications can enhance transparency, accountability, and user trust. This could involve integrating methods such as attention mechanisms, model-agnostic explanations, or rule-based approaches to provide meaningful insights into the decision-making process.

2. Fairness and Bias Mitigation: Further research and development efforts can focus on addressing bias and fairness issues in Crime Vision. Techniques like data preprocessing, algorithmic fairness frameworks, and ongoing bias monitoring can be implemented to mitigate biases and ensure fair and equitable crime classification.

3. Continual Learning and Adaptation: Enabling Crime Vision to continually learn and adapt to changing crime patterns and emerging threats can enhance its effectiveness. Incorporating techniques such as online learning and incremental training can allow the system to dynamically update its knowledge base and improve its classification accuracy over time.

4. Multimodal Analysis: Integrating multiple data sources, such as text, images, video, and audio, can provide a richer understanding of crimes. Expanding Crime Vision's capabilities to analyze and fuse different modalities of data can enhance its crime classification accuracy and provide more comprehensive insights.

5. Collaborative Intelligence: Enabling Crime Vision to collaborate and share information with other systems and law enforcement agencies can amplify its effectiveness. Developing frameworks for data sharing, interoperability, and collaborative analysis can help build a more connected and comprehensive crime analysis ecosystem.

6. Privacy-Preserving Techniques: As privacy concerns continue to be crucial, exploring privacy-preserving techniques can be beneficial. Techniques like federated learning or secure multi-party computation can be leveraged to ensure that sensitive data is protected while still allowing Crime Vision to learn from a broader range of data sources.

7. User-Friendly Interfaces: Improving the user interface and designing intuitive visualizations can enhance the usability and adoption of Crime Vision. User-friendly interfaces that present actionable insights and facilitate interactive exploration of crime data can empower law enforcement agencies to make informed decisions efficiently.

8. Integration with IoT and Smart City Infrastructure: Integrating Crime Vision with IoT devices and smart city infrastructure can enhance its data sources and capabilities. Leveraging data from sensors, surveillance cameras, and other IoT devices can provide real-time situational awareness and improve the system's accuracy and response capabilities.

9. Sentiment and Social Media Analysis: Expanding the scope of Crime Vision to include sentiment analysis and social media monitoring can provide valuable insights into public sentiment, emerging threats, and potential crime indicators. This can aid in understanding the social context surrounding crimes and enable proactive crime prevention measures.

10. Ethical Guidelines and Governance Frameworks: Establishing clear ethical guidelines and governance frameworks specific to the implementation and usage of Crime Vision is essential. These frameworks should address issues such as data privacy, bias mitigation, accountability, and human oversight to ensure responsible and ethical deployment of the system.

11 BIBLIOGRAPHY:

[1] Shah, N., Bhagat, N. & Shah, M. Crime forecasting: a machine learning and computer vision approach to crime prediction and prevention. Visual Computing for Industry, Biomedicine, and Art 4, 1–14 (2021) .

https://www.researchgate.net/publication/320067777_Examining_Deep_Learning_Architectures_for_Crime_Classification_and_Prediction

[2] Chun, S. A. et al. Crime prediction model using deep neural networks, 512–514 (2019).

<https://www.sciencedirect.com/science/article/pii/S2590291122000961>

[3] Kshatri, S. S. et al. An empirical analysis of machine learning algorithms for crime prediction using stacked generalization: An ensemble approach. IEEE Access 9, 67488–67500 (2021).

<https://github.com/topics/crime-classification>

[4] Janiesch, C., Zschech, P. & Heinrich, K. Machine learning and deep learning. Electronic Markets 31 (3), 685–695 (2021).

[5] <https://nmcareereducation.smartinternz.com/saas-guided-project/3/crime-vision-advanced-crime-classification-with-deep-learning>

APPENDIX

A. SOURCE CODE AND FLASK DEPLOYMENT:

GITHUB LINK: <https://github.com/Sneha-Snigdha-SV/Advanced-Crime-Classification-With-Deep-Learning/tree/main>