

Ecommerce Sales Dashboard

Quarter

Qtr 1

Qtr 2

Qtr 3

Qtr 4

State

Andhra Pradesh

5240

Sum of Amount

907

Sum of Profit

59

Sum of Quantity

1898

Sum of AOV

Profit by Month

600

400

200

0

January

February

March

Sum of Amount by State

Andhra Pradesh



0K

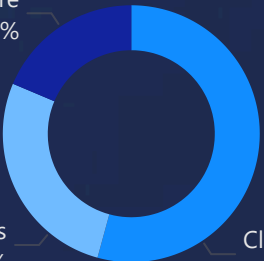
5K

Sum of Quantity by Category

Furniture
19%

Electronics
27%

Clothing
54%



Sum of Quantity by PaymentMode

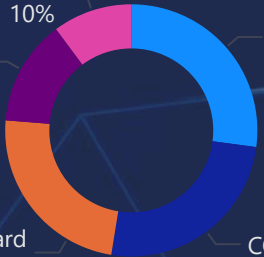
Debit Card
10%

UPI 14%

Credit Card
24%

EMI 27%

COD 25%



Sum of Profit by Sub-Category

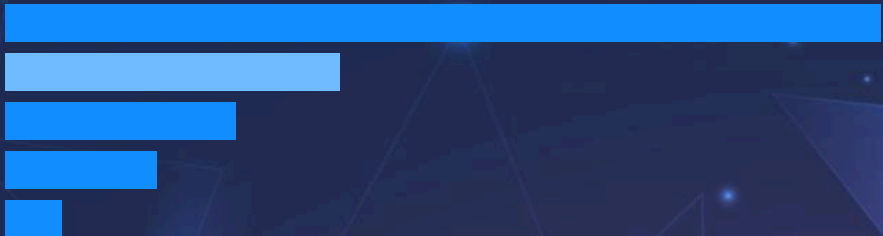
Phones

Bookcases

Stole

Printers

Shirt



0

200

400

600

Sum of Amount by CustomerName

2K

0K

Krutika

Manju

Ankur

Shreya

