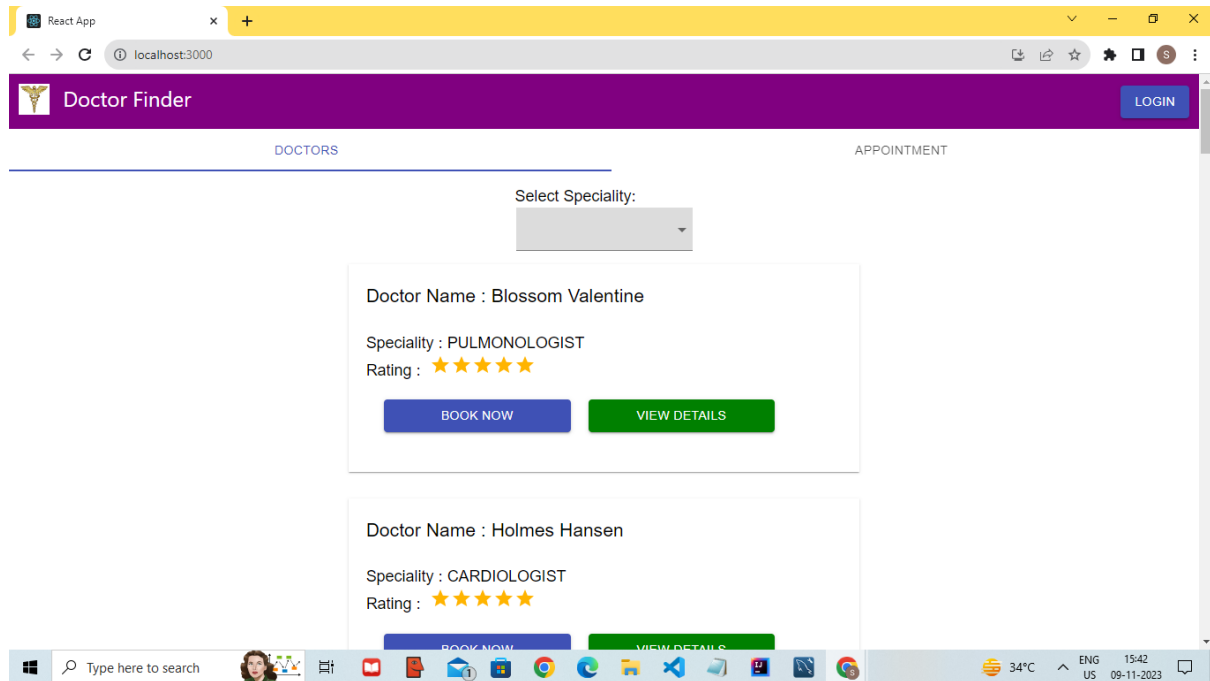
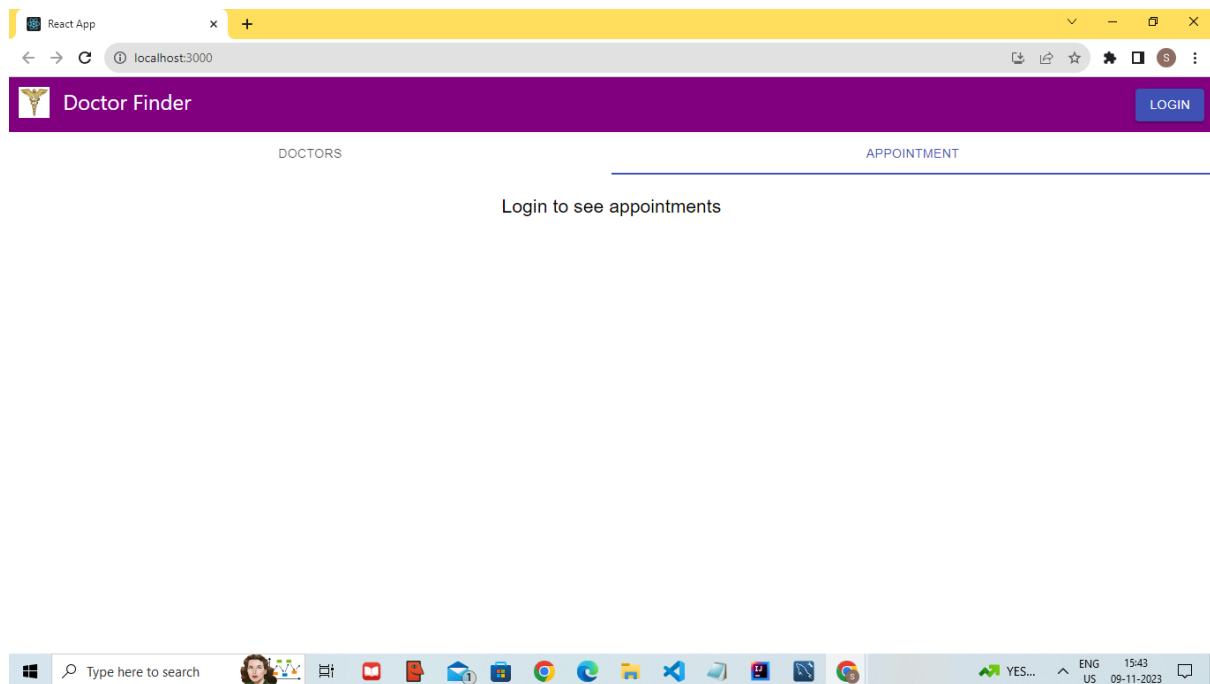


Capstone Frontend Project

Home Page



Login to see Appointment Details



Registration

The screenshot shows a web browser window with the title "React App" and the address bar displaying "localhost:3000". The application header is purple with the text "Doctor Finder" and a "LOGIN" button. Below the header, there are three tabs: "DOCTORS", "Authentication", and "APPOINTMENT". The "Authentication" tab is active, showing a sub-header with "LOGIN" and "REGISTER" options. The "REGISTER" option is selected, and the form contains the following fields:

- First Name * (placeholder: Please fill out this field)
- Last Name * (placeholder: Please fill out this field)
- Email * (placeholder: Please fill out this field)
- Password * (placeholder: Please fill out this field)
- Mobile No. * (placeholder: Please fill out this field)

A blue "REGISTER" button is located at the bottom of the form.

The screenshot shows the same web browser window as the previous one, but the registration form is now filled with data:

- First Name *: Sneha
- Last Name *: R
- Email *: sneha23@gmail.com
- Password *: *****
- Mobile No. *: 1234567891

The blue "REGISTER" button remains at the bottom of the form.

Valid Input

React App

localhost:3000

Doctor Finder

DOCTORS

APPOINTMENT

Authentication

LOGIN REGISTER

Email *

Sneha23123456

Enter valid Email

Password *

Please fill out this field

LOGIN

Type here to search

Hot...

ENG US 15:49 09-11-2023

Login

React App

localhost:3000

Doctor Finder

DOCTORS

APPOINTMENT

Authentication

LOGIN REGISTER

Email *

sneha23@gmail.com

Password *

Login Successful!

LOGIN

Type here to search

34°C

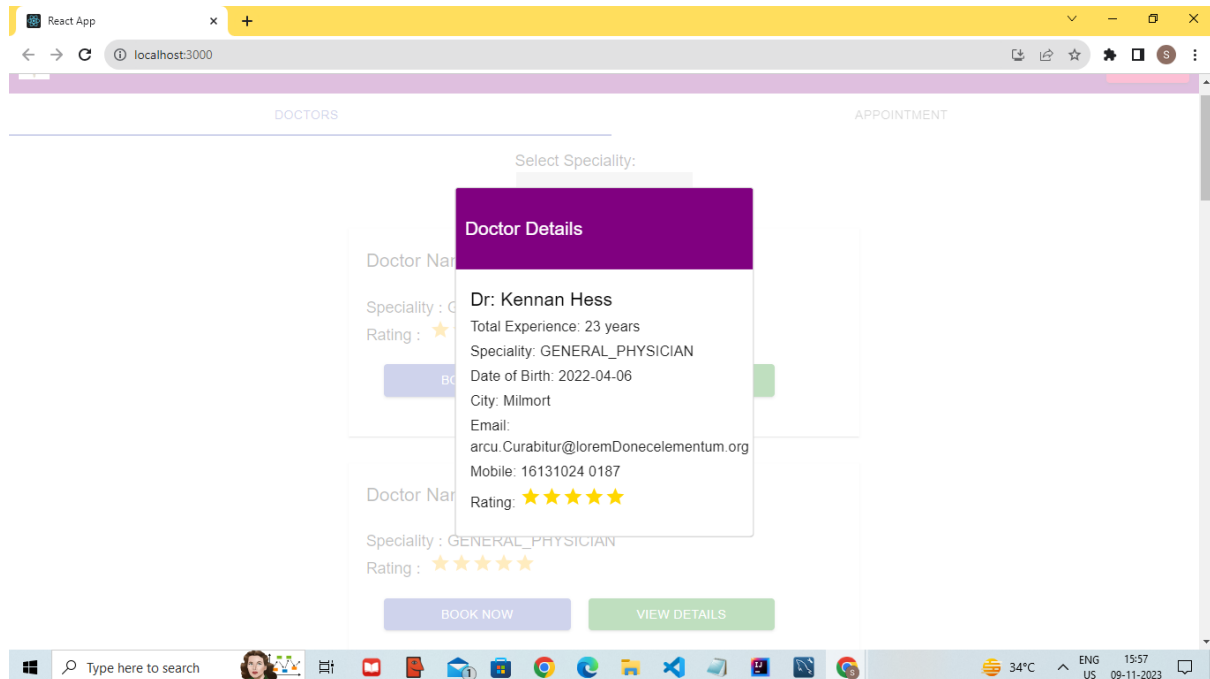
ENG US 15:51 09-11-2023

Doctor List

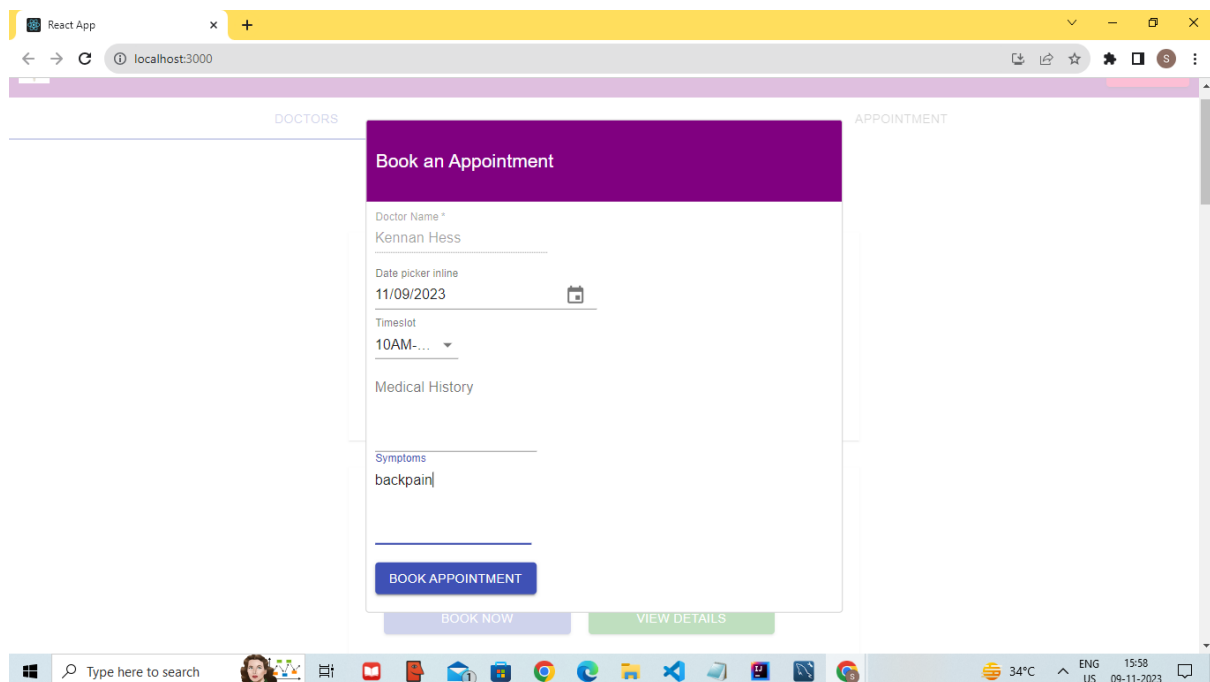
The screenshot shows a web browser window with the URL `localhost:3000`. The application is titled "Doctor Finder" and has a "LOGOUT" button in the top right corner. The main content area is divided into two sections: "DOCTORS" and "APPOINTMENT". A dropdown menu is open, displaying a list of specialities: "CARDIOLOGIST", "GENERAL_PHYSICIAN", "DENTIST", "PULMONOLOGIST", "ENT", and "GASTRO". The "DENTIST" option is currently selected. Below the dropdown, two doctor cards are visible. The first card shows "Doctor Name : He", "Speciality : DENTIST", and a "Rating : ★★★★★". It has two buttons: "BOOK NOW" and "VIEW DETAILS". The second card shows "Doctor Name : Cadman Garcia", "Speciality : DENTIST", and a "Rating : ★★★★★". It also has "BOOK NOW" and "VIEW DETAILS" buttons. The Windows taskbar at the bottom shows the search bar, several application icons, and the system clock displaying "15:54" on "09-11-2023".

The screenshot shows the same web browser window, but the dropdown menu is closed. The "DOCTORS" section now displays a list of three doctors. Each doctor card includes the doctor's name, speciality, rating, and two buttons: "BOOK NOW" and "VIEW DETAILS". The first doctor is "Doctor Name : Alexis Rodriguez" with "Speciality : CARDIOLOGIST" and a "Rating : ★★★★★". The second doctor is "Doctor Name : Ocean Garner" with "Speciality : PULMONOLOGIST" and a "Rating : ★★★★★". The third doctor is "Doctor Name : Tanner Carpenter" with "Speciality : GASTRO" and a "Rating : ★★★★★". The "APPOINTMENT" section is currently empty. The Windows taskbar at the bottom shows the search bar, application icons, and the system clock displaying "15:55" on "09-11-2023" with a temperature of "34°C".

Doctor Details



Book an Appointment



View Appointment Details

The screenshot shows a web browser window with the URL `localhost:3000`. The application has a purple header with the text "Doctor Finder" and a "LOGOUT" button. Below the header, there are two tabs: "DOCTORS" and "APPOINTMENT". The "APPOINTMENT" tab is active, displaying two appointment cards. Each card contains the doctor's name, date, symptoms, and medical history, along with a "RATE APPOINTMENT" button.

React App x +

localhost:3000

Doctor Finder LOGOUT

DOCTORS APPOINTMENT

Dr: Kennan Hess
Date: 2023-11-09
Symptoms: backpain
priorMedicalHistory:
RATE APPOINTMENT

Dr: Uriah Head
Date: 2023-11-09
Symptoms: chest pain
priorMedicalHistory:
RATE APPOINTMENT

Type here to search

Wat... ENG US 16:10 09-11-2023

Rate appointment

The screenshot shows the same web browser window as before, but now the "RATE APPOINTMENT" button for the first doctor, Dr. Kennan Hess, has been clicked. A modal form titled "Rate an Appointment" is displayed over the appointment card. The form includes a "Comments" text area, a "Rating" section with five stars and a "Select a rating" prompt, and a "RATE APPOINTMENT" button.

React App x +

localhost:3000

Doctor Finder LOGOUT

DOCTORS APPOINTMENT

Dr: Kennan Hess
Date: 2023-11-09
Symptoms: backpain
priorMedicalHistory:
RATE APPOINTMENT

Rate an Appointment

Comments

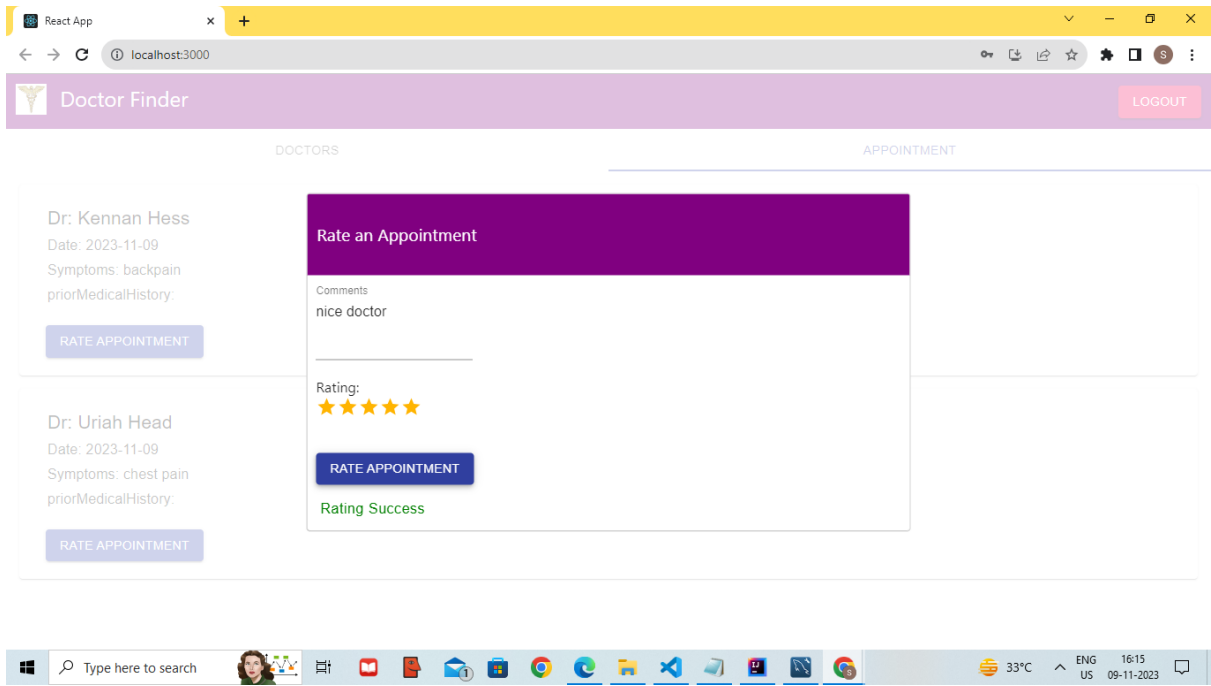
Rating:
★★★★★
Select a rating

RATE APPOINTMENT

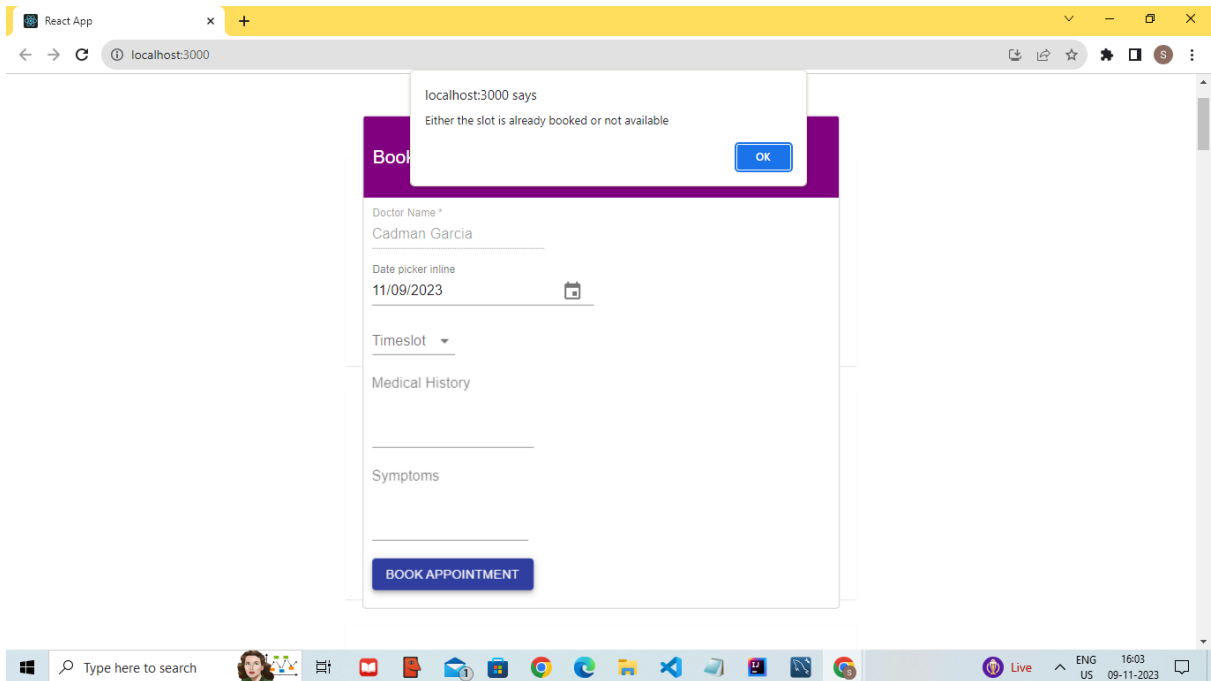
Dr: Uriah Head
Date: 2023-11-09
Symptoms: chest pain
priorMedicalHistory:
RATE APPOINTMENT

Type here to search

33°C ENG US 16:14 09-11-2023



Slot not Available



Logout

DOCTORS

APPOINTMENT

Login to see appointments