



Sum of Sales and Sum of Profit by Category



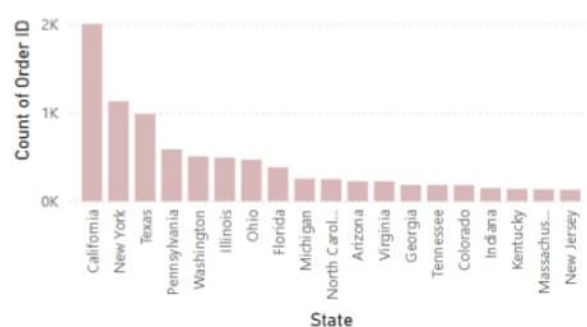
Sum of Profit by Region



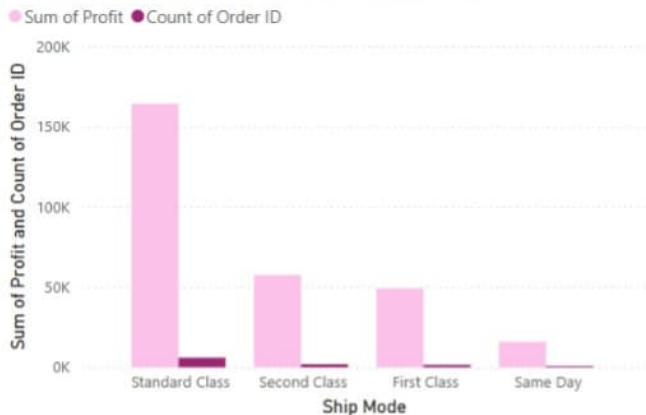
Sum of Sales and Sum of Profit by Segment



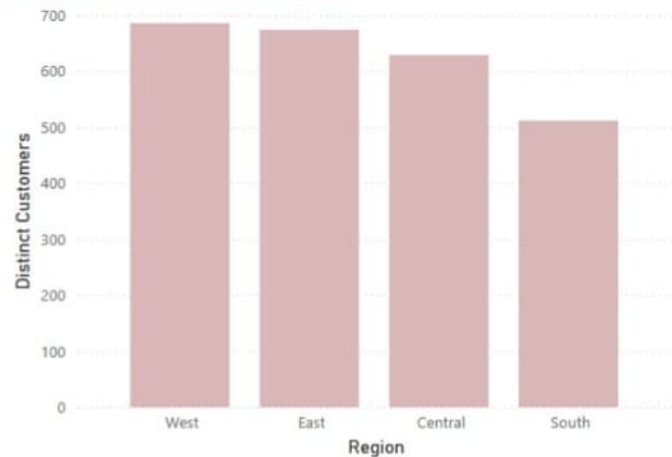
Count of Order ID by State



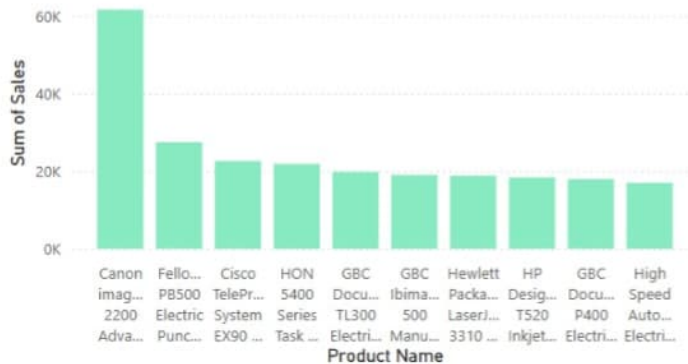
Sum of Profit and Count of Order ID by Ship Mode



Distinct Customers by Region



Sum of Sales by Product Name



Product ID

- ☐ FUR-BO-10000112
- ☐ FUR-BO-10000330
- ☐ FUR-BO-10000362
- ☐ FUR-BO-10000468
- ☐ FUR-BO-10000711
- ☐ FUR-BO-10000780
- ☐ FUR-BO-10001337
- ☐ FUR-BO-10001519
- ☐ FUR-BO-10001567
- ☐ FUR-BO-10001601
- ☐ FUR-BO-10001608



Sum of Sales by Month



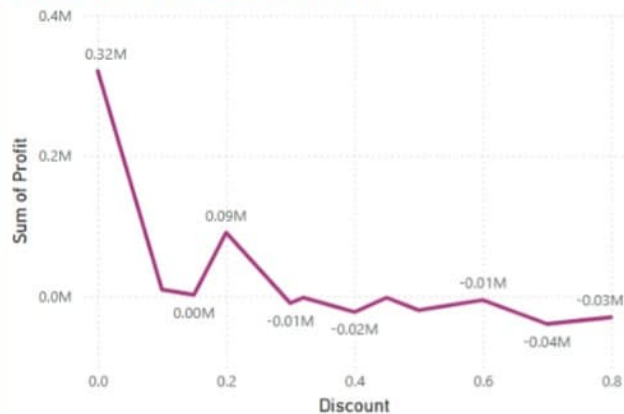
Product ID

- ☐ FUR-BO-10000112
- ☐ FUR-BO-10000330
- ☐ FUR-BO-10000362
- ☐ FUR-BO-10000468
- ☐ FUR-BO-10000711
- ☐ FUR-BO-10000780
- ☐ FUR-BO-10001337
- ☐ FUR-BO-10001519
- ☐ FUR-BO-10001567
- ☐ FUR-BO-10001601
- ☐ FUR-BO-10001608
- ☐ FUR-BO-10001612

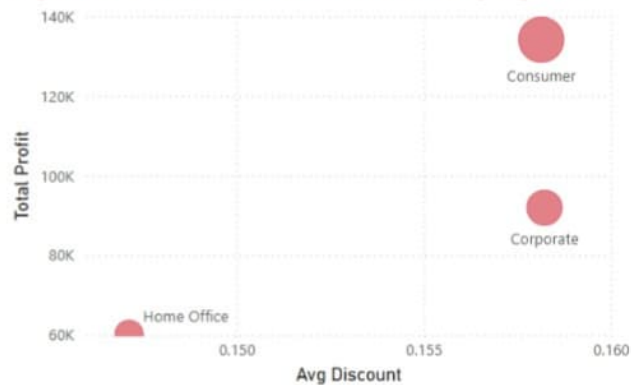
Segment	Central	East	South	West	Total
Consumer	2,52,031.43	3,50,908.17	1,95,580.97	3,62,880.77	11,61,401.35
Corporate	1,57,995.81	2,00,409.35	1,21,885.93	2,25,855.27	7,06,146.37
Home Office	91,212.64	1,27,463.73	74,255.00	1,36,721.78	4,29,653.15
Total	5,01,239.89	6,78,781.24	3,91,721.91	7,25,457.82	22,97,200.86



Sum of Profit by Discount

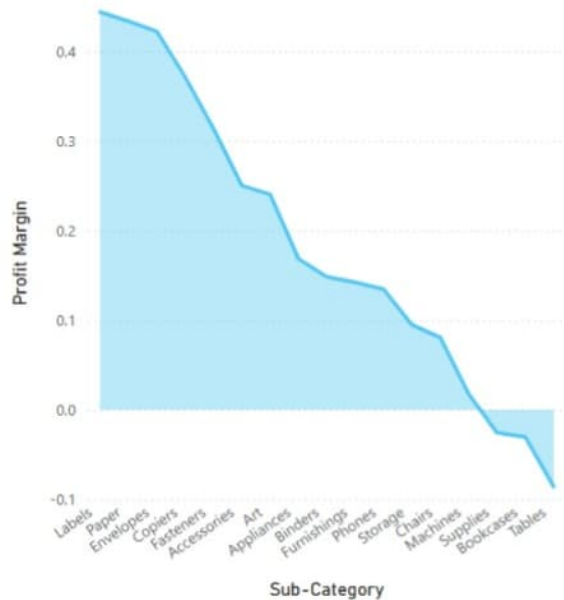


Avg Discount, Total Profit and Count of Order ID by Segment





Profit Margin by Sub-Category



Total Profit per last Month

