

# Credit Card Transaction Report

Revenue

55M

Total Interest

7.8M

Trans Amount

44M

Trans Count

655K

Q4

Q3

Q2

Q1

Week\_Start\_Date

All

Silver

Blue

Gold

Platinum

Medium

Low

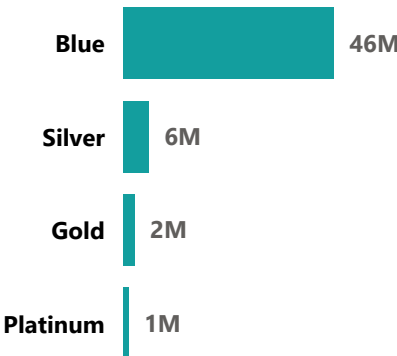
High

F

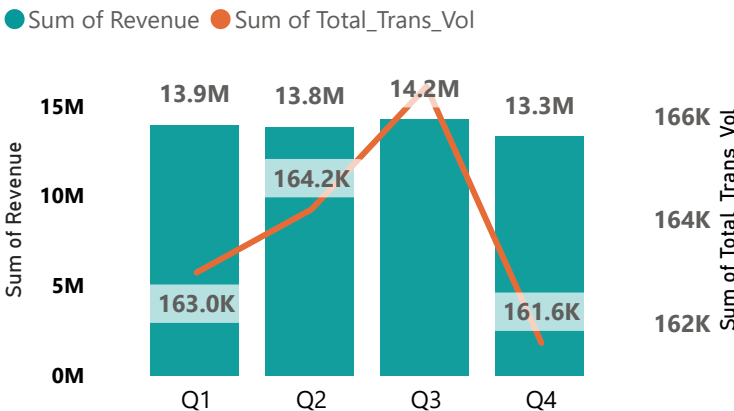
M

Card_Category	Sum of Revenue	Sum of Total_Trans_Amt	Sum of Interest_Earned
Blue	4,60,98,278.86	36924864	6488425
Silver	55,86,332.28	4586746	812081
Gold	24,54,072.16	2024078	373784
Platinum	11,35,608.05	953314	161629
Total	5,52,74,291.35	44489002	7835919

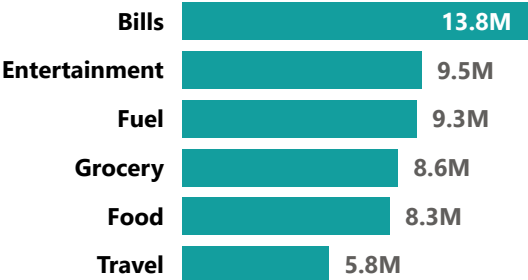
Card Category



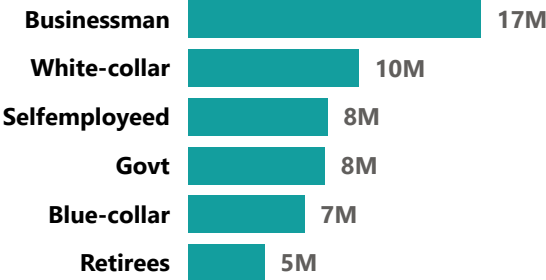
QTR Revenue & total trans count



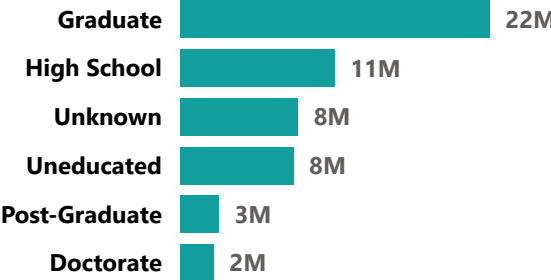
Revenue by Expenditure Type



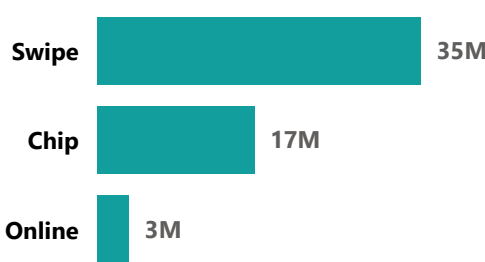
Revenue by Job Type



Revenue by Education Type



Use Chip



Credit Card Customer Report

Revenue

55M

Total Interest

7.8M

Income

576M

CSS

3.19

Q4

Q3

Q2

Q1

Silver

Blue

Gold

Platinum

Swipe

Online

Chip

Week\_Start\_Date

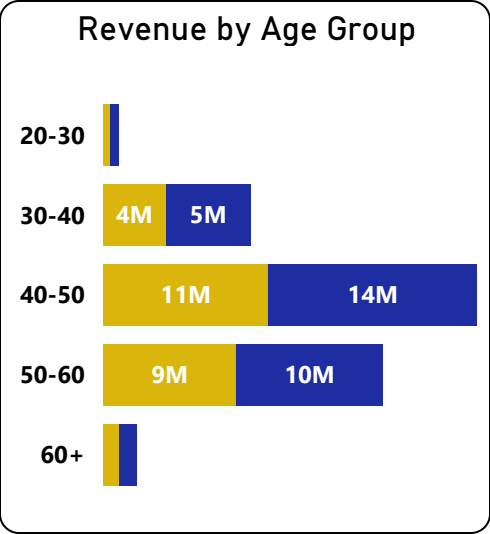
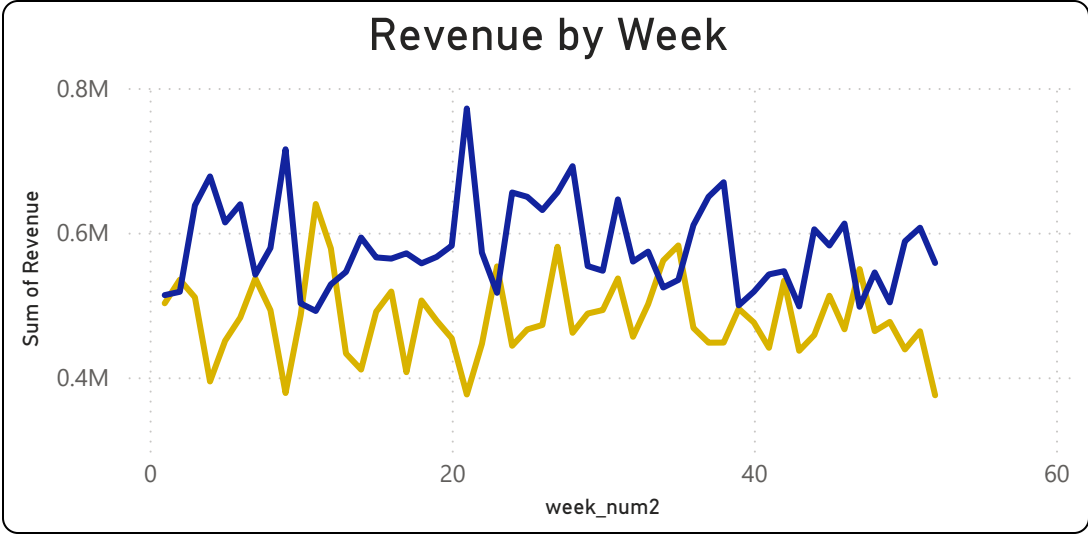
All

M

F

30.22M

25.05M



Customer_Job	Sum of Revenue	Sum of Interest_Earned	Sun
Retirees	45,35,184.24	630359	4
Blue-collar	69,04,278.57	952801	7
Govt	81,11,701.37	1160016	8
Selfemployeed	82,61,757.81	1119742	7
White-collar	1,01,12,036.18	1440554	10
Businessman	1,73,49,333.18	2532447	18
Total	5,52,74,291.35	7835919	57

