

Cucumber Report

Apr 6, 2024, 5:07:12 PM

Start : Apr 06, 5:06:54.414 PM

End : Apr 06, 5:07:09.285 PM

Duration : 14.871 s

Features

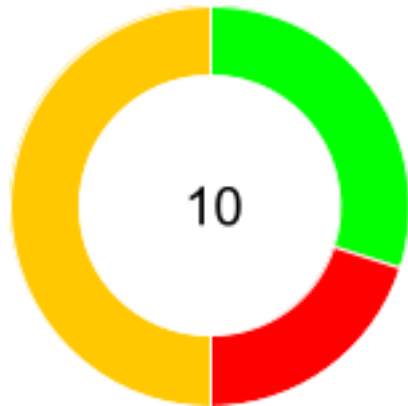
Scenarios

Steps

PASSED - 0
FAILED - 1
SKIPPED - 0

PASSED - 0
FAILED - 2
SKIPPED - 0

PASSED - 3
FAILED - 2
SKIPPED - 5




Feature		Scenario				Step			
Name	Duration	T	P	F	S	T	P	F	S
<u>Compose mail feature</u>	14.871 s	2	0	2	0	10	3	2	5

#	Feature Name	Scenario Name
1	<u>Compose mail feature</u>	<u>Successful Login with Valid entries</u>
2		<u>Compose mail functionality</u>


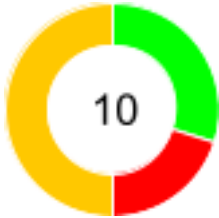


#	Feature Name	T	P	F	S	Duration
1	<u>Compose mail feature</u>	2	0	2	0	14.871 s

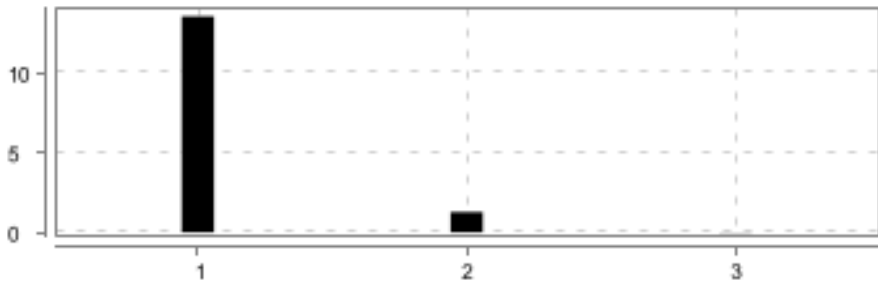



#	Feature Name	Scenario Name	T	P	F	S	Duration
1	<u>Compose mail feature</u>	<u>Successful Login with Valid entries</u>	3	2	1	0	14.858 s
2		<u>Compose mail functionality</u>	7	1	1	5	0.037 s

Compose mail feature

FAILED	DURATION - 14.871 s	Scenarios		Steps	
/ 5:06:54.414 PM // 5:07:09.285 PM /		Total - 2		Total - 10	
		Pass - 0		Pass - 3	
		Fail - 2		Fail - 2	
		Skip - 0		Skip - 5	

Successful Login with Valid entries

<div>FAILED</div> <div>DURATION - 14.858 s</div>		<div></div>	<div>Steps</div> <div>Total - 3</div> <div>Pass - 2</div> <div>Fail - 1</div> <div>Skip - 0</div>	<div></div>
<div>/ 5:06:54.427 PM // 5:07:09.285 PM /</div>				
<div>Compose mail feature</div>				

#	Step / Hook Details	Status	Duration
1	Given User navigates to the website gmail.com	PASSED	13.549 s
2	When Enter valid credentials	PASSED	1.278 s
3	Then Log in successfully	FAILED	0.015 s
	java.lang.NullPointerException: Cannot invoke "pageObject.Login.enter_Pass(String)" because "this.log" is null at stepDefination.Gmail_Stepdef.log_in_successfully(Gmail_Stepdef.java:48) at ?.Log in successfully(file:///C:/Users/Dell/eclipse-workspace/Gmail/src/test/java/feature/Compose_Functionality.feature:9) * Not displayable characters are replaced by '?'.		

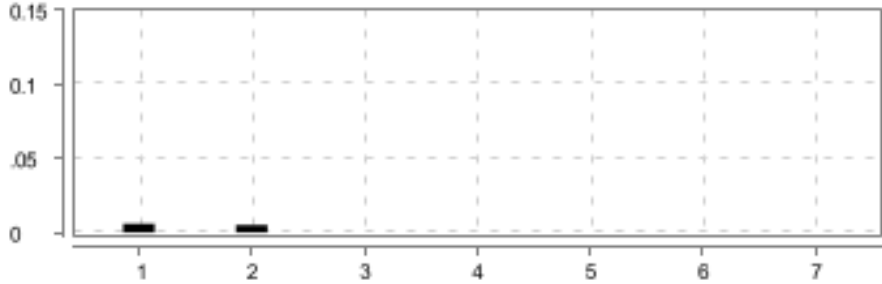
Compose mail functionality

FAILED

DURATION - 0.037 s

/ 5:06:54.440 PM // 5:06:54.477 PM /

Compose mail feature




Steps

Total - 7

Pass - 1

Fail - 1

Skip - 5



#	Step / Hook Details	Status	Duration
1	Given User click on compose mail and compose window openedt	PASSED	0.006 s
2	When Add recipients address ie. To , CC (carbon copy) , BCC (blind carbon copy) fields	FAILED	0.005 s
	Step undefined		
3	And Select Formatting Option to change font, make bold & change text color	SKIPPED	0.000 s
4	And Add Subject and Message body	SKIPPED	0.000 s
5	And Attach the file	SKIPPED	0.000 s
6	And click on send option	SKIPPED	0.000 s
7	Then email is successfully sent	SKIPPED	0.000 s