

Stock Analysis

Revenue

12,892

Cost of revenue

684

Gross Profit

12,208

Revenue(YoY)

1.336

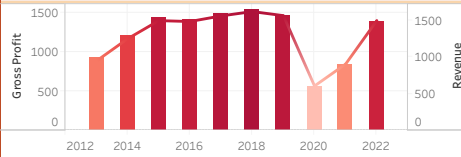
Net Income

552

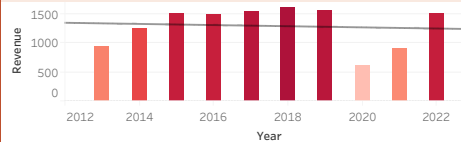
EPS(Basic)

3.740

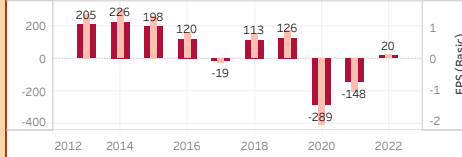
Gross Profit



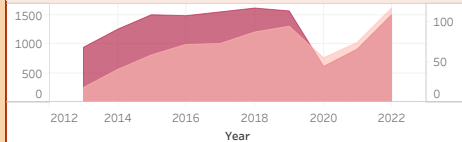
Yearly Revenue



Net Income and Earnings Per Share (EPS)



Revenue and Cost of Revenue over Time



Operating Margin, Profit Margin, and Free Cash Flow Margin

