



Stores

Transactions

Customers



Country: All

Select all

Canada

Mexico

USA

59.68%

Profit Margin

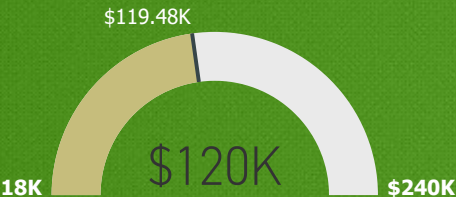
\$716K

Total Profit

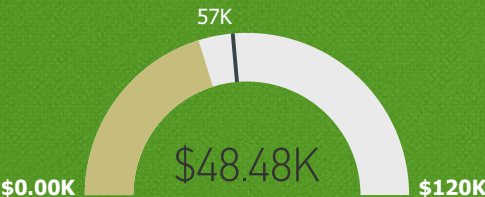
\$1M

Total Revenue

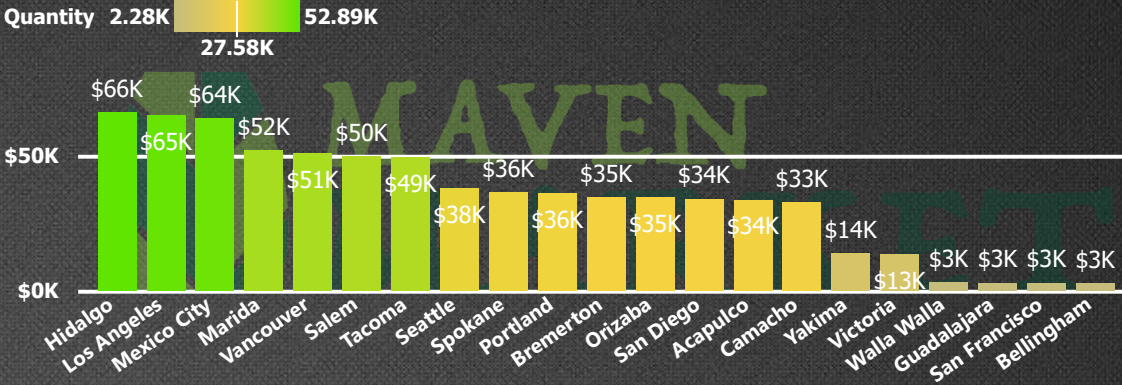
Revenue Vs. Target



Cost Vs. Quantity



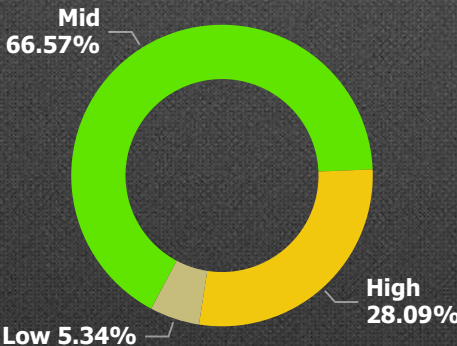
Profit By District



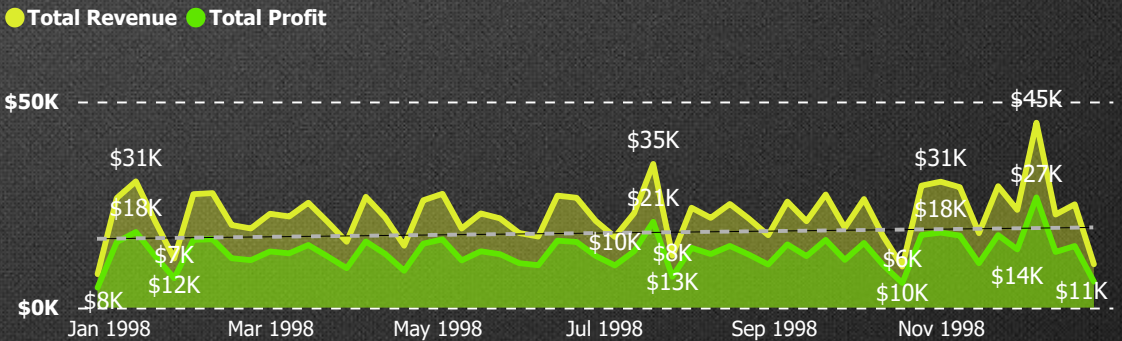
Monthly Cost And Profit



Profit by Price_Tier



Weekly Revenue Trending



Product Brand	Total Transactions	Total Profit	Profit Margin	Return Rate
Hermanos	5,342	\$21,753	58.64%	0.95%
Ebony	5,238	\$20,354	59.81%	0.96%
Tell Tale	5,112	\$19,982	58.05%	0.99%
Tri-State	5,099	\$19,980	58.91%	1.10%
High Top	4,940	\$19,810	60.42%	1.01%
Nationeel	4,408	\$18,617	60.44%	1.18%
Best Choice	4,218	\$18,355	60.64%	0.81%
Horatio	4,195	\$17,737	58.42%	1.26%
Fort West	4,108	\$15,834	59.80%	0.97%
Fast	4,097	\$16,469	61.03%	1.07%
Total	113,668	\$449,627	59.94%	1.00%



567K

Quantity Sold


5651

Quantity Returned

Products Sold By Stores

Quantity 2.28K 41.81K

22.04K



Revenue By Region

Region North W... Mexico C... South W... Canada ... Mexico S... ▶

North West

South West

\$166K

Canada ...

Mexico...

\$442K

Mexico Central

\$108K

\$87K

Mexico West

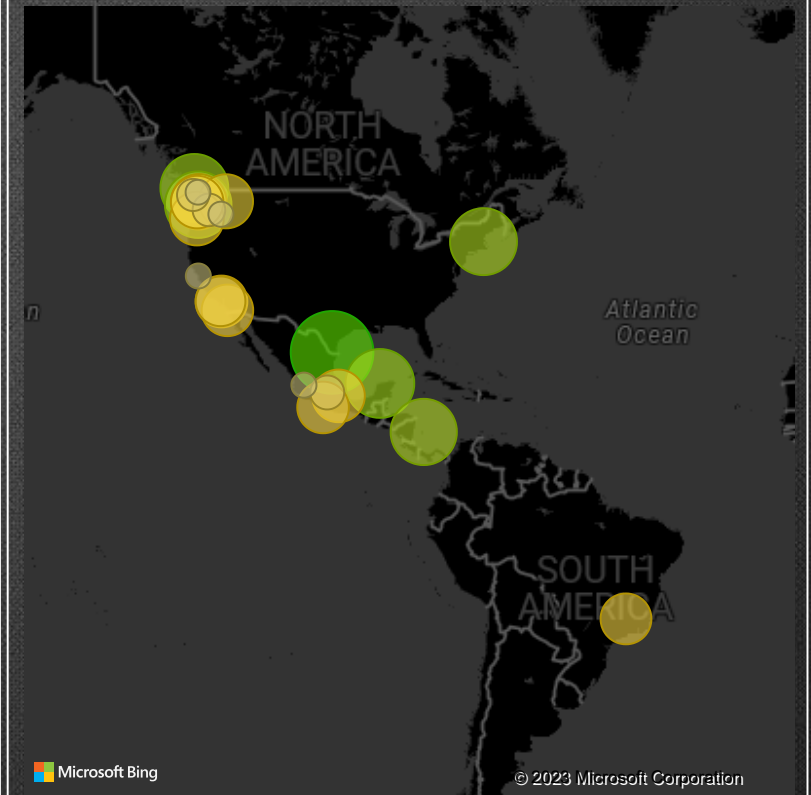
\$61K

\$330K

Store Details

store_name	store_type	Quantity Sold	Total Returns	Total Profit
Store 1	Supermarket	26679	229	\$33,688
Store 10	Supermarket	27334	217	\$34,521
Store 11	Supermarket	28447	251	\$35,983
Store 12	Deluxe Supermarket	41808	394	\$52,257
Store 13	Deluxe Supermarket	39182	321	\$49,689
Store 14	Small Grocery	2319		\$2,912
Store 15	Supermarket	29854	248	\$37,798
Store 16	Supermarket	28898	265	\$36,343
Store 17	Deluxe Supermarket	39090	321	\$49,446
Store 18	Mid-Size Grocery	11080	97	\$13,848
Store 19	Deluxe Supermarket	40152	359	\$50,955
Store 2	Small Grocery	2281		\$2,848
Store 20	Mid-Size Grocery	10600	108	\$13,386
Store 21	Deluxe Supermarket	38608	314	\$48,653
Store 22	Small Grocery	2441		\$3,124
Store 23	Mid-Size Grocery	10886	107	\$13,896
Store 24	Supermarket	26782	245	\$33,962
Store 3	Supermarket	27338	208	\$34,532
Total		566716	4833	\$715,693

Store City





Current Month Transactions

18,325✓

Goal: 17,339 (+5.69%)

Current Month Profit

\$71,682✓

Goal: 67.87K (+5.61%)

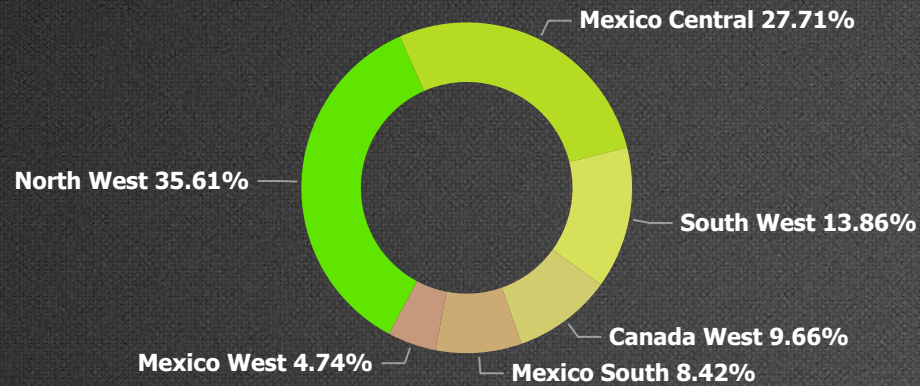
Current Month Returns

496!

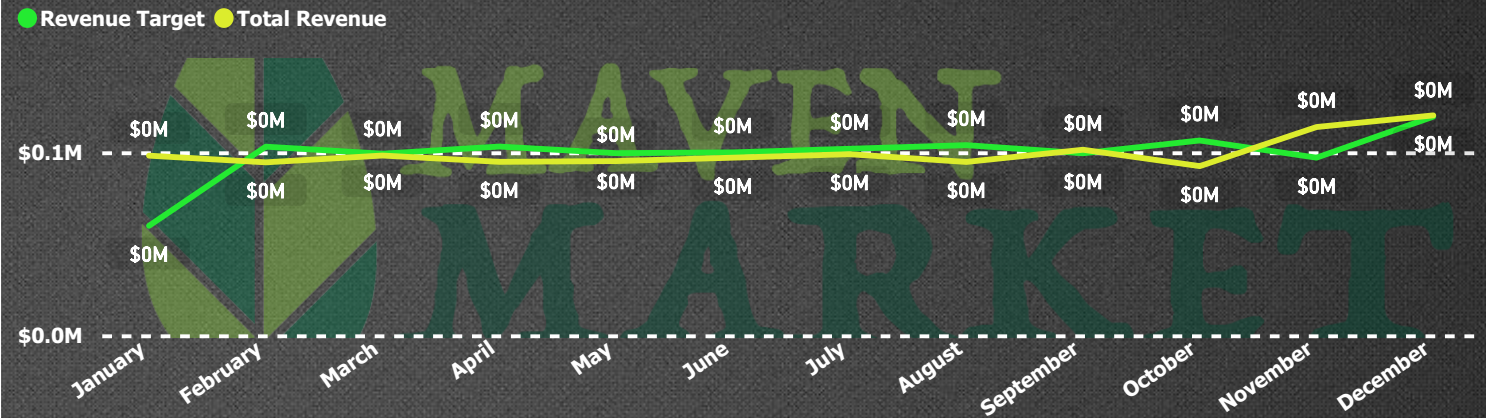
Goal: 482 (-2.9%)



Returns By Region

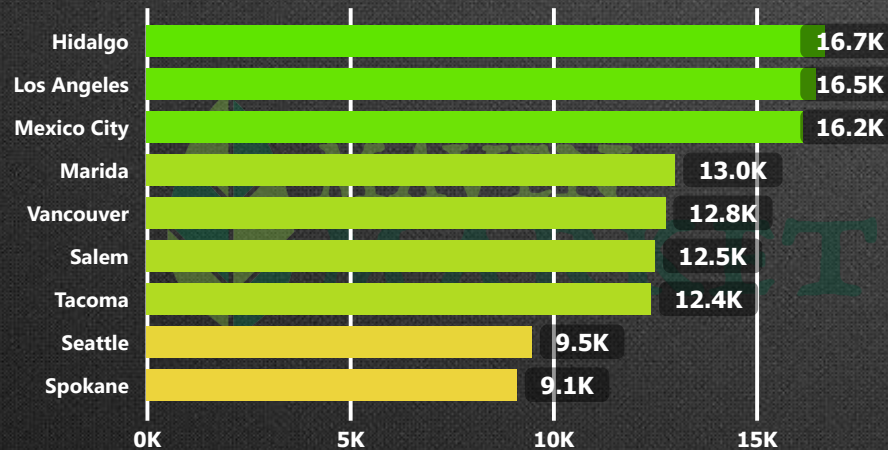


Target And Total Revenue By Month

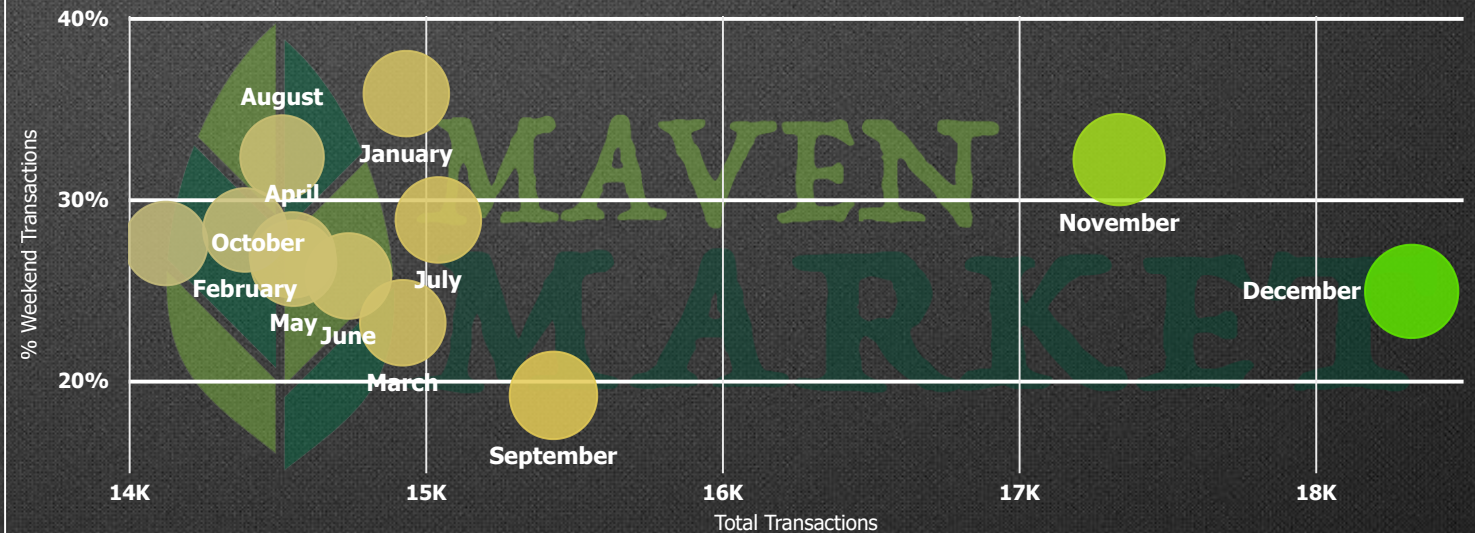


District's Total Transactions

quantity 2.28K 27.58K 52.89K

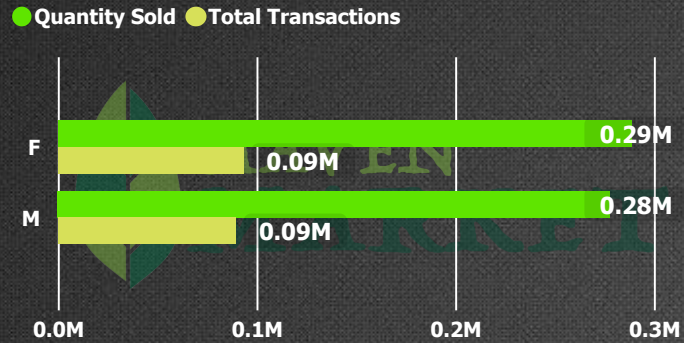


Transactions And % Weekend Transaction By Month

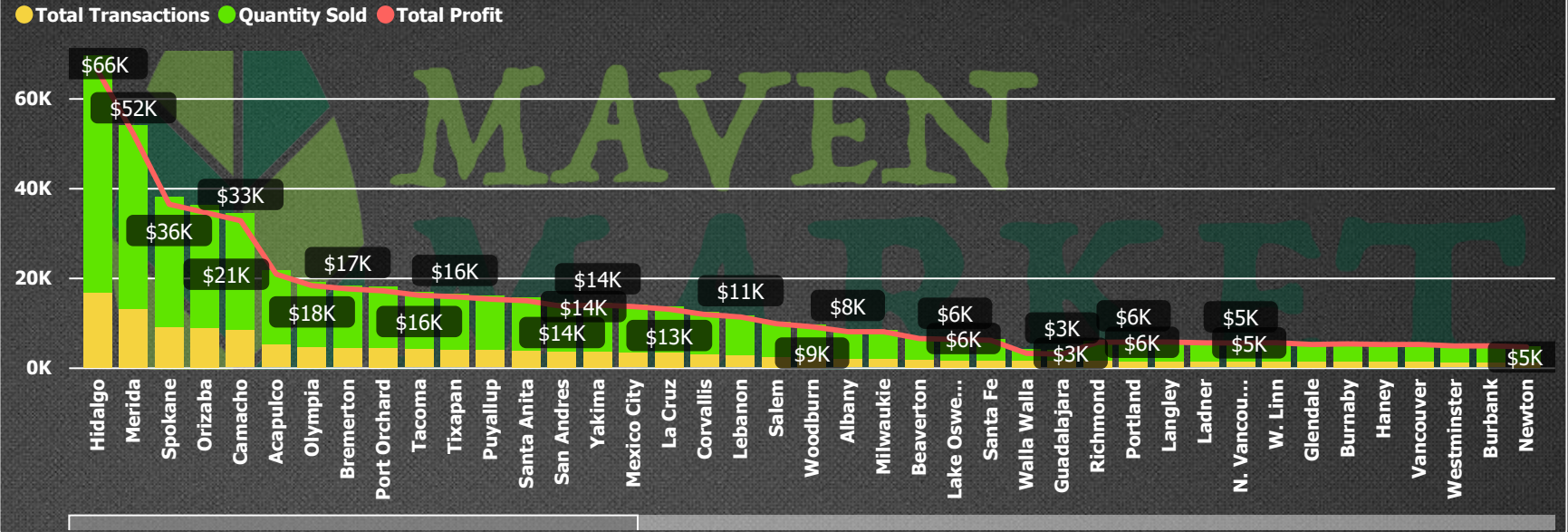




Quantity And Transactions WRT Gender

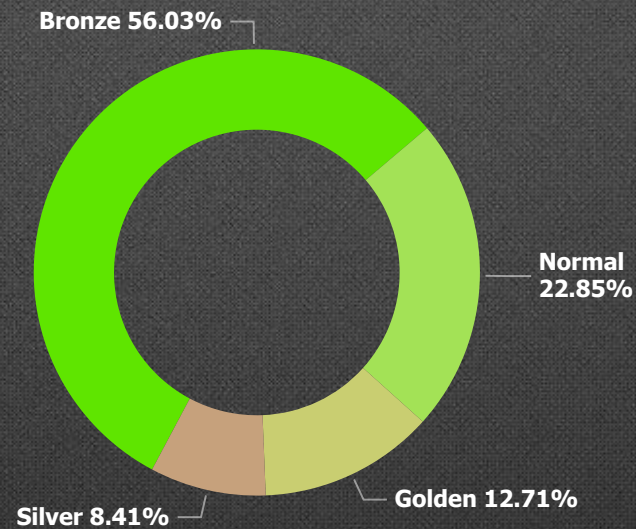


Transactions, Quantity And Total Profit By Customer City



customer_city	Total Customers	Quantity Sold	Total Transactions	Total Profit
Acapulco	507705	16428	5,192	\$20,745
Albany	419599	6172	1,973	\$7,943
Altadena	482481	2389	771	\$2,955
Anacortes	539684	707	428	\$889
Arcadia	465185	2957	934	\$3,764
Ballard	489316	2746	869	\$3,431
Beaverton	533815	5167	1,665	\$6,420
Bellflower	492136	3041	982	\$3,866
Bellingham	544752	900	542	\$1,110
Berkeley	532611	187	119	\$241
Beverly Hills	532852	3436	1,074	\$4,265
Bremerton	431387	13782	4,422	\$17,492
Burbank	492771	3722	1,188	\$4,786
Burien	561926	2717	871	\$3,383
Burlingame	532071	123	71	\$154
Total	52854621	566716	182,883	\$715,693

Quantity Sold By Membership Card



Customer City WRT Transactions

