

Jio Mart Sales Dashboard

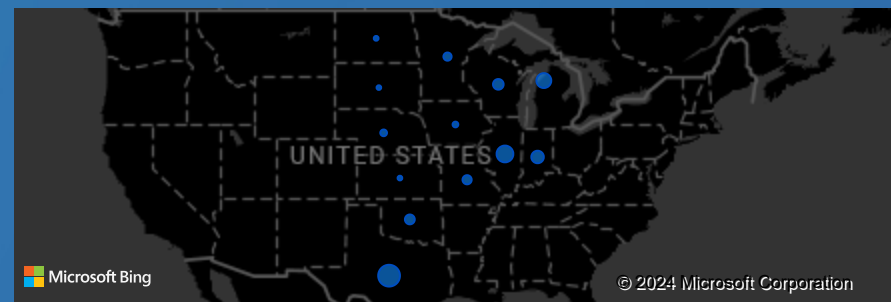
Central

East

South

West

Sum of Sales and Sum of Profit by State



Sales

341K

Quantity

5K

Profit

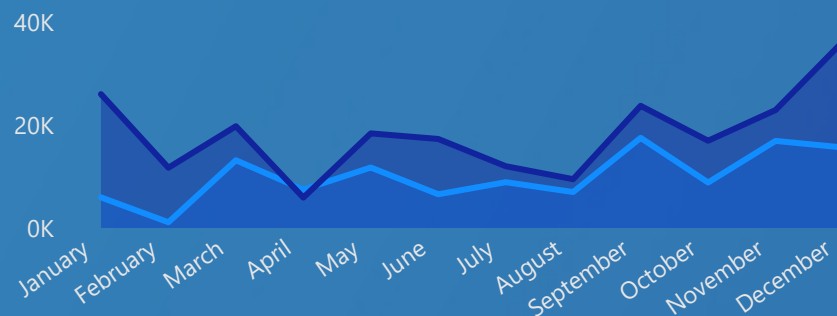
27K

Delivery Days

4

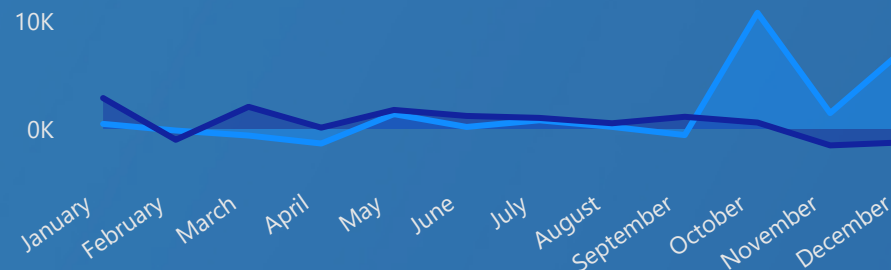
Sum of Sales by Month and Year

Year ● 2019 ● 2020

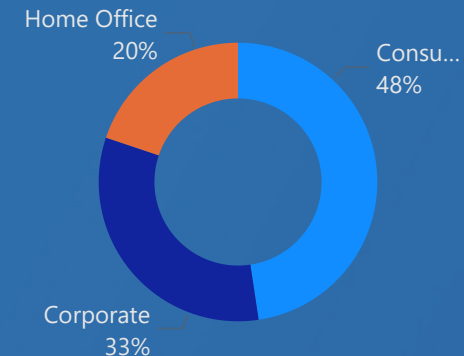


Sum of Profit by Month and Year

Year ● 2019 ● 2020



Sum of Sales by Segment



Sales

Office Supplies

0.15M

Furniture

0.11M

Technology

0.09M

Sales by Ship mode

Standard Class

0.21M

Second Class

0.07M

First Class

0.04M

Same Day

0.02M

Sub Category

Chairs

46K

Binders

43K

Phones

43K

Sum of Sales by Payment Mode

Cards 20%

COD 41%

Online 39%