

Travel Insurance Analysis

Distribution Channel

All

Gender

All

2.58M

Revenue

621.23K

Total Commision Paid

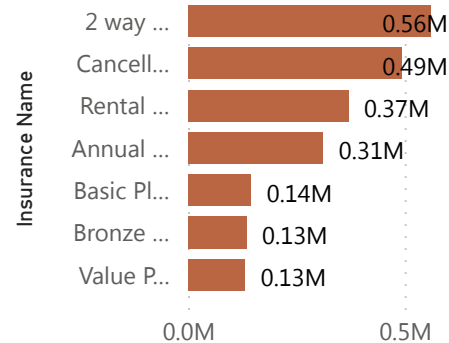
927

Total Claims

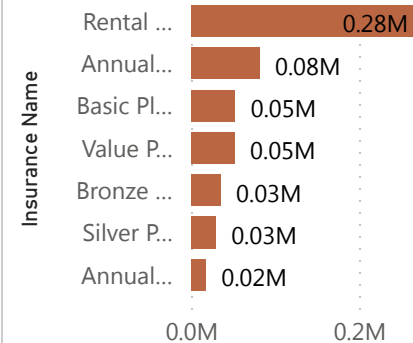
63K

Total Purchased Insurance

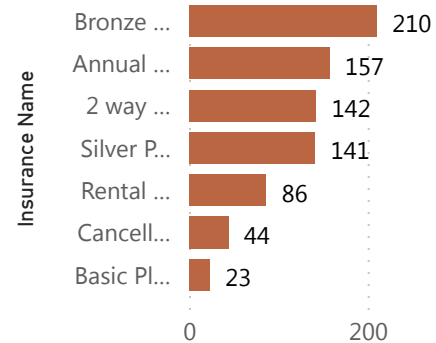
Revenue by Insurance Name



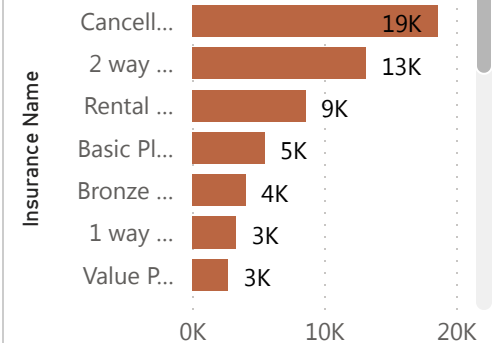
Commision by Insurance Name



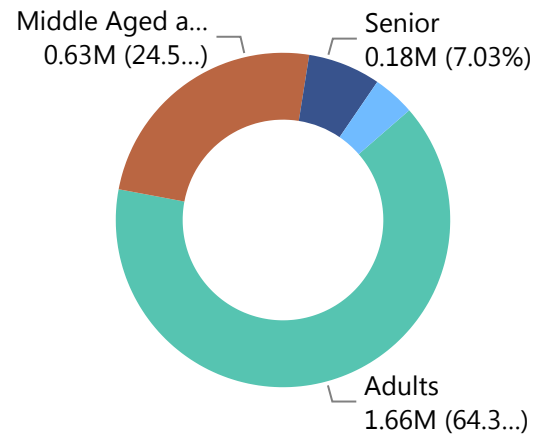
Top Claims by Insurance Name



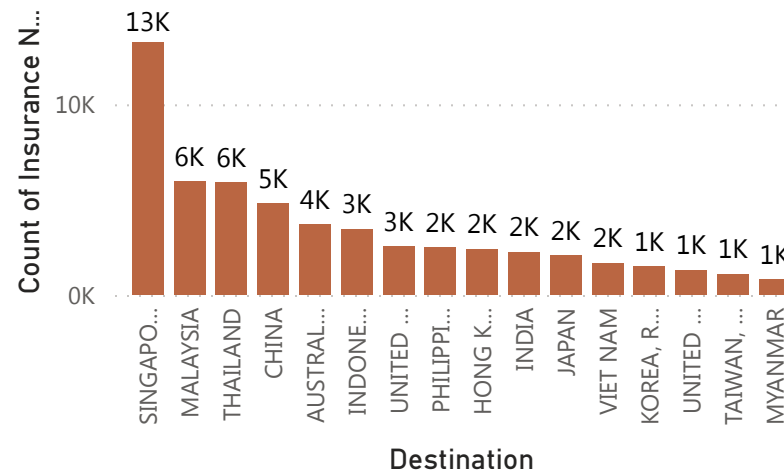
Most Purchased Insurance



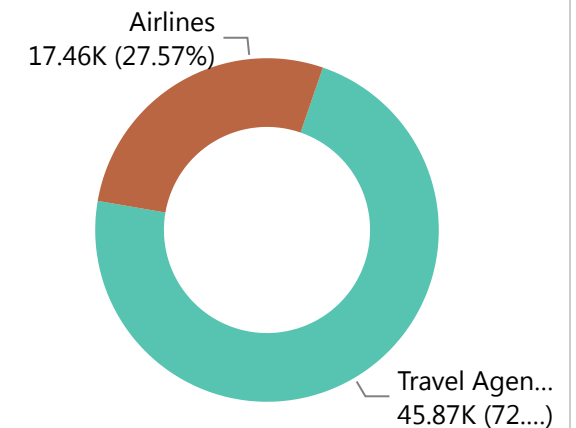
Revenue by Age Groups



Product Count by Destination



Destination Count by Agency Type



Homepage



Product Insights



Sales & commission





Homepage

Product Insights

Sales & commission

Travel Insurance Analysis

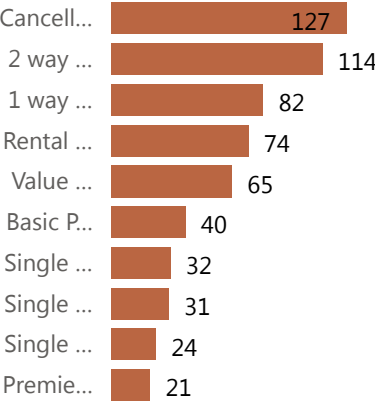
Distribution Channel

All

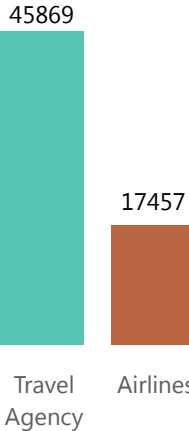
Gender

All

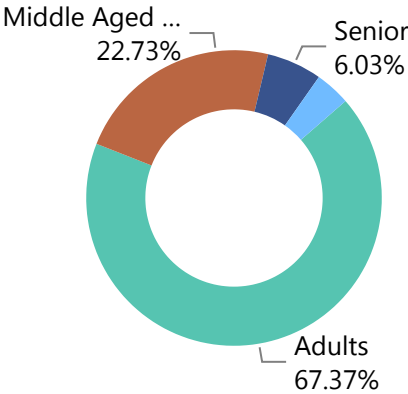
Destination Count by Insurance Name



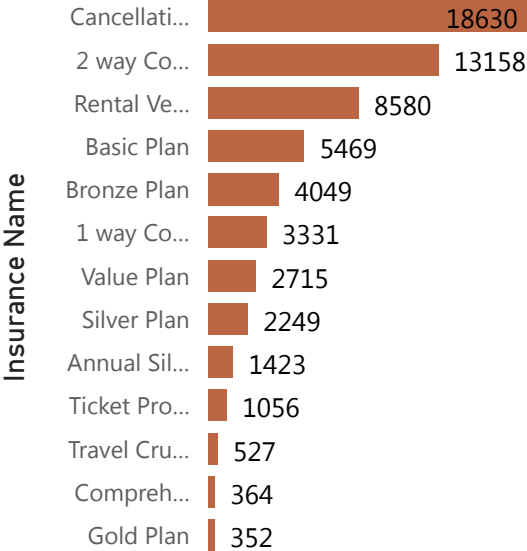
Total Purchased Insurance by Agency Type



Total Purchased Insurance by Age Groups

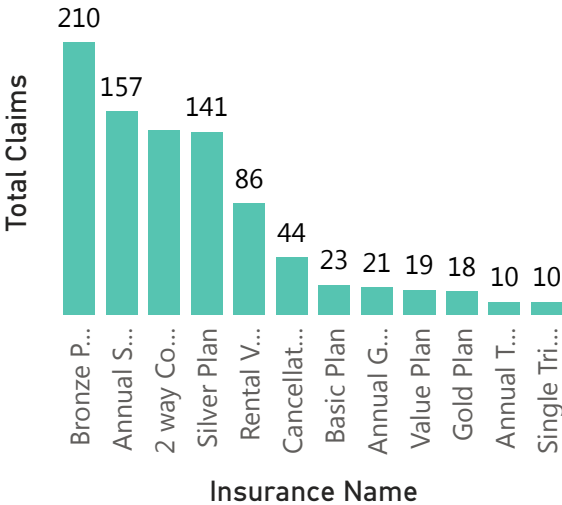


Top Purchased Insurance Name



Insurance Name	Revenue	Total Commision Paid	Paid Commision %
Rental Vehicle Excess Insurance	3,69,289.80	2,77,825.68	44.72%
Annual Silver Plan	3,11,425.41	81,089.94	13.05%
Basic Plan	1,44,903.00	52,161.55	8.40%
Value Plan	1,30,965.00	51,449.28	8.28%
Bronze Plan	1,34,584.35	34,824.27	5.61%
Silver Plan	1,12,798.35	29,036.65	4.67%
Annual Gold Plan	65,300.85	17,250.60	2.78%
Annual Travel Protect Gold	24,694.05	16,153.62	2.60%
Annual Travel Protect Silver	17,251.30	11,710.52	1.89%
Annual Travel Protect Platinum	17,607.10	11,444.60	1.84%
Gold Plan	27,874.70	7,545.88	1.21%
Total	25,77,495.99	6,21,227.54	100.00%

Total Claims by Insurance Name





Homepage

Product Insights

Sales & commission



Travel Insurance Analysis

621.23K

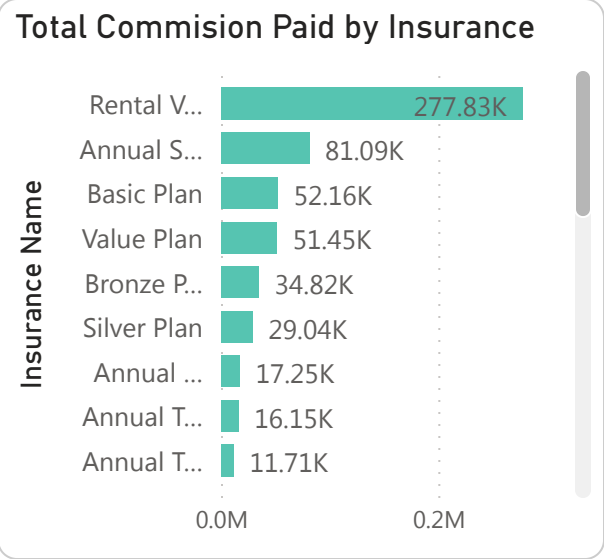
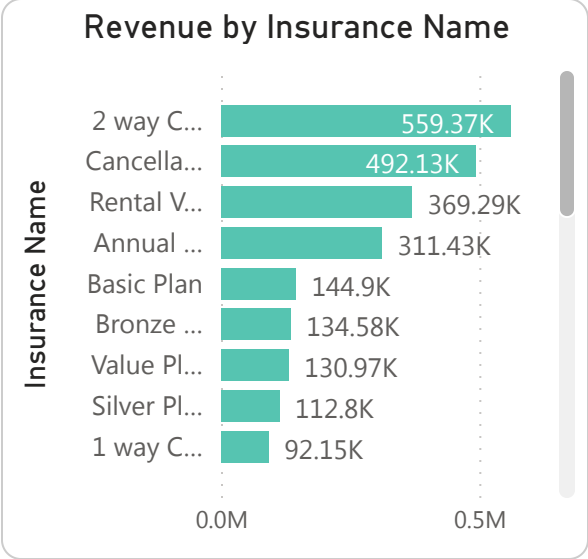
Total Commision Paid

2.58M

Revenue

63K

Total Purchased Insurance



Distribution Channel

Gender

All

All

