


HOME



INSIGHTS



HELP



# ANOMALY DETECTION DASHBOARD





TOTAL AMOUNT

41.42bn

Sum of amount

FRAUD TRANSACTIONS

197

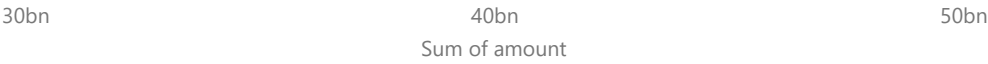
Sum of isFraud

NEW BALANCE

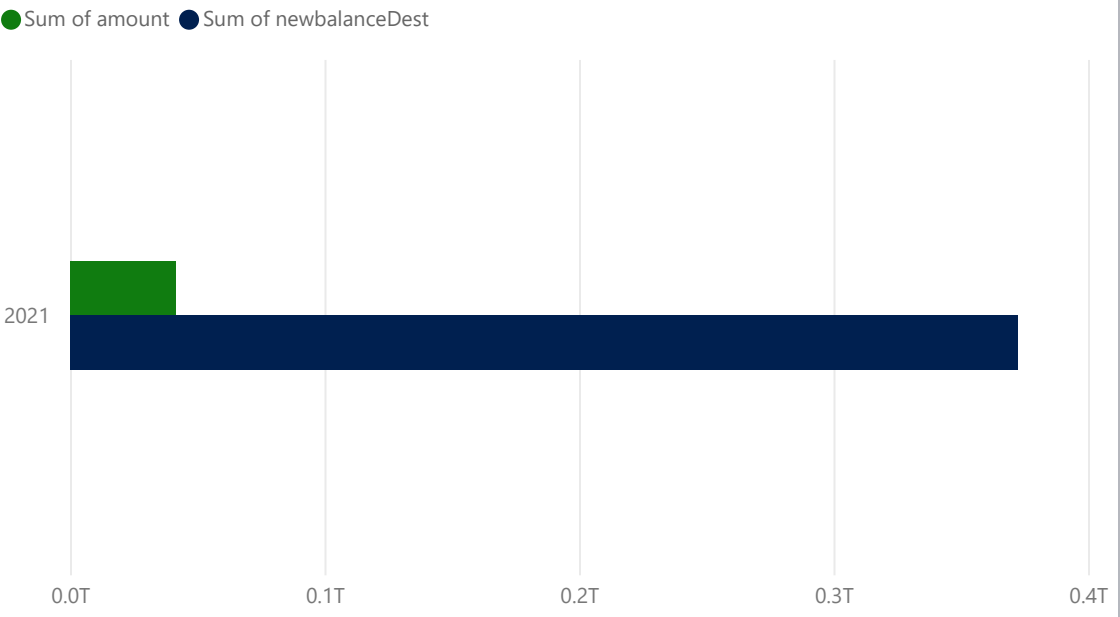
372.26bn

Sum of newbalanceDest

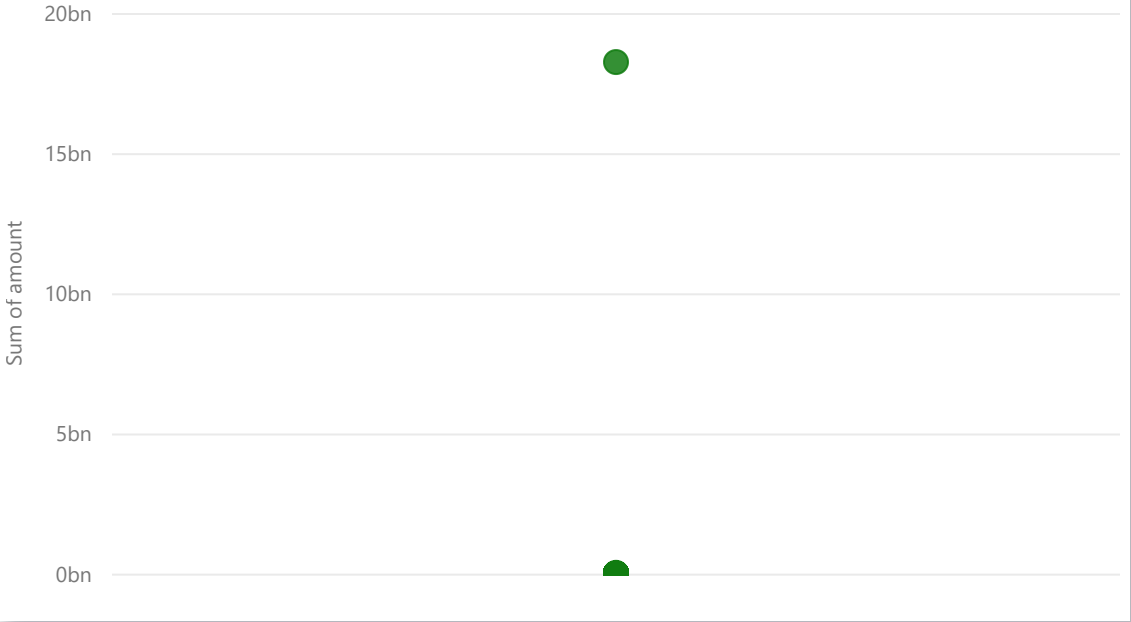
ANOMALIES IN CREDIT\_CARD



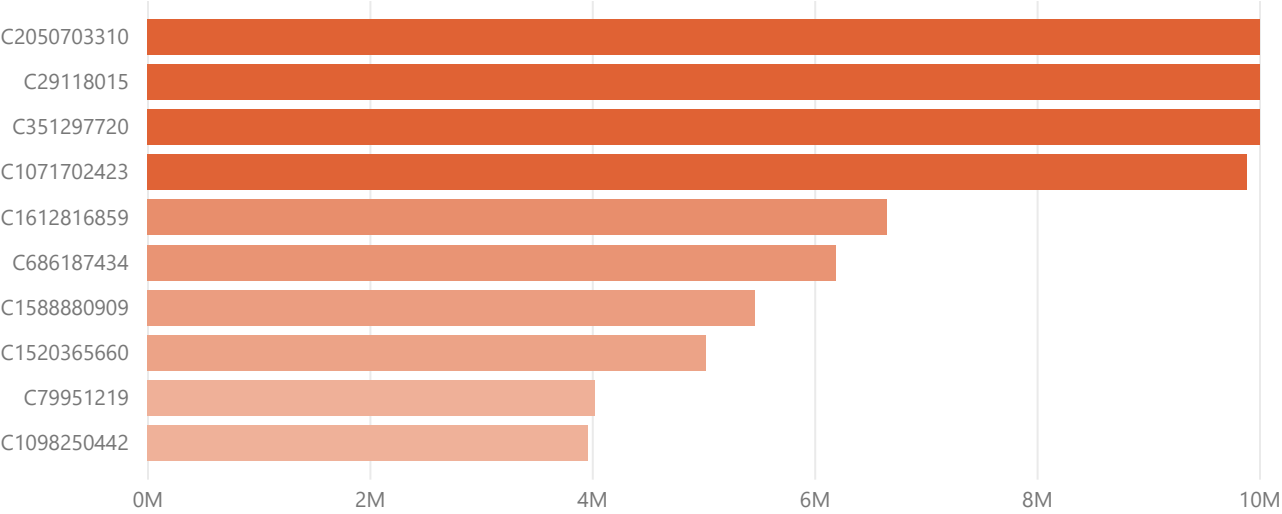
Sum of amount and Sum of newbalanceDest by Y...



REALTIONSHIP BETWEEN OLDORG AND AMOUNT



TOP 10 ORG WITH MOST TRANSACTIONS



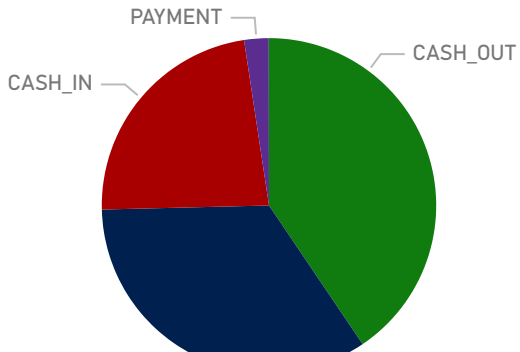
TRANSACTION AMOUNT OVER TIME



SLICER

- type
- CASH\_IN
  - CASH\_OUT
  - DEBIT
  - PAYMENT
  - TRANSFER

Sum of amount by type



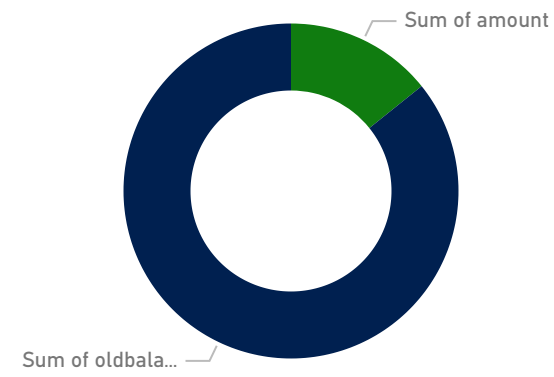


newbalanceDest	oldbalanceDest	amount	isFraud
0.00	0.00	0.10	0
0.00	0.00	0.30	0
0.00	0.00	0.32	0
0.00	0.00	0.37	0
0.00	0.00	0.63	0
0.00	0.00	0.65	0
0.00	0.00	0.68	0
0.00	0.00	0.73	0
0.00	0.00	0.78	0
0.00	0.00	0.82	0
0.00	0.00	0.89	0
0.00	0.00	1.27	0
0.00	0.00	1.33	0
0.00	0.00	1.38	0
0.00	0.00	1.42	0
0.00	0.00	1.45	0
0.00	0.00	1.77	0
0.00	0.00	1.78	0
0.00	0.00	1.83	0
0.00	0.00	1.98	0
0.00	0.00	2.11	0
0.00	0.00	2.17	0
0.00	0.00	2.27	0
0.00	0.00	2.32	0
0.00	0.00	2.35	0
0.00	0.00	2.39	0
0.00	0.00	2.43	0





Sum of amount and Sum of oldbalanceDest



# DROP YOUR QUESTIONS HERE:

 Ask a question about your data



Try one of these to get started

count types

total amount

number of types

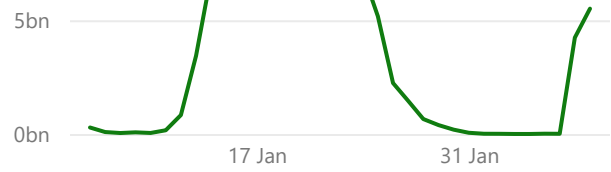
what is the average step

what is the average  
amount

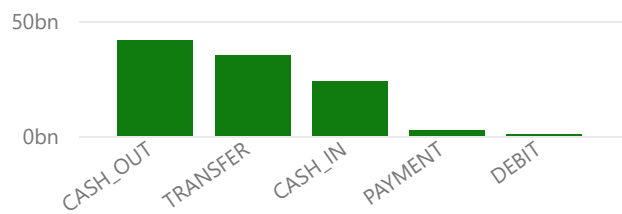
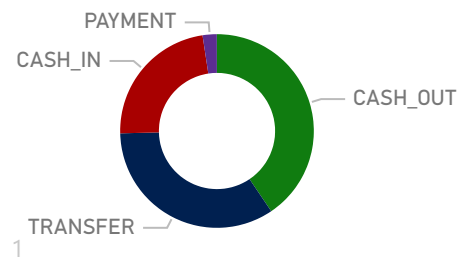
what is the average is  
fraud

[Show all suggestions](#)

Sum of amount by Year, Quarter, Month and Day



2



1

2

3