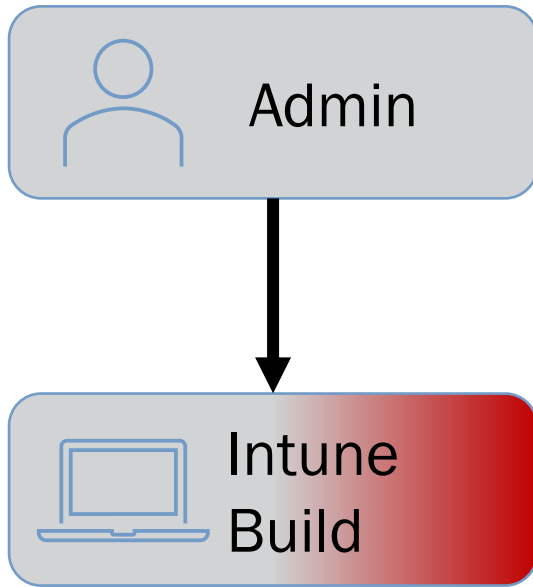


Tips for working with Graph

Tips for working with Graph

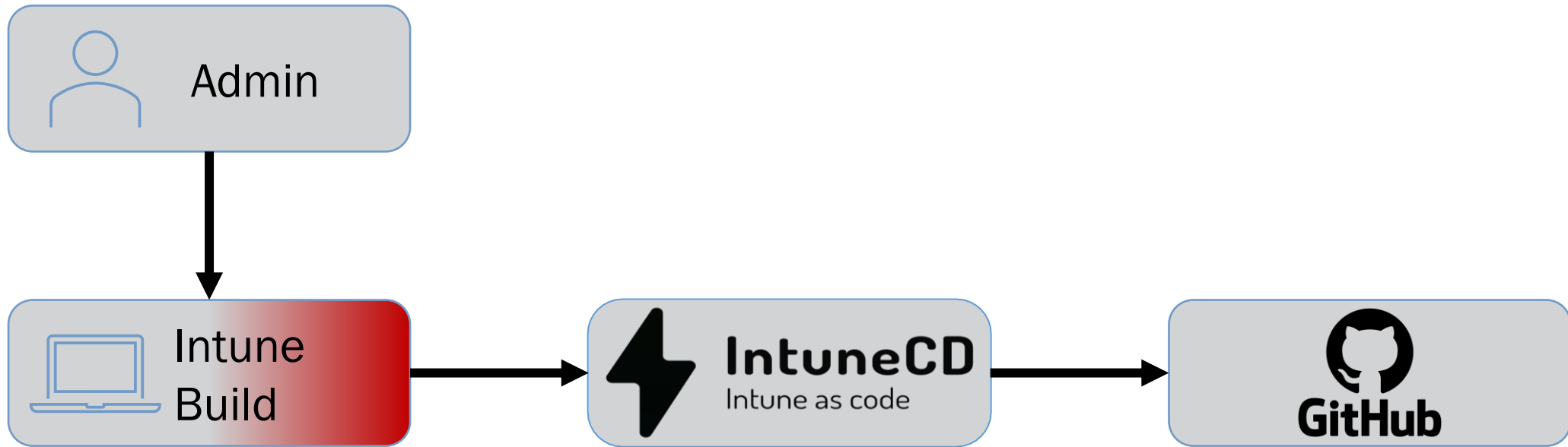
What is happening?

ALWAYS LEADING



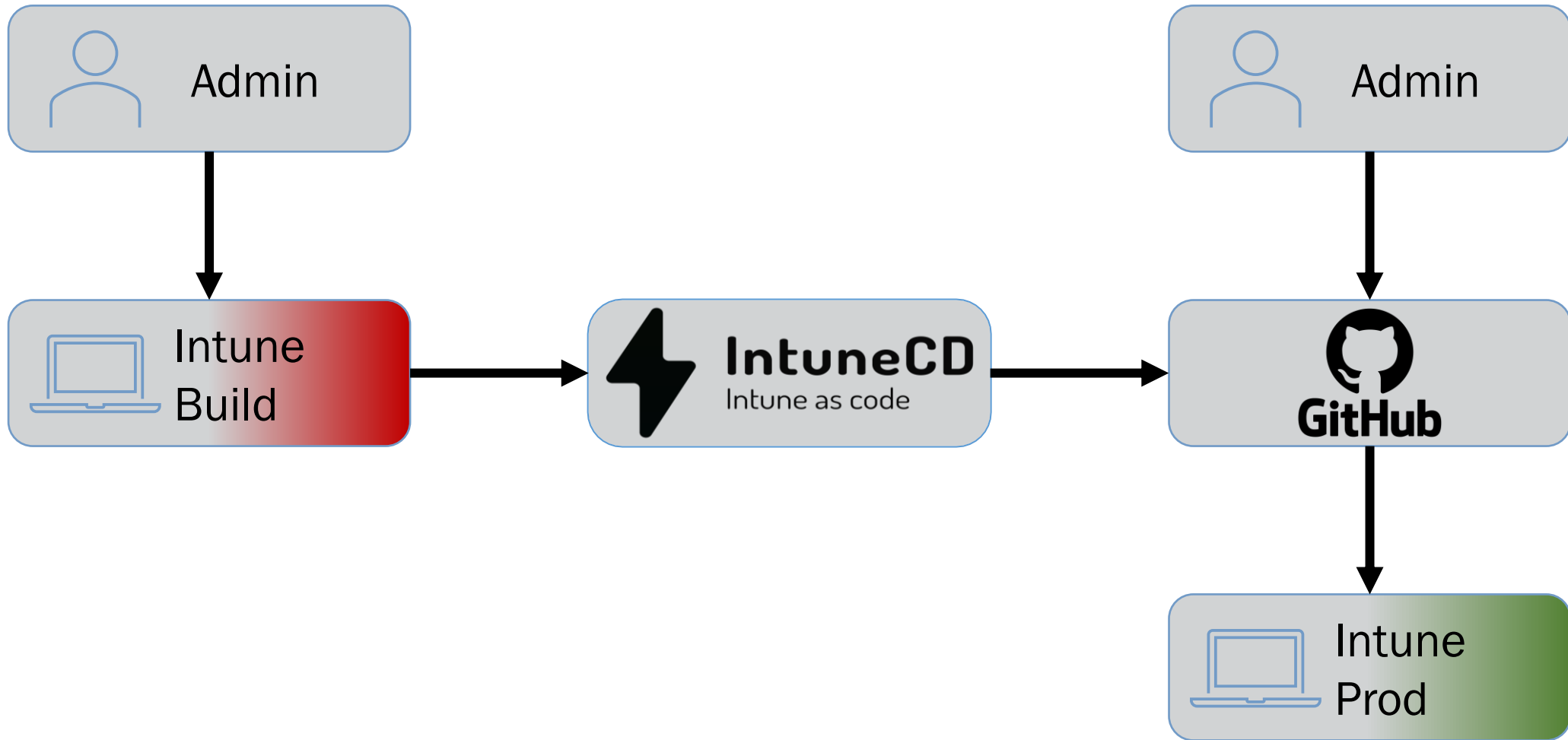
What is happening?

ALWAYS LEADING



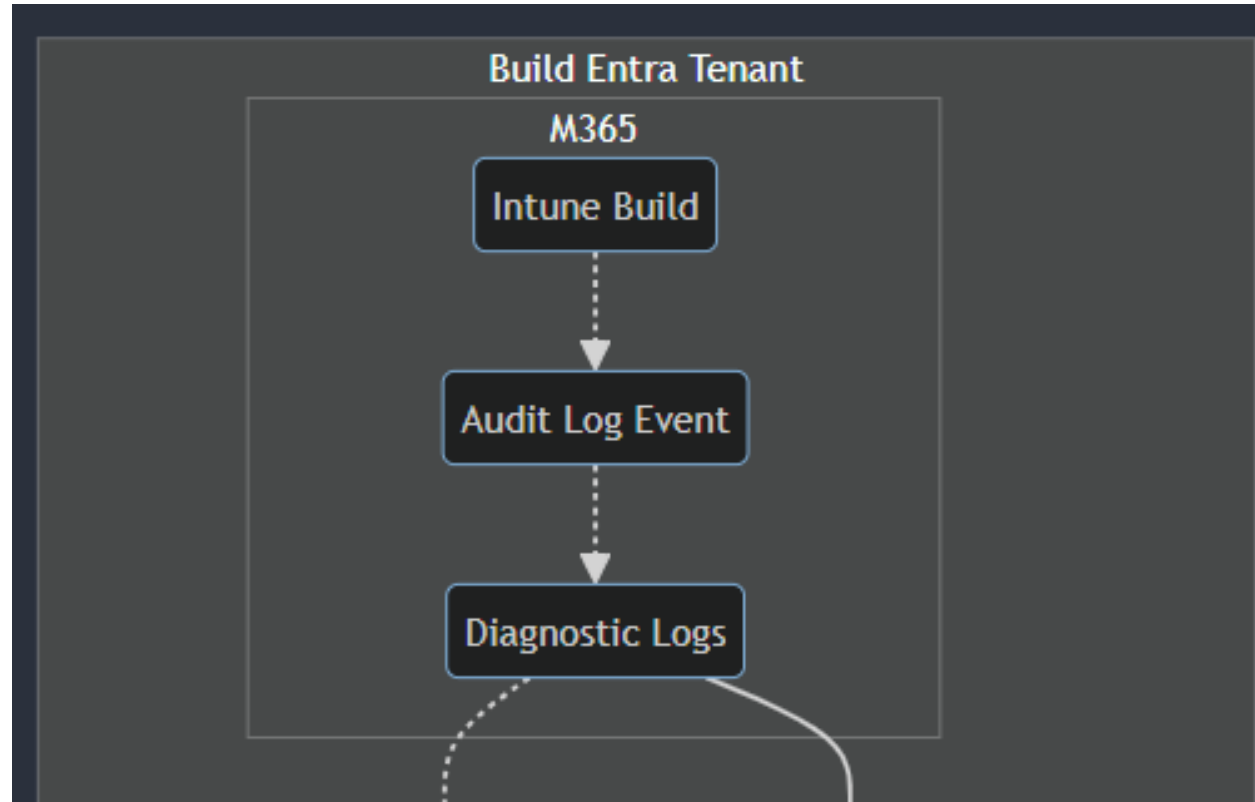
What is happening?

ALWAYS LEADING



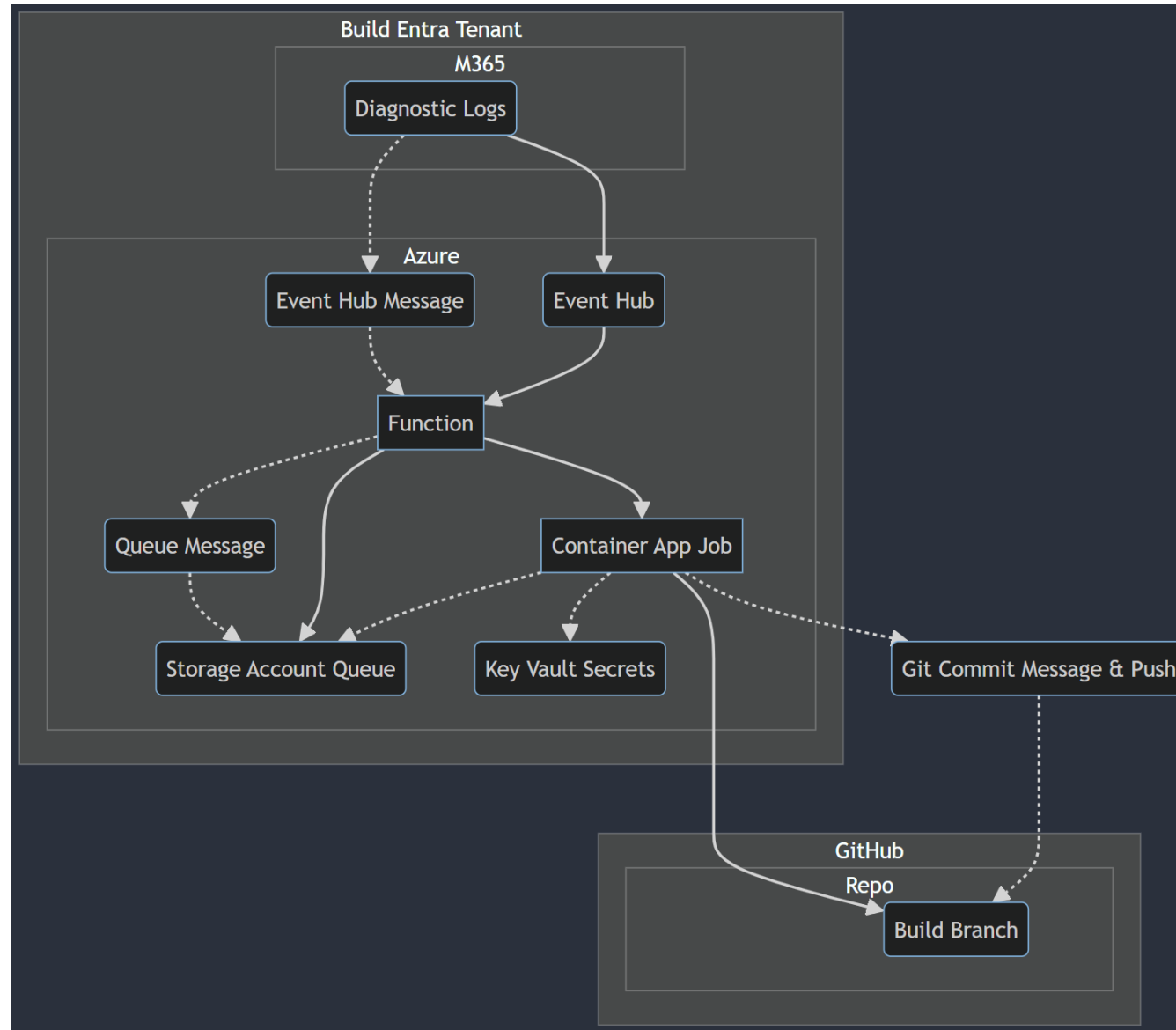
What is happening?

ALWAYS LEADING



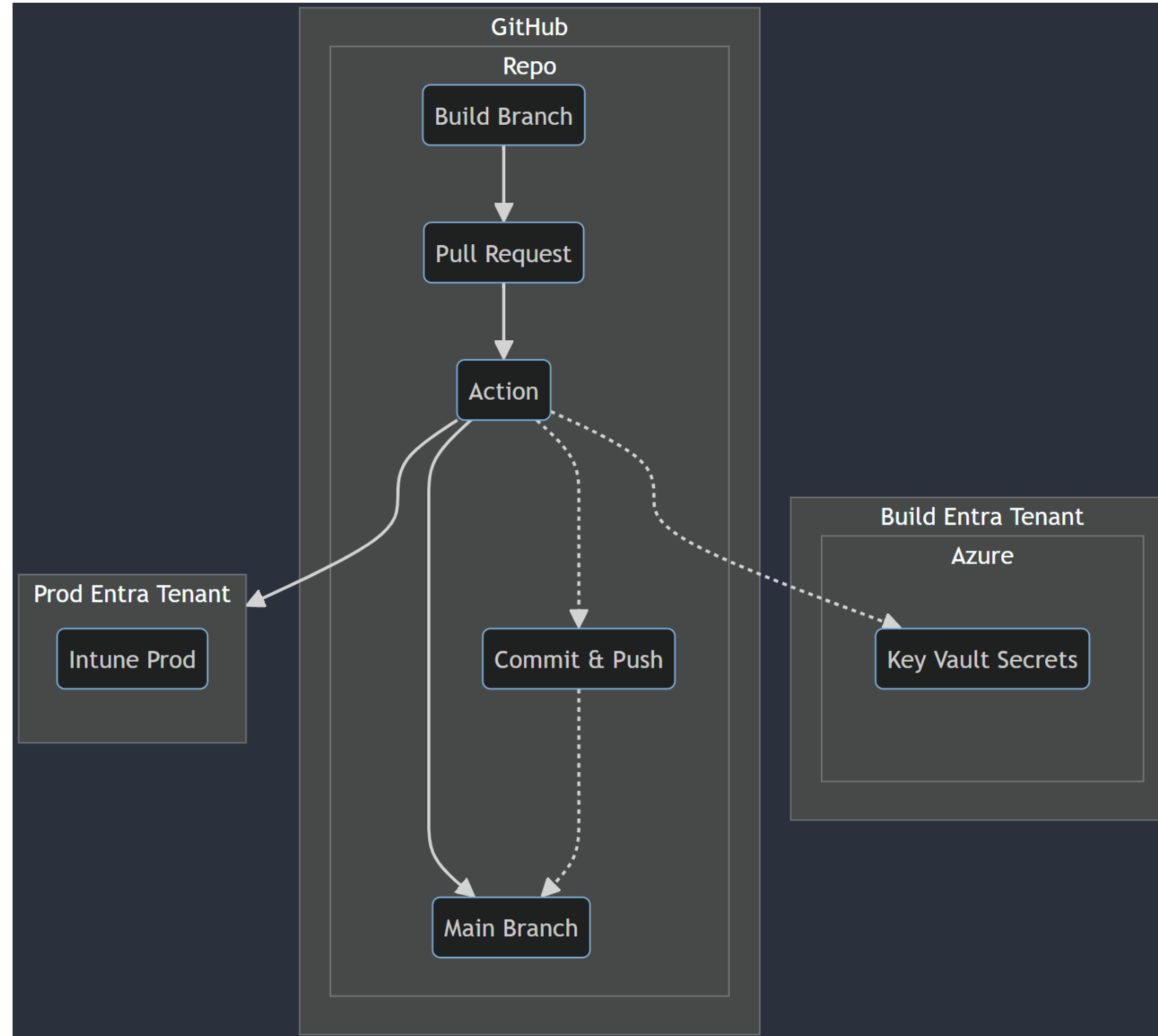
What is happening?

ALWAYS LEADING



What is happening?

ALWAYS LEADING



Azure Function

- **Build** Entra System Assigned Managed Identity
 - Event Hub for reading message
 - Storage Account Queue for pushing commit messages
 - Container App Job for starting the run

GitHub Action IntuneCD

- ***Build** Entra User Assigned Managed Identity
 - Key Vault Secret for Prod App Registration
- **Prod** Entra App Registration
 - Graph API

Azure Virtual Machine

- **Build** Entra System Assigned Managed Identity
 - Creating the Docker image & Testing access

Azure Container App Job

- ***Build** Entra System Assigned Managed Identity
 - Storage Account Queue for processing commit messages
 - Key Vault Secret for GitHub SSH Private Key
 - Key Vault Secret for Build App Registration
- **Build** Entra App Registration
 - Graph API

Use **System Managed Identities**

- Azure VMs or Azure Arc clients for interactive

Rule out permissions quickly

- Directory.AccessAsUser.All

Use tenant boundaries

- Be less restrictive in test/build environments
- Minimize interactive to prod/tier0 environments

Use the **Audit Log** as your friend

- Automatic change summaries
- Trigger automatic backups

<https://merill.net/>

- <https://graphpermissions.merill.net/>

If you are completely lost, use **Browser Dev Tools**

- XHR > Copy as...


The **beta version**

- A lot of Intune features (e.g., Win32 Apps)

- Use M365 DSC for even more functionality <https://github.com/microsoft/Microsoft365DSC>
- IntuneCD was the core library used <https://github.com/almenscorner/IntuneCD>
- Begin importing baselines or sharing your own <https://github.com/SkipToTheEndpoint/OpenIntuneBaseline>
- Review Microsoft's PAW guidance <https://github.com/Azure/securedworkstation>
- Another example of leveraging Graph for Intune <https://github.com/Micke-K/IntuneManagement>
- Automate your app packaging processes <https://github.com/aaronparker/packagefactory>

Michael Soule

National Director
Sentinel Technologies
misoule@sentinel.com



Migration & Modernization



Identity & Security



Hybrid Cloud



Licensing & Cost Optimization

Use **System Managed Identities**

- Azure VMs or Azure Arc clients for interactive

Rule out permissions quickly

- Directory.AccessAsUser.All

Use tenant boundaries

- Be less restrictive in test/build environments
- Minimize interactive to prod/tier0 environments

Use the **Audit Log** as your friend

- Automatic change summaries
- Trigger automatic backups

<https://merill.net/>

- <https://graphpermissions.merill.net/>

If you are completely lost, use **Browser Dev Tools**

- XHR > Copy as...

The **beta version**

- A lot of Intune features (e.g., Win32 Apps)