

Student Performance Summary Dashboard

Motivation_Level

- ☐ High
- ☐ Low
- ☐ Medium

Parental_Involveme...

- ☐ High
- ☐ Low
- ☐ Medium

Gender

- ☐ Female
- ☐ Male

School_Type

- ☐ Private
- ☐ Public

Learning_Disabilities

- ☐ No
- ☐ Yes

67.24

AVERAGE Exam Score

0.11

% Students with Learning Disabiliti...

79.98

AVERAGE Attendance

92.45%

% Students with Internet Access

7.03

AVERAGESleep_Hours

77.10%

% Students Receiving Tutoring

19.98

AVERAGE Hours Studied

67.46

Avg Exam Score (Tutoring)

Factors Impacting Academic Performance

Motivation_Level

- ☐ High
☐ Low
☐ ...

Parental_Involve...

- ☐ High
☐ Low
☐ Medium

Gender

- ☐ Female
☐ Male

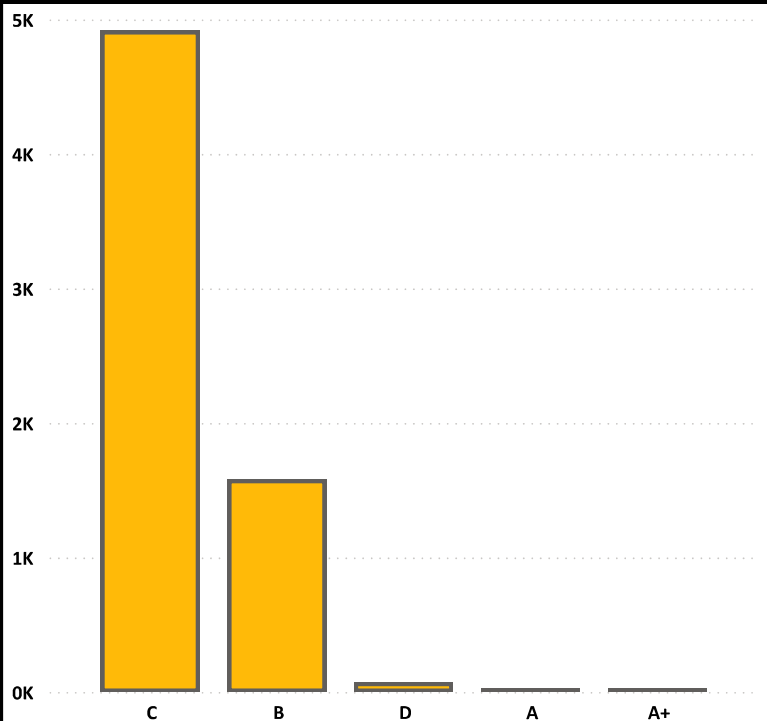
School_Type

- ☐ Private
☐ Public

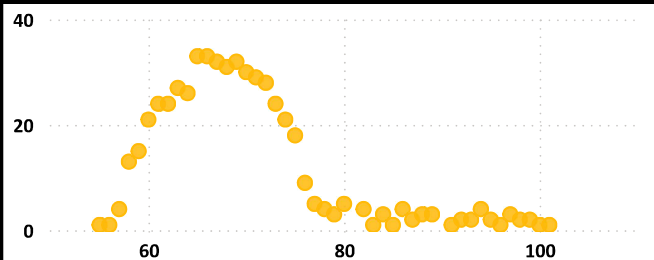
Learning_Disabilities

- ☐ No
☐ Yes

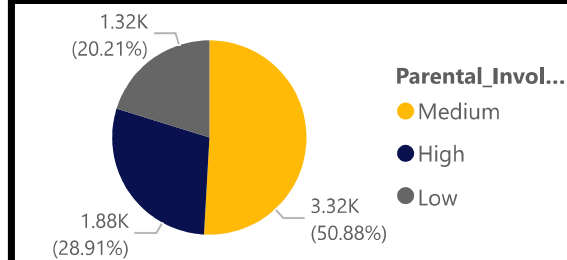
Grades by School Type



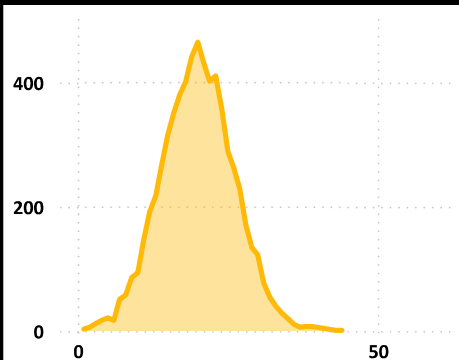
Study Hours vs Exam Score



Parent Education & Engagement



Study Hours vs Grade & Sleep



Impact of Previous Scores on Exam

