

# Decoding Company Attrition: Data Analysis

Total Count of Employees

1470

Sum of Attrition

237

Average Age

37

Attrition Rate

16.1%

Average Income

6.5K

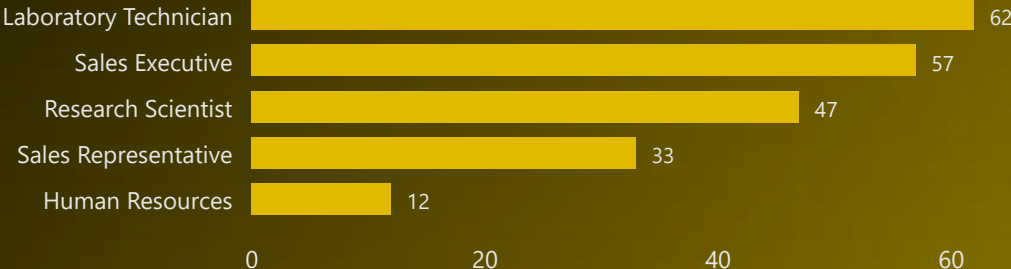
Average Year

7.0

JobRole

	1	2	3	4	Total
Sales Representative	7	10	9	7	33
Sales Executive	16	9	18	14	57
Research Scientist	13	10	15	9	47
Research Director	0	1	1	0	2
Manufacturing Director	2	2	4	2	10
Manager	1	2	1	1	5
Laboratory Technician	20	8	21	13	62
Human Resources	5	2	3	2	12
Healthcare Representative	2	2	1	4	9
Total	66	46	73	52	237

Attrition by Job




All


Attrition by Gender



Attrition by Age Group



Attrition by Salary



Attrition by Years at Company



Attrition by Education

