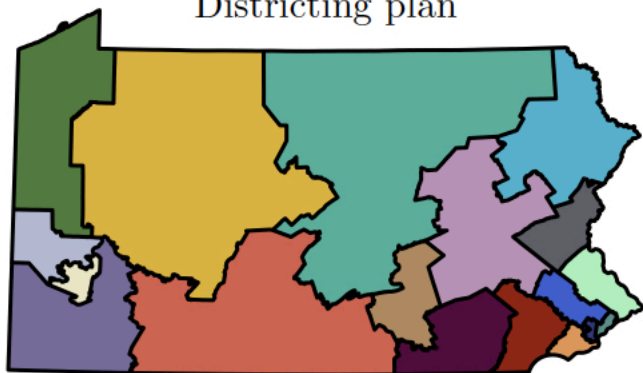
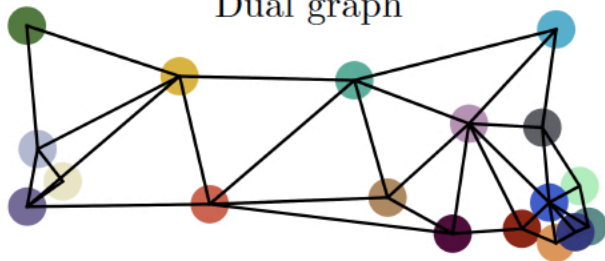


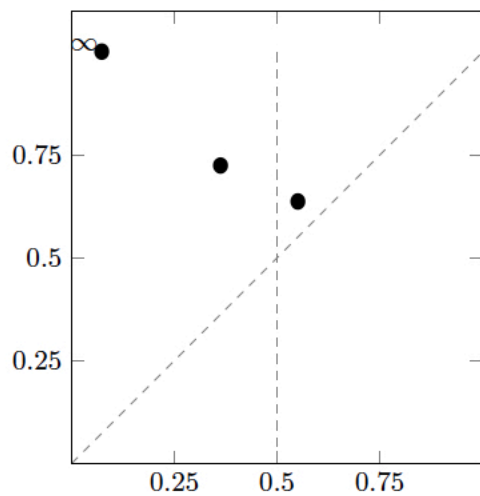
Districting plan



Dual graph



Persistence diagram



$\leq 8\%$  Repub

$\leq 37\%$  Repub

$\leq 55\%$  Repub

$\leq 66\%$  Repub

$\leq 100\%$  Repub

Filtration by Repub share