

Prognosticator

Mohammad Nirul Kabir Sohel

Mohammed Adib Khan

Nabil Ahmed



Data Cleaning & Preprocessing

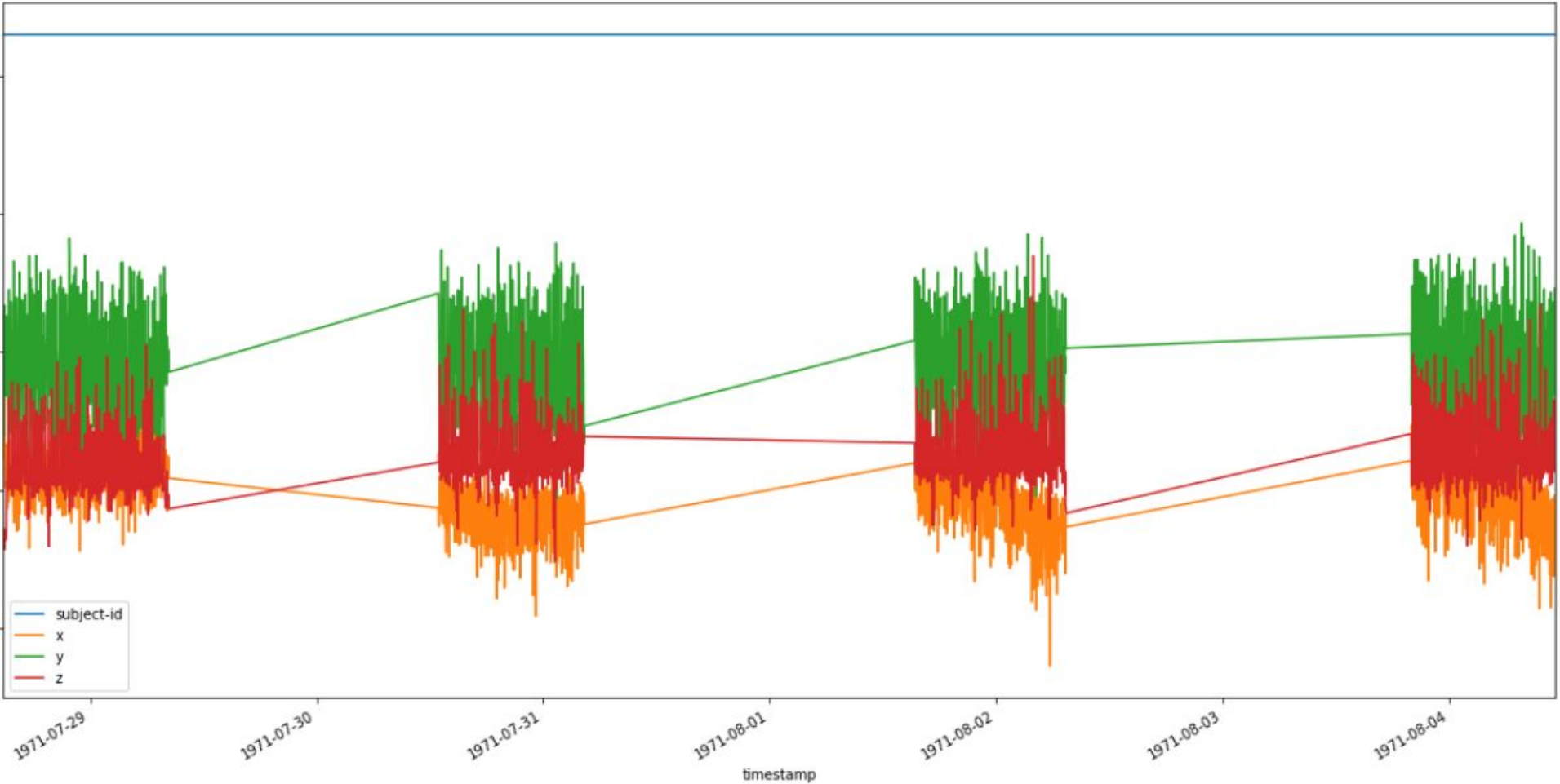
Data Cleaning & Preprocessing

- Removing semicolons at the end of the row.
- Removed spaces.
- Converted Unix epoch timestamp to human readable datetime

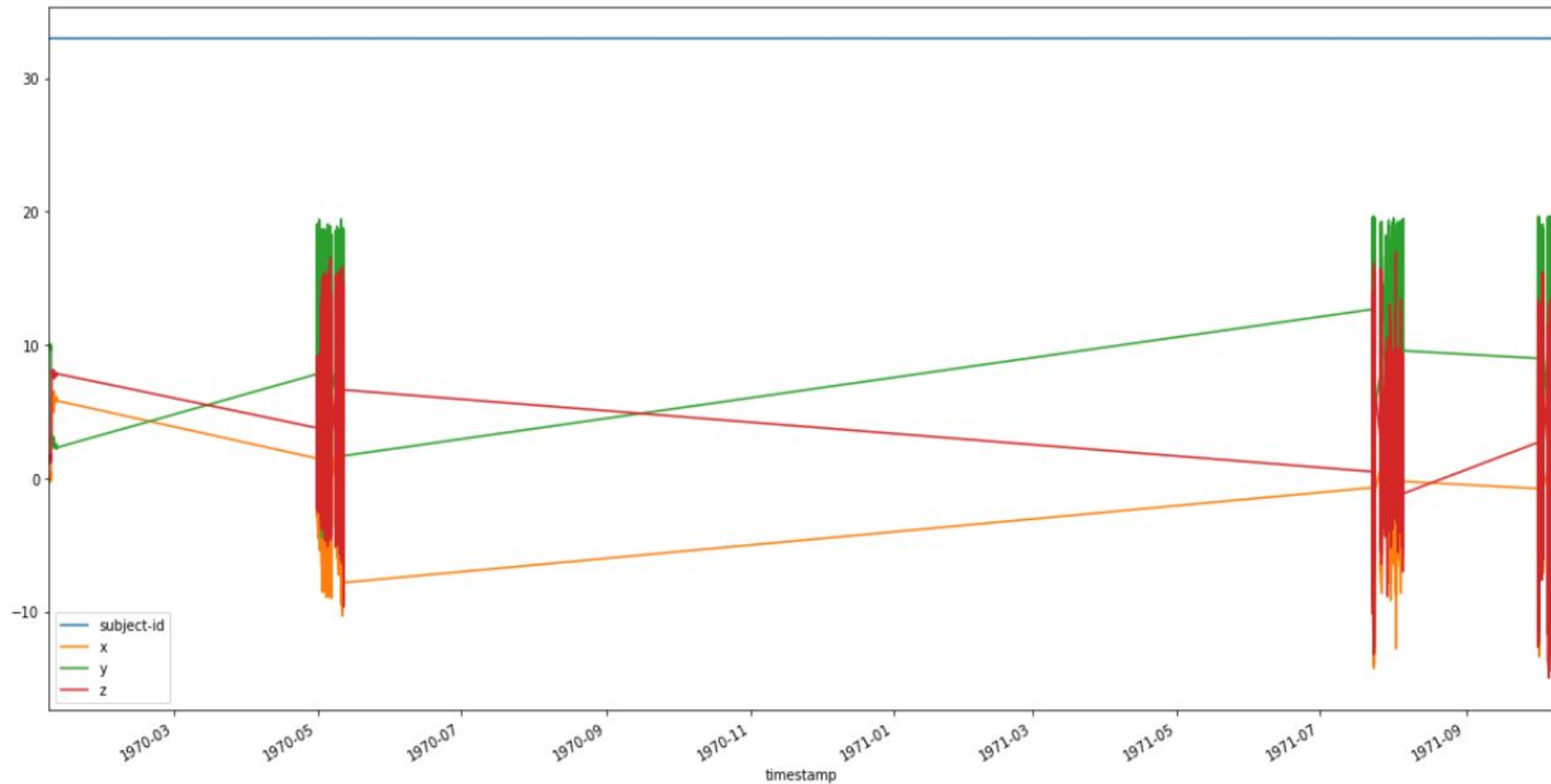
Data Visualization

Data Visualization

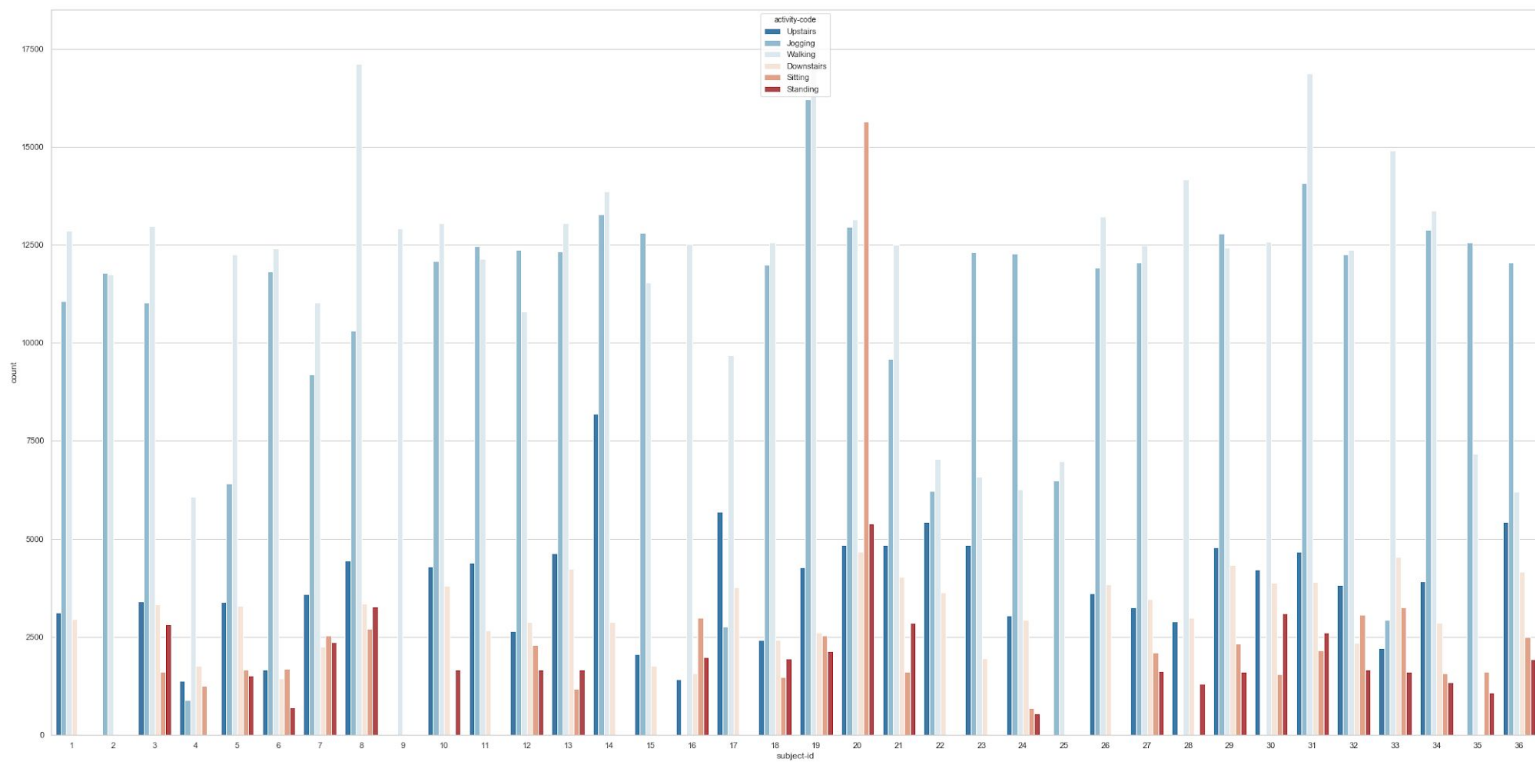
- Value count for each of the subjects
- Value count for each of the activities
- Timestamp vs Activity-Code for individual Subject-id
- Subject-id vs Activity-Code count
- Correlation heatmap of the columns
- Training Examples by Activity Types
- Training Examples by Subjects
- Intensive activity visualization




Timestamp vs Upstair



Timestamp vs Sitting

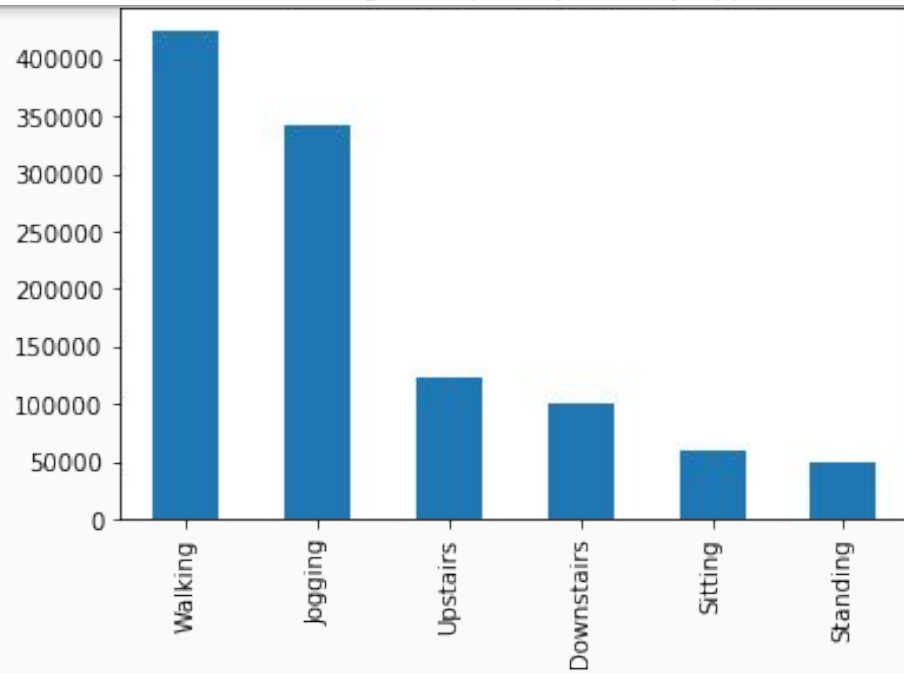


Subject-id vs Activity-Code

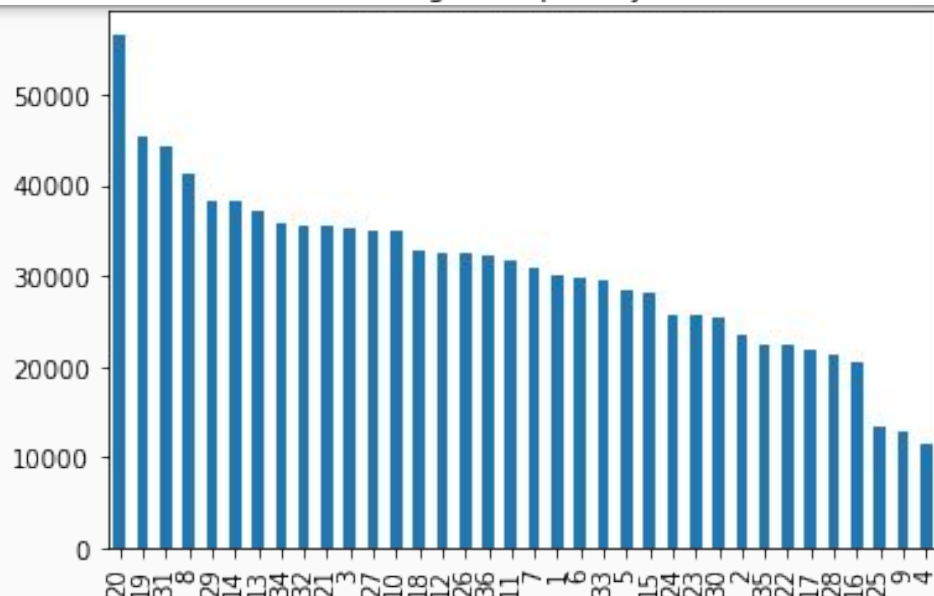


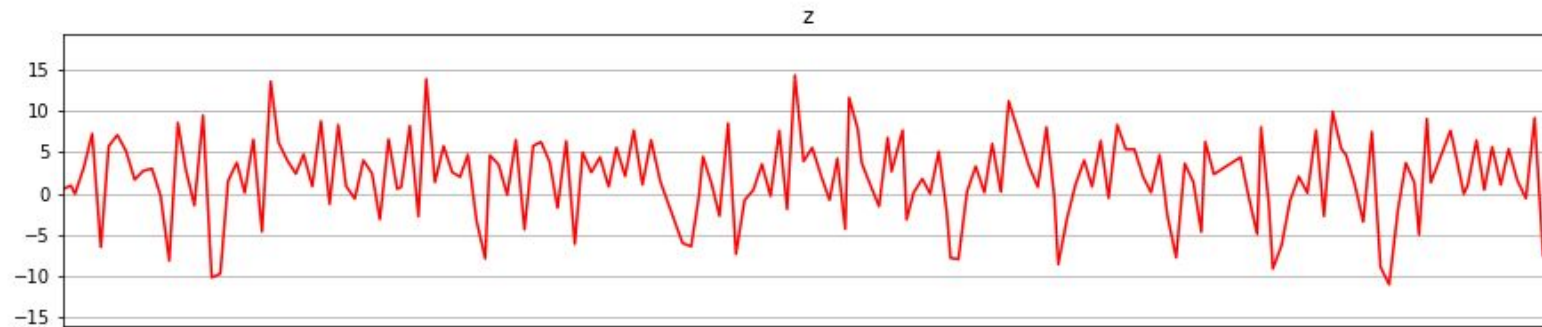
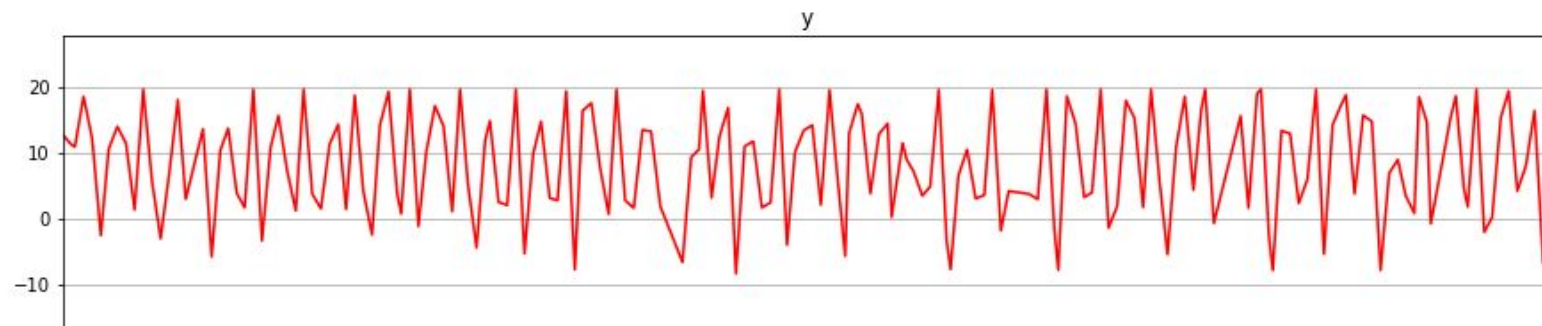
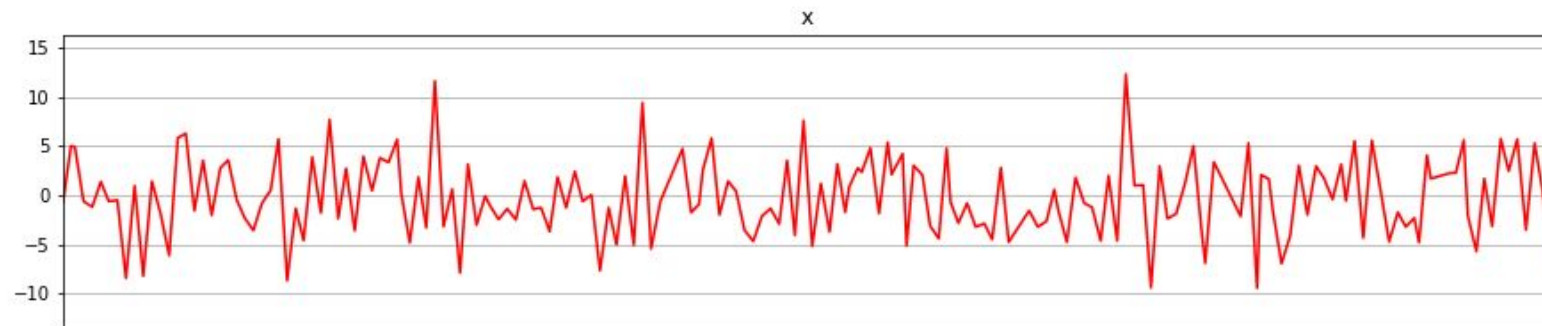
Correlation Heat Map

Training Examples by Activity Type



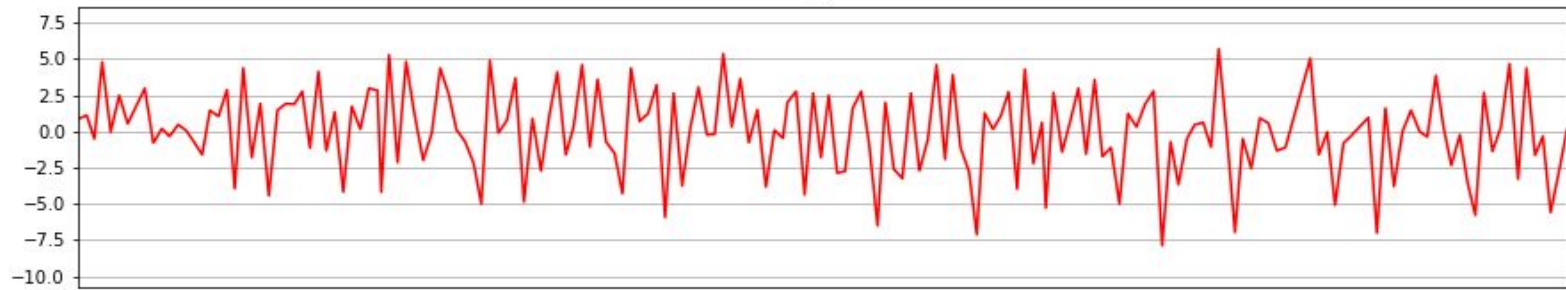
Training Examples by User



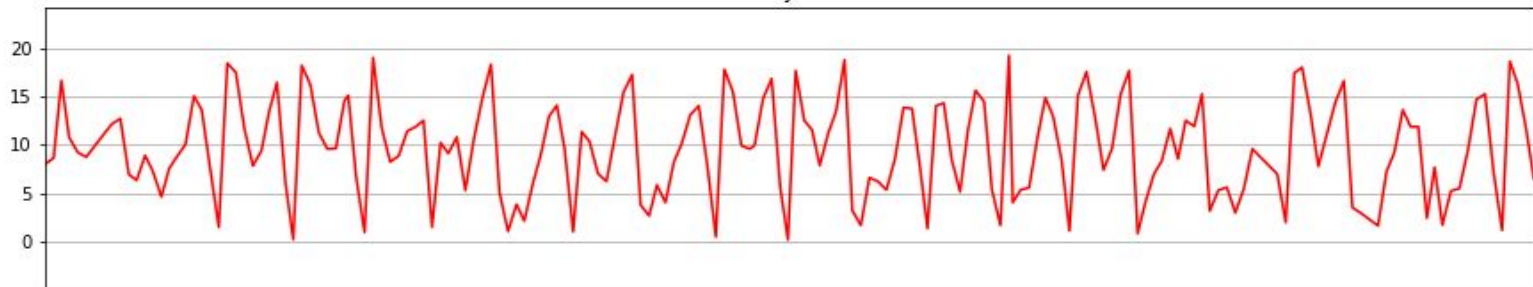


Walking

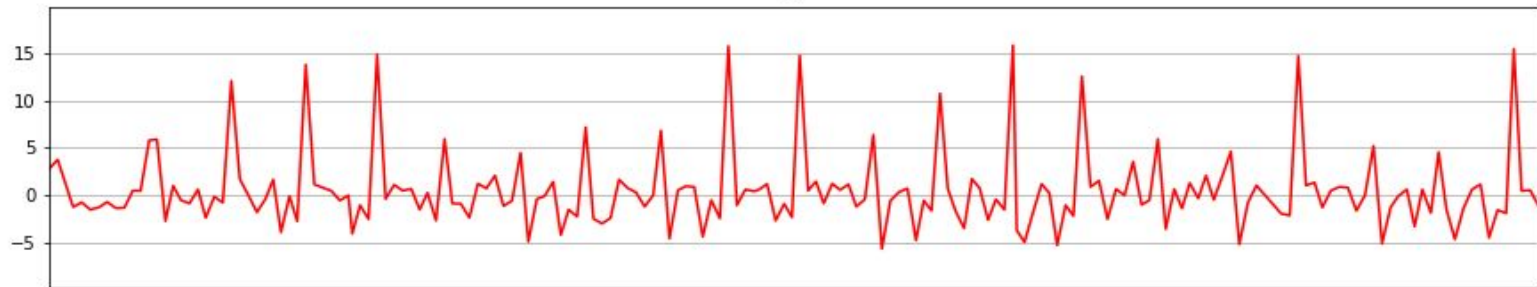
x



y



z



Activity prediction using Decision Tree & Random Forest

Activity Prediction - Decision Tree

	precision	recall	f1-score	support
0	0.96	0.96	0.96	29810
1	0.99	1.00	1.00	102699
2	1.00	1.00	1.00	18147
3	1.00	1.00	1.00	14478
4	0.97	0.96	0.97	36846
5	1.00	1.00	1.00	127444
accuracy			0.99	329424
macro avg	0.99	0.99	0.99	329424
weighted avg	0.99	0.99	0.99	329424

Activity Prediction - Random Forest

	precision	recall	f1-score	support
0	0.96	0.96	0.96	29810
1	0.99	1.00	1.00	102699
2	1.00	1.00	1.00	18147
3	1.00	1.00	1.00	14478
4	0.97	0.96	0.97	36846
5	1.00	1.00	1.00	127444
accuracy			0.99	329424
macro avg	0.99	0.99	0.99	329424
weighted avg	0.99	0.99	0.99	329424

Common Sequence of Activity by Time Space

activity-code	hours	hours0	hours1	hours2	hours3	hours4	hours5	hours6	hours7	hours8	hours9
Downstairs		4290	4049	4056	4234	4339	4457	4234	4134	4043	4146
Jogging		25761	13689	13721	13366	13266	13281	13289	13222	13330	13258
Sitting		2446	2305	2352	2426	2406	2583	2589	2568	2520	2621
Standing		1963	1959	2138	2308	2250	2257	2263	2151	2155	2044
Upstairs		5217	5274	5434	5641	5399	5189	5427	5220	5254	5146
Walking		17491	17237	17454	17464	17347	17496	17548	17398	17505	17756
	hours14	hours15	hours16	hours17	hours18	hours19	hours20	hours21	hours22	hours23	
	4239	4129	4245	4165	4157	4262	4295	4267	4389	4324	
	14103	14059	13864	13898	14129	14239	14214	14357	14179	14103	
	2433	2469	2370	2452	2453	2478	2527	2623	2567	2471	
	2087	2092	1991	1870	1698	1712	1809	1747	1805	1854	
	4920	5093	5160	5290	5168	4841	4905	4937	5001	4882	
	18163	17996	17933	17861	17916	17861	17912	17535	17449	17222	

Second point

Lorem ipsum dolor sit amet,
consectetur adipiscing elit, sed do
eiusmod tempor incididunt ut labore et
dolore magna aliqua

Incididunt ut labore et dolore

Consectetur adipiscing elit, sed do
eiusmod tempor incididunt ut labore et
dolore magna aliqua

XX⁰%

Use this slide to show a major stat. It can help enforce the presentation's main message or argument.

Final point

A one-line description of it



“This is a super-important quote”



- From an expert

This is the most
important takeaway
that everyone has to
remember.

Thanks!

Contact us:

Your Company
123 Your Street
Your City, ST 12345

no_reply@example.com

www.example.com

