



Overall



Vehicle Type



Revenue



Cancellation



Ratings

Date

7/1/2024



7/31/2024



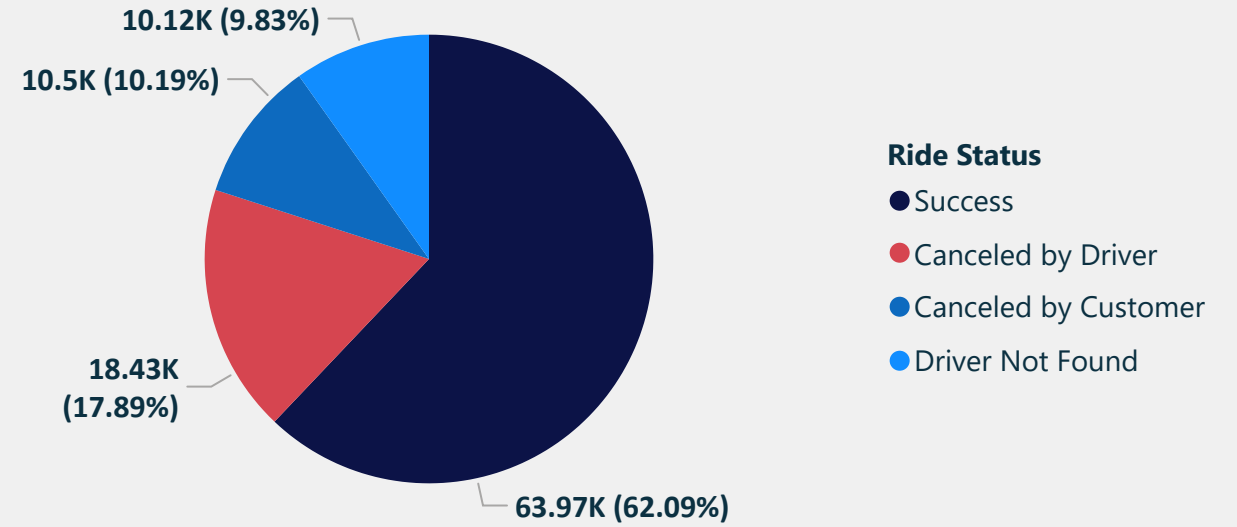
Total Bookings

103024

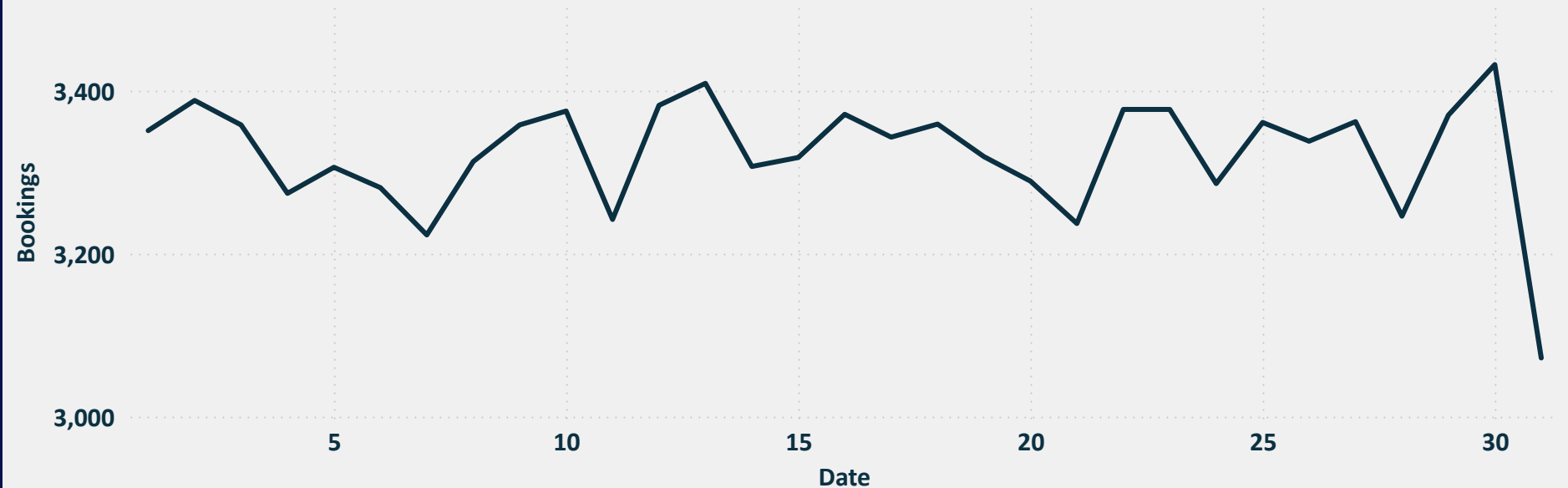
Total Booking Value

35M

Ride Status Distribution



Rides Over Time





Overall



Vehicle Type



Revenue



Cancellation



Ratings

7/1/2024



7/31/2024



Vehicle Type	Total Booking Value	Success Booking Value	Avg. Distance Travelled	Total Distance Travelled
 Prime Sedan	8.30M	5.22M	25.01	235K
 Prime SUV	7.93M	4.88M	24.88	224K
 Prime Plus	8.05M	5.02M	25.03	227K
 Mini	7.99M	4.89M	24.98	226K
 Auto	8.09M	5.05M	10.04	92K
 Bike	7.99M	4.97M	24.93	228K
 E-Bike	8.18M	5.05M	25.15	231K



Overall



Vehicle Type



Revenue

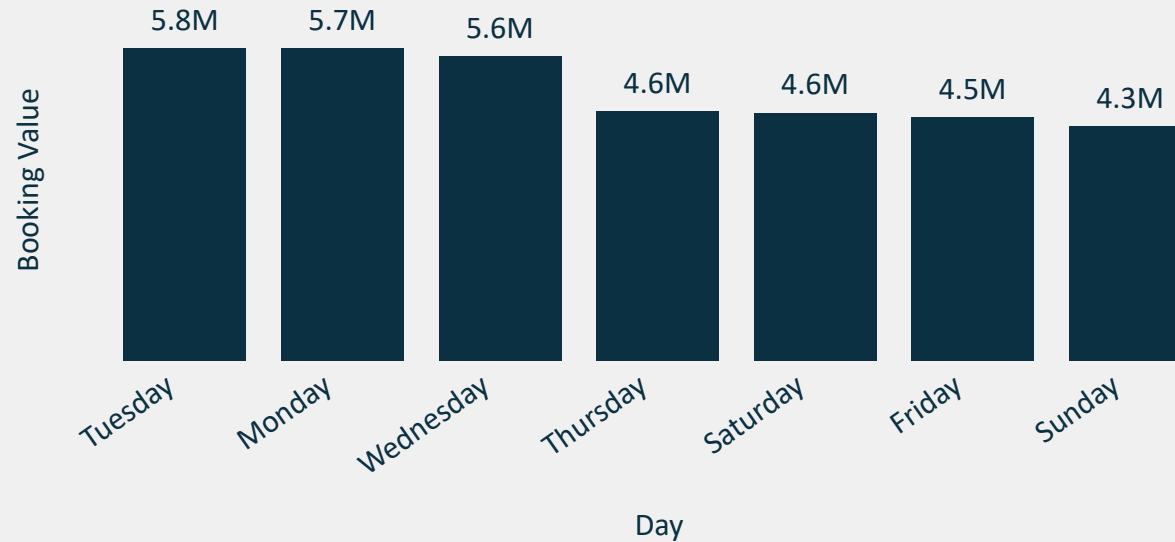


Cancellation



Ratings

Booking Value by Day



Date

7/1/2024



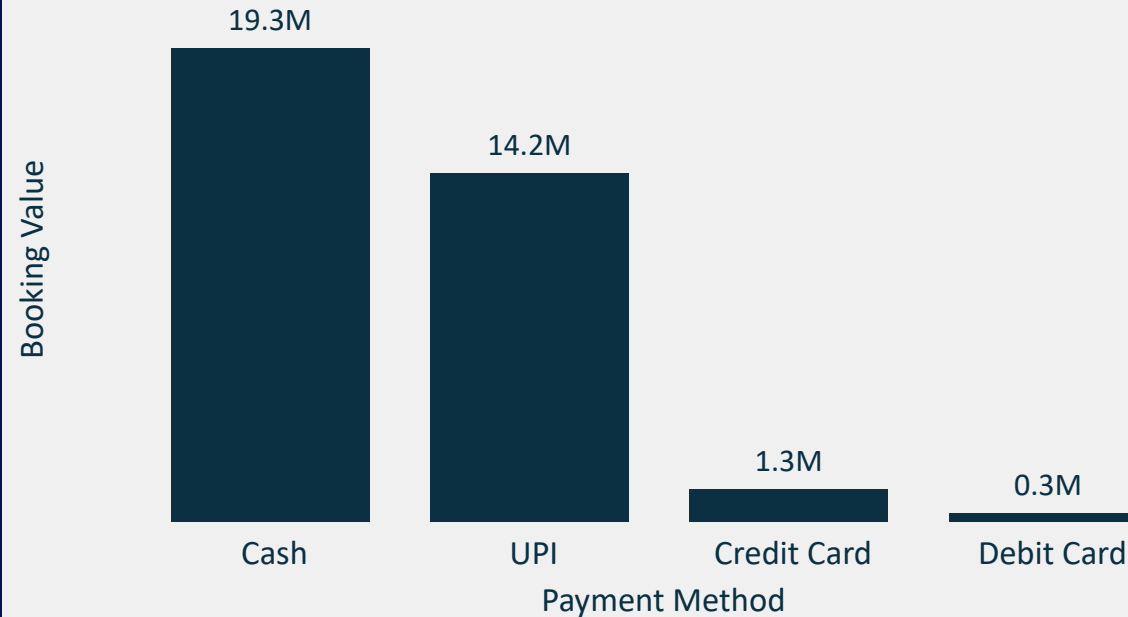
7/31/2024



Top 5 Customers

Customer ID	Booking Value
CID308763	6281
CID353074	6110
CID734557	6177
CID785112	8025
CID836942	6019
Total	32612

Booking Value by Payment Method



Top 10 Pickups by Value

Location	Value
RT Nagar	777106
Nagarbhavi	773073
Banashankari	771628
Yeshwanthpur	748319
Frazer Town	738003
Magadi Road	734480
Ramamurthy Nagar	731591
MG Road	729119
Basavanagudi	728652
BTM Layout	721656
Total	7453627



Overall



Vehicle Type



Revenue



Cancellation



Ratings

Date

7/1/2024



7/31/2024



Total Bookings

103024

Successful Bookings

63967

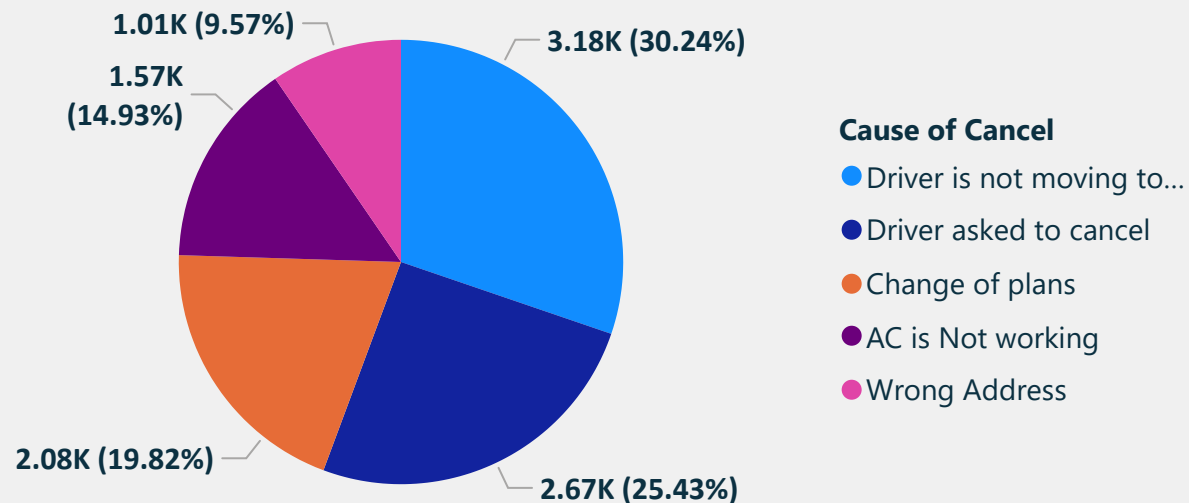
Cancel Bookings

28933

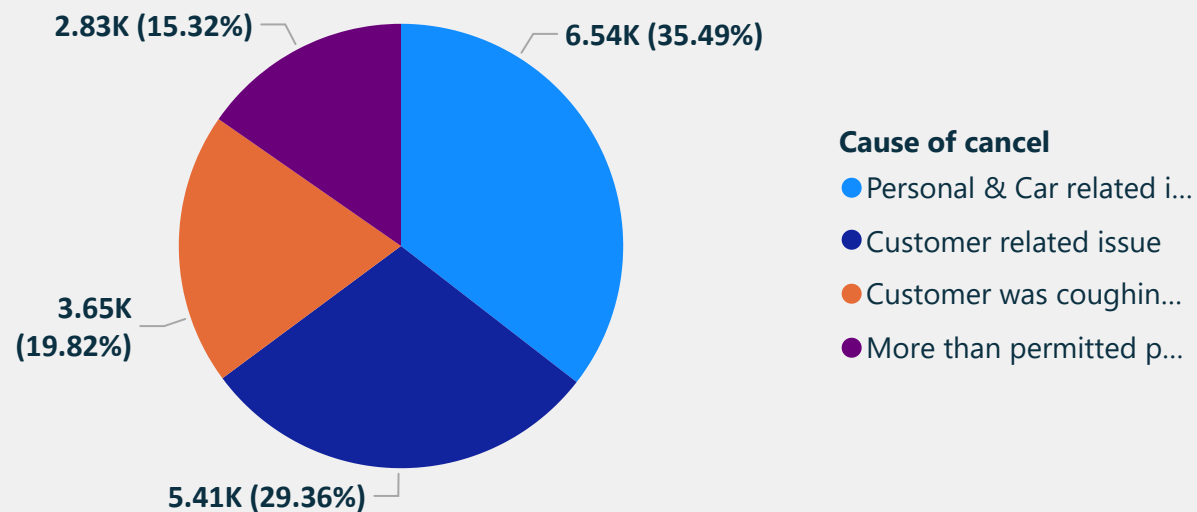
Cancellation Rate

28.08%

Cancel Rides by Customer



Cancel Rides by Driver





Overall



Vehicle Type



Revenue



Cancellation



Ratings

Date



7/1/2024




7/31/2024



Driver Ratings

						
Prime Sedan	Prime SUV	Prime Plus	Mini	Auto	Bike	E-Bike
3.99	4.01	4.00	3.99	4.00	3.98	4.01

Customer Ratings

						
Prime Sedan	Prime SUV	Prime Plus	Mini	Auto	Bike	E-Bike
4.00	4.00	4.01	4.00	4.00	3.99	3.99