



## HR Attendance

### MENU

[Attendance Insights](#)[Leave Insights](#)[Q & A](#) 

### Month

[Apr 22](#)[May 22](#)[Jun 22](#)

Presence %  
91.83%

Work From Home %  
10.00%

Sick Leave %  
1.10%

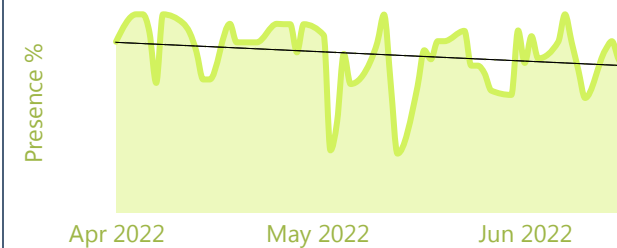
### Employee Attendance Overview

Name	Presence %	WFH %	SL %
Aditya Walls	93.33%	7.14%	0.00%
Adriel Pace	98.21%	5.45%	0.00%
Adyson Moyer	98.21%	10.91%	0.00%
Alexander Davenport	100.00%	100.00%	0.00%
Alyson Huber	100.00%	0.00%	0.00%
Ana Little	76.36%	0.00%	1.82%
Andrew Cummings	95.24%	40.00%	0.00%
April Ayers	96.43%	0.00%	1.79%
Athena Rios	90.00%	7.41%	0.00%
Ayanna Atkins	58.93%	9.09%	10.71%

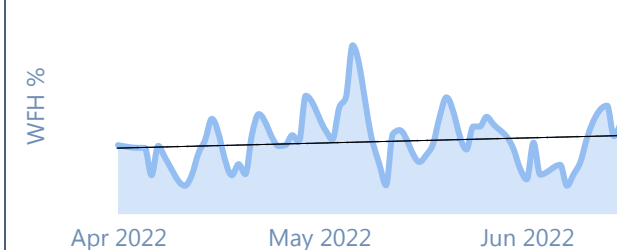
### Daily Attendance Logs

Name	1 April, 2022	4 April, 2022	5 April
Aditya Walls			
Adriel Pace	P	P	P
Adyson Moyer	P	P	P
Alexander D...			

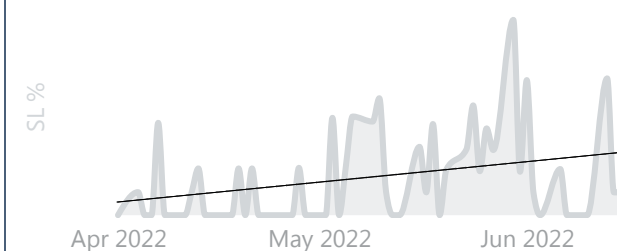
### Presence% Over Time



### WFH% Over Time



### SL% Over Time



### Day of Week Presence %

Fri	90.19%
Mon	93.21%
Thu	90.72%
Tue	93.03%
Total	91.83%

### Day of Week WFH %

Fri	13.01%
Mon	8.77%
Thu	11.51%
Tue	8.11%
Total	10.00%

### Day of Week SL %

Fri	0.70%
Mon	1.62%
Thu	1.05%
Tue	1.22%
Total	1.10%



## HR Attendance

### MENU

[Attendance Insights](#)[Leave Insights](#)[Q & A](#) 

### Month

[Apr 22](#)[May 22](#)[Jun 22](#)

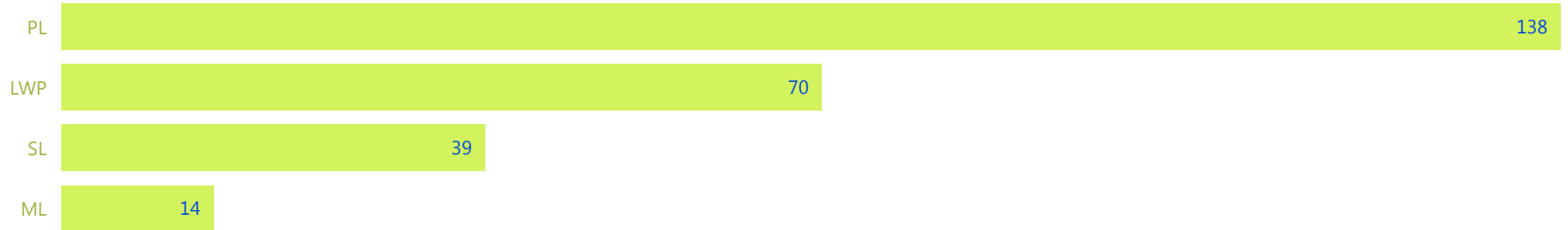
Total Sick Leave  
**39**

Total Paid Leave  
**138**

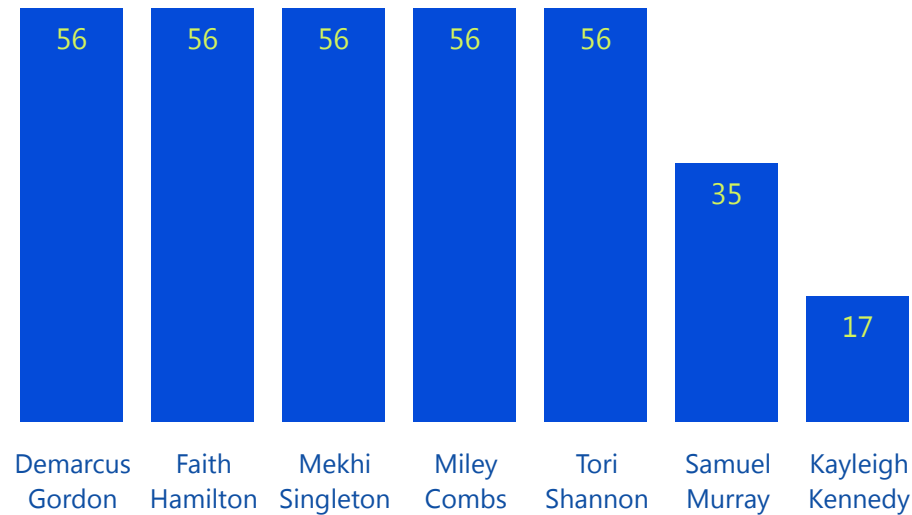
Total Unpaid Leave  
**70**

Special Leave Summary  
**19**

### Leave Types by Employee



### Frequent Absentees



### Unpaid Leave Proportion

