



## BANK LOAN REPORT | SUMMARY

### TOTAL LOAN APPLICATIONS

38.6K

MTD

4.3K

MoM

6.9%

### TOTAL FUNDED AMOUNT

\$435.8M

MTD

\$54.0M

MoM

13.0%

### TOTAL AMOUNT RECIEVED

\$473.1M

MTD

\$58.1M

MoM

15.8%

### AVG INTEREST

12.0%

MTD

12.4%

MoM

3.5%

### AVG DTI

13.3%

MTD

13.7%

MoM

2.7%

### Summary

### Overview

### Details

### STATE

All

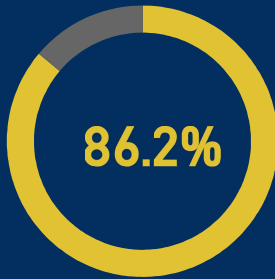
### GRADE

All

### PURPOSE

All

### GOOD LOAN ISSUED



#### Good Loan Applications

33K

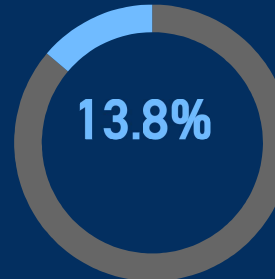
#### Good Loan Funded Amount

\$370.2M

#### Good Loan Recieved Amount

\$435.8M

### BAD LOAN ISSUED



#### Bad Loan Applications

5K

#### Bad Loan Funded Amount

\$65.5M

#### Bad Loan Recieved Amount

\$37.3M

### LOAN STATUS

loan_status	Total Loan Applications	Total Funded Amount	Total Amount Received	MTD Funded Amount	MTD Total Amount Received	Avg Interest Rate	Avg DTI
Charged Off	5333	\$6,55,32,225	\$3,72,84,763	\$87,32,775	\$53,24,211	13.88%	14.00%
Current	1098	\$1,88,66,500	\$2,41,99,914	\$39,46,625	\$49,34,318	15.10%	14.72%
Fully Paid	32145	\$35,13,58,350	\$41,15,86,256	\$4,13,02,025	\$4,78,15,851	11.64%	13.17%
Grand Total	38576	\$43,57,57,075	\$47,30,70,933	\$5,39,81,425	\$5,80,74,380	12.05%	13.33%



## BANK LOAN REPORT | OVERVIEW

Summary

Overview

Details

SELECT MEASURE

Total Loan Appl... ▾

STATE

All ▾

GRADE

All ▾

GOOD vs BAD LOAN

All ▾

TOTAL LOAN APPLICATIONS

38.6K

MTD

4.3K

MoM

6.9%

TOTAL FUNDED AMOUNT

\$435.8M

MTD

\$54.0M

MoM

13.0%

TOTAL AMOUNT RECIEVED

\$473.1M

MTD

\$58.1M

MoM

15.8%

AVG INTEREST

12.0%

MTD

12.4%

MoM

3.5%

AVG DTI

13.3%

MTD

13.7%

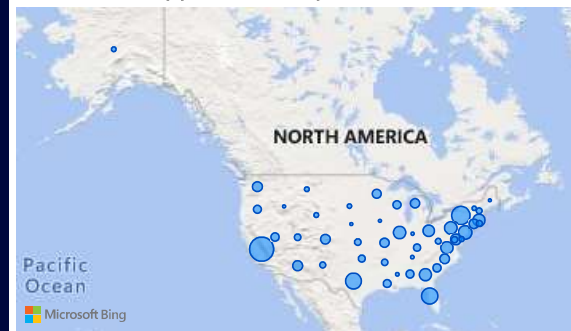
MoM

2.7%

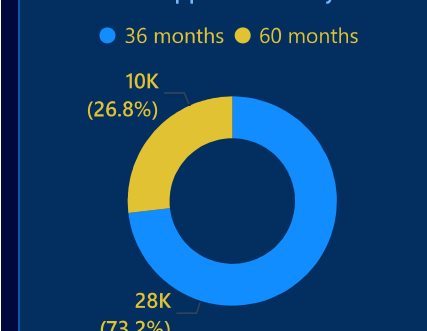
Total Loan Applications by Month



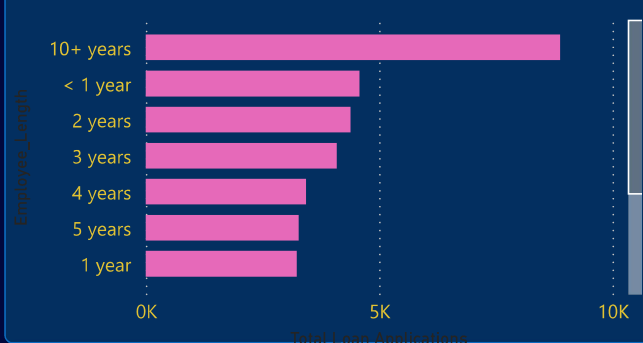
Total Loan Applications by state



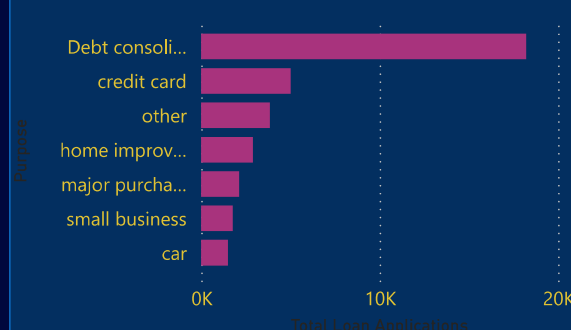
Total Loan Applications by term



Total Loan Applications by Employee\_Length



Total Loan Applications by Purpose



Total Loan Applications by Home\_Ownership



Auto recovery contains some recovered files that haven't been opened.

View recovered files



## BANK LOAN REPORT | DETAILS

TOTAL LOAN APPLICATIONS

38.6K

MTD

4.3K

MoM

6.9%

TOTAL FUNDED AMOUNT

\$435.8M

MTD

\$54.0M

MoM

13.0%

TOTAL AMOUNT RECIEVED

\$473.1M

MTD

\$58.1M

MoM

15.8%

AVG INTEREST

12.0%

MTD

12.4%

MoM

3.5%

AVG DTI

13.3%

MTD

13.7%

MoM

2.7%

Summary

Overview

Details

STATE

All



GRADE

All



GOOD vs BAD LOAN

All



id	Purpose	Home_Ownership	Grade	Sub_Grade	Issue_Date	Funded Amount	Int_rate	Installment	Total Amount Received
164346	other	RENT	A	A4	07 November 2021	\$500	0.08	15.69	\$565
312505	other	MORTGAGE	B	B2	08 March 2021	\$500	0.10	16.08	\$579
216698	small business	MORTGAGE	B	B5	08 January 2021	\$500	0.10	16.25	\$526
242695	vacation	MORTGAGE	B	B5	08 January 2021	\$500	0.11	16.31	\$580
211133	other	RENT	C	C3	08 January 2021	\$500	0.11	16.47	\$583
520264	other	RENT	A	A3	10 May 2021	\$1,000	0.07	19.87	\$1,180
555777	Debt consolidation	MORTGAGE	A	A5	10 July 2021	\$1,000	0.08	20.22	\$1,213
667850	Debt consolidation	MORTGAGE	B	B2	11 February 2021	\$1,000	0.10	21.25	\$1,151
832773	car	MORTGAGE	B	B3	11 August 2021	\$1,000	0.11	21.74	\$1,236
547294	Debt consolidation	MORTGAGE	B	B3	10 July 2021	\$1,000	0.11	21.81	\$1,200
787054	car	MORTGAGE	B	B4	11 June 2021	\$1,000	0.11	21.99	\$1,264
872700	credit card	MORTGAGE	B	B5	11 September 2021	\$1,000	0.12	22.24	\$1,243
311591	credit card	RENT	A	A1	08 March 2021	\$725	0.07	22.51	\$777
724995	vacation	MORTGAGE	C	C1	11 April 2021	\$1,000	0.13	22.59	\$1,355
725372	small business	RENT	C	C2	11 April 2021	\$1,000	0.13	22.79	\$1,007
Total						\$43,57,57,075	4,647.96	1,26,09,065.74	\$47,30,70,933