

SALES DATA DASHBOARD

Select Manager -> WALTER MULLER

CITY
BERLIN

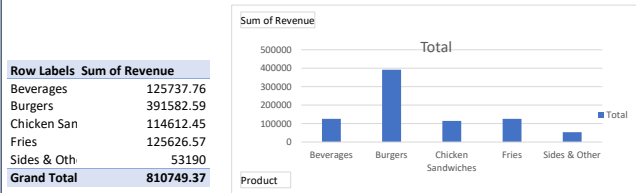
TOTAL REVENUE GENERATED
100572.34

TOTAL QUANTITY SOLD
14766

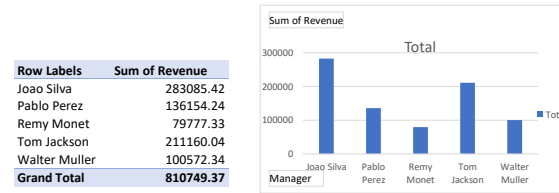
ORDER QUANTITY RECEIVED
30

MANAGERIAL ANALYSIS :

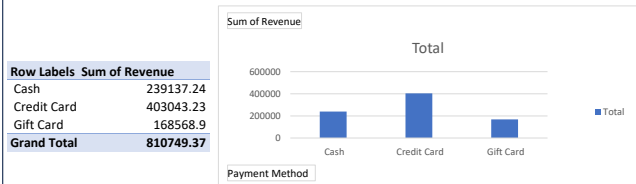
REVENUE PER PRODUCT



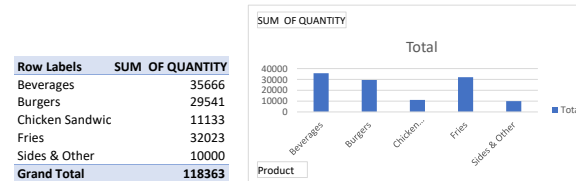
REVENUE GENERATED BY EACH MANAGER



REVENUE PER PAYMENT OPTION



BEST SELLING PRODUCT



STATISTICAL INTERPRETATION

Statistical summary of price

Mean	7.341011673
Standard Error	0.303965061
Median	4.99
Mode	12.99
Standard Deviation	4.872930625
Sample Variance	23.74545288
Kurtosis	4.674247607
Skewness	1.623328876
Range	30.27
Minimum	2.95
Maximum	33.22
Sum	1886.64
Count	257

Quantity Statistical Summary

Mean	460.5564202
Standard Error	13.39894956
Median	539
Mode	200
Standard Deviation	214.801502
Sample Variance	46139.68528
Kurtosis	-1.723392274
Skewness	-0.213424635
Range	554
Minimum	200
Maximum	754
Sum	118363
Count	257

MANAGERS GENERATING OUTLIERS

