

Daily Sales Report

 This report compares the latest available sales data with the average sales from the previous 7 days, Update: **September 25, 2025**



Total Sales: ₹2,793,627.44



Avg Weekly Growth: -9.52%

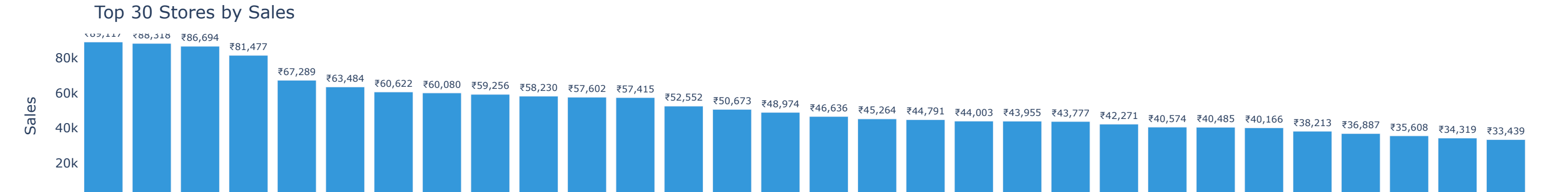
Store Performance

S.No	Store Name	Number of Orders	Sales	Average Order Value
1	Udaipur New Bhopalpura	603 ↓ (-4.2%)	89,117.00 ↓ (-15.5%)	147.79 ↓ (-11.2%)
2	Jaipur Vaishali	298 ↓ (-21.3%)	88,318.00 ↓ (-16.4%)	296.37 ↑ (6.8%)
3	Panchkula Sec 11	391 ↓ (-3.6%)	86,693.75 ↓ (-11.5%)	221.72 ↓ (-7.7%)
4	Bareilly Rajendra Nagar	454 ↑ (18.3%)	81,477.10 ↑ (6.9%)	179.46 ↓ (-9.5%)
5	Mukherjee Nagar	697 ↑ (0.1%)	67,289.00 ↑ (1.0%)	96.54 ↑ (1.0%)
6	Chandigarh Sector 22	464 ↑ (2.9%)	63,483.92 ↓ (-18.4%)	136.82 ↓ (-20.7%)
7	Saket PVR Anupam	317 ↓ (-12.1%)	60,622.20 ↓ (-20.7%)	191.24 ↓ (-8.8%)
8	Gurugram ASF Insignia	604 ↑ (61.2%)	60,080.00 ↑ (60.8%)	99.47 ↓ (-4.4%)
9	Kirti Nagar	285 ↑ (6.2%)	59,256.00 ↓ (-7.7%)	207.92 ↓ (-12.8%)
10	Ashok Vihar Pocket D	261 ↑ (2.2%)	58,230.01 ↑ (7.1%)	223.10 ↑ (7.4%)
11	Karol Bagh Metro Station	418 ↑ (6.4%)	57,601.50 ↑ (1.1%)	137.80 ↓ (-5.1%)
12	Daryaganj Subhash Marg	252 ↓ (-14.4%)	57,415.00 ↓ (-18.4%)	227.84 ↓ (-3.6%)
13	Gurugram Sec 21	479 ↑ (51.3%)	52,552.00 ↑ (57.7%)	109.71 ↑ (8.2%)
14	Rohini Sector 16	337 ↓ (-11.7%)	50,673.20 ↓ (-12.1%)	150.37 ↑ (0.2%)
15	Rohini 7	330 ↓ (-11.9%)	48,974.49 ↓ (-27.3%)	148.41 ↓ (-16.3%)
16	Jaipur Patrakar Colony	189 ↓ (-10.5%)	46,635.98 ↑ (5.5%)	246.75 ↑ (18.4%)
17	Chandigarh Sector 36	381 ↑ (2.4%)	45,264.00 ↓ (-8.7%)	118.80 ↓ (-10.9%)
18	Sant Nagar Burari	396 ↓ (-6.3%)	44,791.00 ↓ (-11.8%)	113.11 ↓ (-5.3%)
19	Aligarh IT Palmcourt	263 ↓ (-9.2%)	44,002.84 ↑ (2.2%)	167.31 ↑ (13.3%)
20	Jabalpur Napier Town	231 ↓ (-5.2%)	43,954.97 ↓ (-22.7%)	190.28 ↓ (-17.7%)

S.No	Store Name	Number of Orders	Sales	Average Order Value
49	Faridabad Greenfield	147 ↓ (-12.9%)	23,272.00 ↓ (-15.0%)	158.31 ↓ (-2.9%)
50	Uttam Nagar	169 ↓ (-23.4%)	22,583.00 ↓ (-29.4%)	133.63 ↓ (-6.4%)
51	Laxmi Nagar	187 ↓ (-13.0%)	22,322.00 ↓ (-28.7%)	119.37 ↓ (-17.5%)
52	Udaipur Sector 11	129 ↓ (-7.0%)	22,318.02 ↓ (-8.4%)	173.01 ↓ (-1.6%)
53	East Of Kailash C 39	130 ↓ (-11.3%)	22,075.00 ↓ (-13.2%)	169.81 ↓ (-2.0%)
54	Udaipur UIT Circle	98 ↓ (-18.8%)	21,879.00 ↓ (-8.8%)	223.26 ↑ (12.4%)
55	Rohini Mangolpur	168 ↓ (-11.2%)	21,832.01 ↓ (-16.0%)	129.95 ↓ (-4.0%)
56	South Campus	232 ↓ (-10.0%)	21,655.99 ↓ (-26.4%)	93.34 ↓ (-17.0%)
57	Jaipur Mansarovar	86 ↓ (-15.7%)	21,036.00 ↓ (-13.4%)	244.60 ↑ (1.8%)
58	Delhi Shadi Khampur	201 ↑ (11.5%)	21,005.00 ↓ (-4.7%)	104.50 ↓ (-14.8%)
59	Dharamshala Palampur HP	100 ↓ (-18.9%)	20,446.00 ↓ (-11.3%)	204.46 ↑ (9.5%)
60	Mohali Sector 59	125 ↑ (4.2%)	20,444.00 ↓ (-0.9%)	163.55 ↓ (-4.8%)
61	Delhi Rajouri Garden	97 ↓ (-5.6%)	20,145.50 ↑ (2.8%)	207.69 ↑ (11.0%)
62	Adchini Aurobindo Marg	106 ↓ (-29.0%)	19,646.78 ↓ (-29.6%)	185.35 ↑ (1.1%)
63	Dehradun KSR Tower	154 ↑ (5.5%)	19,628.30 ↓ (-6.7%)	127.46 ↓ (-10.9%)
64	Jaipur Vidhyadhar Nagar	137 ↓ (-23.2%)	19,473.75 ↓ (-32.3%)	142.14 ↓ (-10.8%)
65	Udaipur Bhuwana Road	97 ↓ (-27.6%)	18,521.00 ↓ (-24.2%)	190.94 ↑ (6.3%)
66	Hyderabad MJ Center	135 ↑ (8.0%)	17,272.68 ↑ (13.4%)	127.95 ↑ (4.2%)
67	Rudrapur Prime Height	69 ↓ (-2.8%)	16,985.99 ↓ (-13.4%)	246.17 ↓ (-8.4%)
68	Janakpuri Block B	154 ↓ (-10.5%)	16,859.00 ↓ (-22.8%)	109.47 ↓ (-13.4%)

21	Dwarka Mor	344 ▲ (4.4%)	43,777.00 ▲ (3.8%)	127.26 ▲ (0.3%)
22	Ambala NDI Plaza	147 ▼ (-6.7%)	42,270.98 ▲ (19.9%)	287.56 ▲ (29.2%)
23	Delhi Malviya Nagar Block C	163 ▼ (-15.7%)	40,574.20 ▼ (-12.6%)	248.92 ▲ (3.4%)
24	Lucknow Omaxe	222 ▼ (-9.3%)	40,485.00 ▼ (-17.0%)	182.36 ▼ (-7.4%)
25	Vijay Nagar	429 ▼ (-11.2%)	40,166.00 ▼ (-6.8%)	93.63 ▲ (5.7%)
26	Ahmedabad SKY City	255 ▼ (-2.3%)	38,213.40 ▼ (-2.4%)	149.86 ▲ (0.5%)
27	Delhi Dwarka Sec 1	268 ▲ (15.1%)	36,886.80 ▲ (5.1%)	137.64 ▼ (-7.5%)
28	Delhi Janakpuri B Block	199 ▼ (-14.4%)	35,608.50 ▼ (-18.8%)	178.94 ▼ (-4.4%)
29	Kalka Ji Block G	217 ▼ (-6.3%)	34,319.00 ▼ (-7.6%)	158.15 ▲ (0.5%)
30	Shakurpur	205 ▼ (-26.1%)	33,439.24 ▼ (-11.3%)	163.12 ▲ (22.0%)
31	Mother Dairy Road	313 → (0.0%)	32,322.00 ▲ (2.0%)	103.27 ▲ (2.4%)
32	Jaipur C Scheme	141 ▼ (-13.4%)	32,100.25 ▼ (-19.3%)	227.66 ▼ (-5.6%)
33	Dilshad Garden	251 ▼ (-15.2%)	31,814.00 ▼ (-19.6%)	126.75 ▼ (-5.1%)
34	Assam Pirbi Market	91 ▼ (-9.2%)	31,782.75 ▼ (-8.6%)	349.26 ▲ (0.7%)
35	Jaipur Aatish Market Metro	207 ▼ (-3.7%)	31,526.75 ▼ (-12.4%)	152.30 ▼ (-9.4%)
36	Mohali Gmada Aerocity	195 ▼ (-3.7%)	31,091.60 ▼ (-13.5%)	159.44 ▼ (-9.6%)
37	Mohali Sector 70	156 ▼ (-3.9%)	30,904.00 ▼ (-24.0%)	198.10 ▼ (-20.4%)
38	Kharar Sector 126	165 ▼ (-8.1%)	30,098.00 ▼ (-16.1%)	182.41 ▼ (-8.1%)
39	Subhash Nagar	206 ▼ (-15.7%)	30,049.00 ▼ (-6.6%)	145.87 ▲ (11.6%)
40	Mohali Sector 82	227 ▲ (1.6%)	28,465.12 ▼ (-16.3%)	125.40 ▼ (-18.4%)
41	Dayanand Colony	233 ▼ (-18.7%)	26,824.00 ▼ (-25.4%)	115.12 ▼ (-7.9%)
42	Jaipur Pratap Nagar	195 ▼ (-8.2%)	25,933.00 ▼ (-22.4%)	132.99 ▼ (-15.4%)
43	Jaipur Malviya Nagar	131 ▼ (-15.8%)	25,305.00 ▼ (-29.3%)	193.17 ▼ (-16.5%)
44	Noida Sector 18	131 ▲ (1.0%)	25,295.59 ▲ (10.8%)	193.10 ▲ (12.7%)
45	Paschim Vihar	138 ▼ (-3.2%)	25,187.00 ▼ (-15.1%)	182.51 ▼ (-11.2%)
46	Gurugram AIPL Sec 62	74 ▲ (3.3%)	25,156.00 ▲ (164.9%)	339.95 ▲ (159.2%)
47	Faridabad Sector 81	101 ▼ (-2.4%)	24,452.00 ▲ (1.3%)	242.10 ▲ (4.6%)
48	Delhi Dwarka Sec 11	150 ▼ (-1.8%)	24,018.00 ▼ (-13.9%)	160.12 ▼ (-11.1%)

69	Greater Noida Sec-16B	124 ▲ (4.6%)	16,766.00 ▼ (-17.4%)	135.21 ▼ (-22.9%)
70	Jaipur Ajmer Road	83 ▼ (-13.1%)	16,199.50 ▼ (-3.8%)	195.17 ▲ (9.4%)
71	Jaipur Gopalpura	128 ▼ (-6.1%)	15,689.00 ▼ (-18.0%)	122.57 ▼ (-11.4%)
72	Patna Aiims RD	116 ▲ (11.8%)	15,358.95 ▲ (12.3%)	132.40 ▲ (2.4%)
73	Mathura Gurukripa Vilas	112 ▼ (-35.3%)	14,636.00 ▼ (-31.9%)	130.68 ▲ (5.3%)
74	Kharar Kurali Ropar Road	126 ▲ (3.5%)	14,453.00 ▼ (-14.4%)	114.71 ▼ (-17.3%)
75	Faridabad Sector 28	95 ▲ (11.4%)	14,124.00 ▼ (-4.3%)	148.67 ▼ (-13.0%)
76	Hyderabad Raidurg	147 ▼ (-8.0%)	14,031.00 ▼ (-11.5%)	95.45 ▼ (-5.1%)
77	Jasola IOCL	139 ▼ (-11.3%)	12,451.00 ▼ (-9.3%)	89.58 ▲ (2.6%)
78	Jodhpur Shiv Gauri Plaza	59 ▲ (37.2%)	12,298.00 ▲ (84.7%)	208.44 ▲ (34.4%)
79	Udaipur Sector 4	93 ▼ (-15.1%)	11,438.00 ▼ (-34.4%)	122.99 ▼ (-22.1%)
80	Gwalior Patel Nagar	102 ▼ (-14.5%)	11,329.00 ▼ (-20.7%)	111.07 ▼ (-7.8%)
81	Zirakpur SCO 38	110 ▼ (-10.2%)	10,885.36 ▼ (-16.3%)	98.96 ▼ (-7.6%)
82	Haldwani Thandi Sadak	67 → (0.0%)	10,397.00 ▼ (-25.3%)	155.18 ▼ (-27.5%)
83	Hyderabad Madhapur	119 ▲ (1.3%)	9,548.00 ▲ (14.4%)	80.24 ▲ (12.0%)
84	Gurugram South City	57 ▼ (-11.3%)	8,622.48 ▼ (-28.4%)	151.27 ▼ (-19.2%)
85	Hyderabad Hitech City Avasa	84 ▼ (-14.9%)	8,572.00 ▲ (22.3%)	102.05 ▲ (42.8%)
86	Zirakpur PR 7	82 ▲ (3.1%)	8,478.00 ▼ (-28.0%)	103.39 ▼ (-32.6%)
87	Noida Sector 90	51 ▲ (9.1%)	8,186.00 ▼ (-2.5%)	160.51 ▼ (-11.8%)
88	Faridabad Sector 9	63 ▼ (-26.5%)	8,057.00 ▼ (-38.5%)	127.89 ▼ (-14.7%)
89	Lucknow Aliganj	67 ▲ (19.6%)	8,037.00 ▼ (-14.7%)	119.96 ▼ (-30.0%)
90	Gurugram Gwalpahadi	49 ▼ (-14.8%)	7,907.00 ▼ (-8.9%)	161.37 ▲ (8.3%)
91	Jaipur Jagatpura	76 ▲ (12.2%)	7,548.00 ▼ (-6.8%)	99.32 ▼ (-17.4%)
92	Palam Sadh Nagar	51 ▼ (-16.4%)	5,317.99 ▼ (-32.9%)	104.27 ▼ (-17.6%)
93	Patiala City Center	87 ▲ (14.9%)	4,191.00 ▲ (37.8%)	48.17 ▲ (21.7%)
94	Dummy Store --- For Testing Only	3 → (0.0%)	1,910.00 ▲ (138.8%)	636.67 ▲ (138.7%)
95	Visakhapatnam Bhanu Nagar	9 ▲ (58.7%)	1,718.00 ▲ (69.5%)	190.89 ▼ (-3.9%)
96	Ghaziabad Raj Nagar	14 ▲ (51.4%)	1,582.00 ▼ (-7.2%)	113.00 ▼ (-33.1%)
97	Sonipat GT Road	0 ▼ (-100.0%)	0.00 ▼ (-100.0%)	0.00 ▼ (-100.0%)

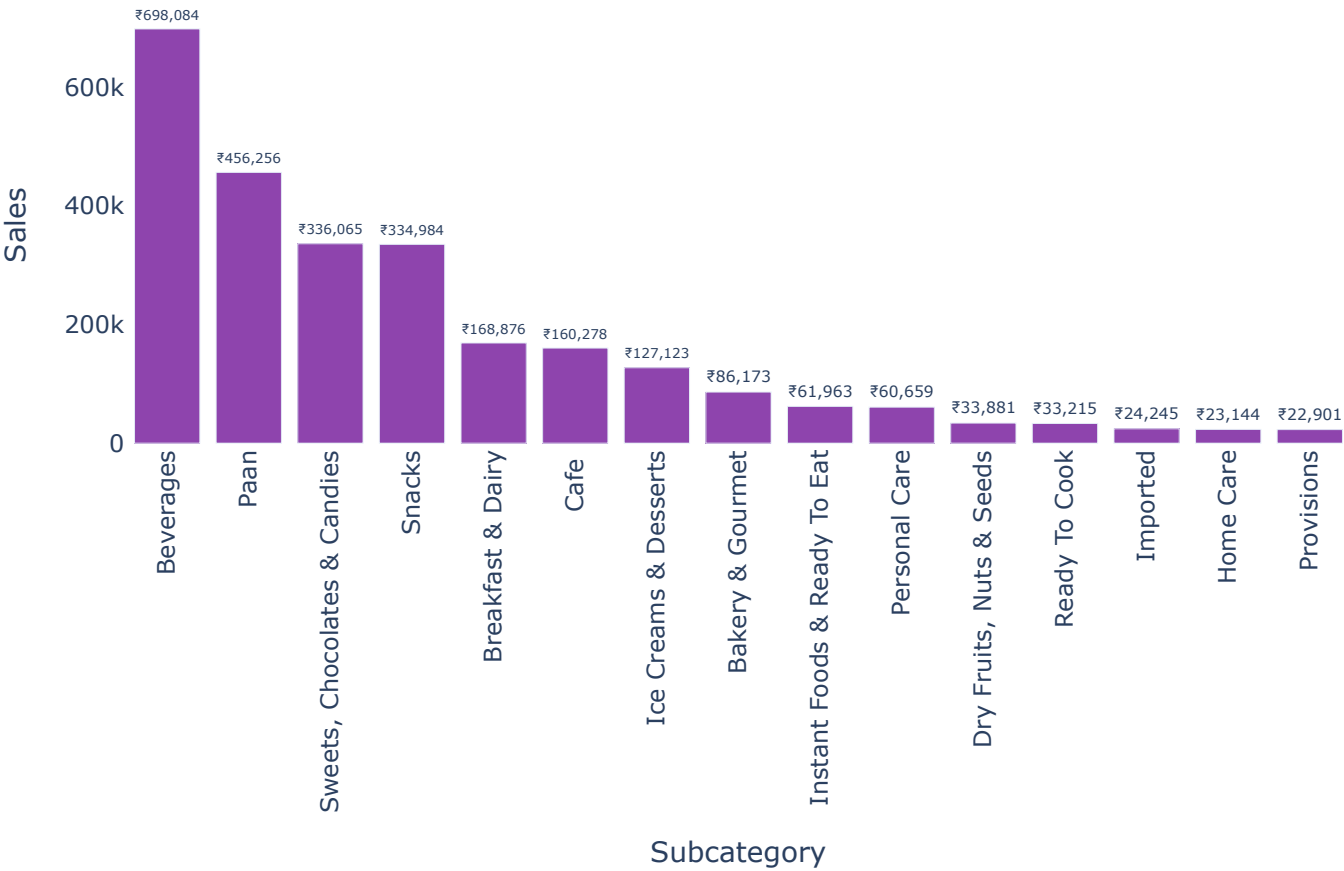


S.No	Store Name	Sales		Change
		Sales	Change	
1	Udaipur New Bhopalpura	698084.38	↓	(-11.7%)
2	Jaipur Vaishali	456256.36	↓	(-14.9%)
3	Panchkula Sec 11	336065.2	↓	(-6.7%)
4	Bareilly Rajendra Nagar	334984.25	↓	(-5.6%)
5	Mukherjee Nagar	168875.57	↓	(-5.1%)
6	Chandigarh Sector 22	160278.41	↓	(-6.1%)
7	Saket PVR Anupam	127123.39	↓	(-5.0%)
8	Gurugram ASF Insignia	86172.97	↑	(2.2%)
9	Kirti Nagar	86172.97	↑	(2.2%)
10	Ashok Vihar Pocket D	61963.28	↓	(-4.0%)
11	Karol Bagh Metro Station	60659.42	↓	(-21.0%)
12	Daryaganj Subhash Marg	33881.3	↓	(-8.5%)
13	Gurugram Sec 21	33215.31	↓	(-0.9%)
14	Rohini Sector 16	24245.09	↓	(-17.7%)
15	Rohini 7	23144.14	↓	(-16.4%)
16	Jaipur Patrakar Colony	22900.92	↓	(-10.1%)
17	Chandigarh Sector 36	18820.3	↓	(-28.3%)
18	Sant Nagar Burari	14028.35	↓	(-5.1%)
19	Aligarh IT Palmcourt	13850.45	↓	(-8.1%)
20	Jabalpur Napier Town	12322.14	↑	(12.2%)
21	Dwarka Mor	7641.0	↑	(6.2%)
22	Ambala NDI Plaza	7586.47	↑	(18.2%)
23	Delhi Malviya Nagar Block C			
24	Lucknow Omaxe			
25	Vijay Nagar			
26	Ahmedabad SKY City			
27	Delhi Dwarka Sec 1			
28	Delhi Janakpuri B Block			
29	Kalka Ji Block G			
30	Shakurpur			

Category Performance

S.No	Subcategory	Sales	S.No	Subcategory	Sales
1	Beverages	698084.38 ↓ (-11.7%)	22	Packaging	7094.88 ↓ (-2.8%)
2	Paan	456256.36 ↓ (-14.9%)	23	Toys	6562.01 ↓ (-31.3%)
3	Sweets, Chocolates & Candies	336065.2 ↓ (-6.7%)	24	Party	5999.26 ↓ (-44.9%)
4	Snacks	334984.25 ↓ (-5.6%)	25	Electronics & Gadgets	4403.62 ↑ (114.9%)
5	Breakfast & Dairy	168875.57 ↓ (-5.1%)	26	Pooja	3415.0 ↑ (11.0%)
6	Cafe	160278.41 ↓ (-6.1%)	27	Car Accessories	2313.0 ↑ (116.5%)
7	Ice Creams & Desserts	127123.39 ↓ (-5.0%)	28	Fashion & Accessories	1853.0 ↑ (5.5%)
8	Bakery & Gourmet	86172.97 ↑ (2.2%)	29	Diwali Special	988.0 ↓ (-60.6%)
9	Instant Foods & Ready To Eat	61963.28 ↓ (-4.0%)	30	Meat	890.0 ↓ (-25.0%)
10	Personal Care	60659.42 ↓ (-21.0%)	31	Holi Special	748.0 ↑ (82.9%)
11	Dry Fruits, Nuts & Seeds	33881.3 ↓ (-8.5%)	32	Crismistmas & New Year	610.0 ↑ (76.8%)
12	Ready To Cook	33215.31 ↓ (-0.9%)	33	Navratri Special	526.0 ↓ (-21.9%)
13	Imported	24245.09 ↓ (-17.7%)	34	Fruit & Vegetables	304.65 ↓ (-47.9%)
14	Home Care	23144.14 ↓ (-16.4%)	35	Chhath Puja Special	290.0 ↑ (129.7%)
15	Provisions	22900.92 ↓ (-10.1%)	36	Rakhi Special	175.0 ↓ (-69.9%)
16	Health Care	18820.3 ↓ (-28.3%)	37	Travel	100.0 ↓ (-21.1%)
17	Condiments	14028.35 ↓ (-5.1%)	38	Book & Magazine	99.0 ↑ (560.0%)
18	Frozen Foods	13850.45 ↓ (-8.1%)	39	Ganesh Chaturthi Special	75.0 → (0%)
19	Pets Care	12322.14 ↑ (12.2%)	40	Valentine Week	25.0 ↓ (-86.7%)
20	Baby Care	7641.0 ↑ (6.2%)	41	Lohri & Sankranti Special	0.0 ↓ (-100.0%)
21	Stationery	7586.47 ↑ (18.2%)	42	Services	0.0 ↓ (-100.0%)

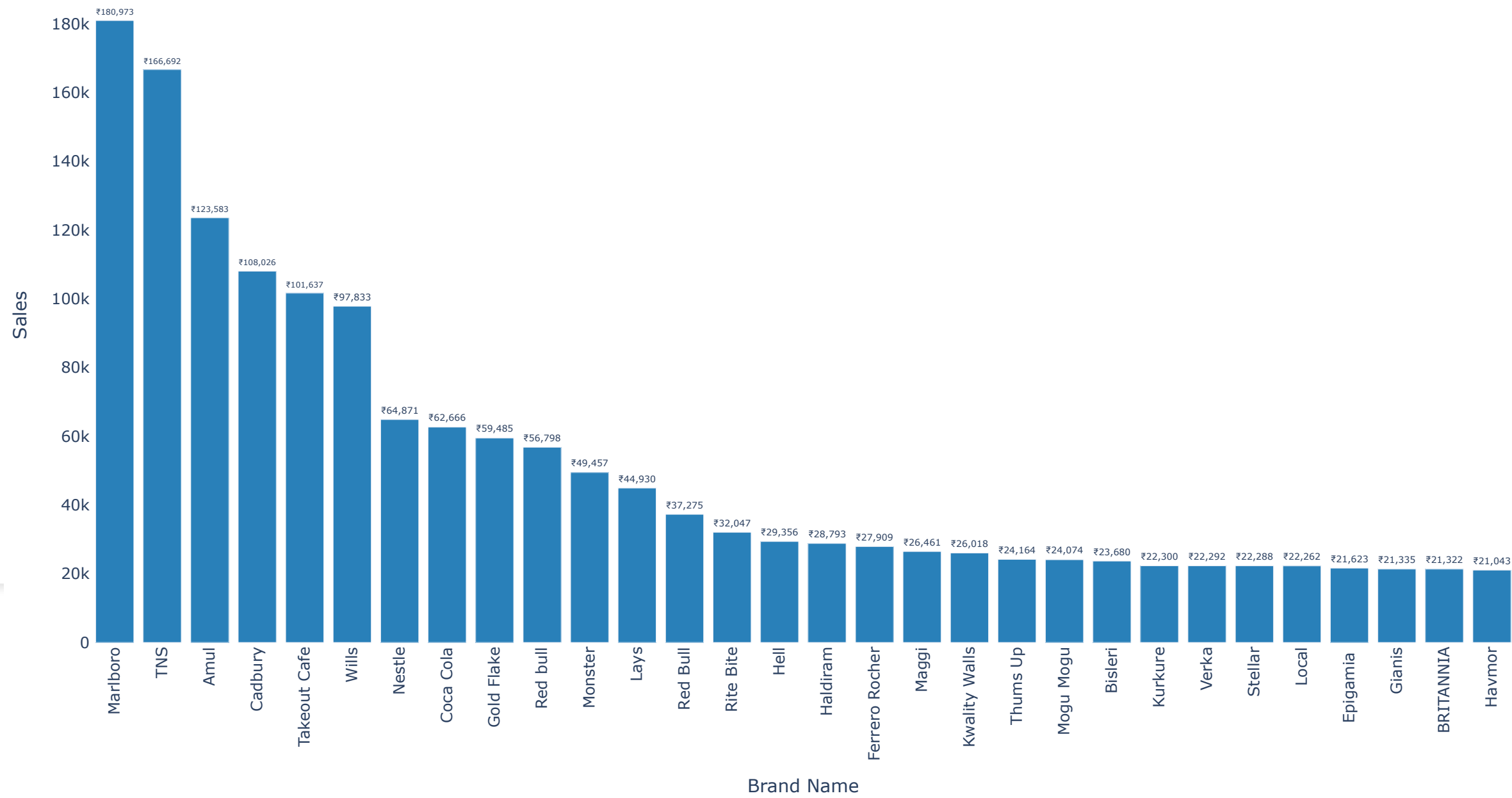
Top 15 Subcategories by Sales



Brand Performance

S.No	Brand Name	Number of Orders	Sales	Average Order Value
1	Marlboro	1506 ↓ (-6.9%)	180973.41 ↓ (-14.8%)	120.17 ↓ (-8.4%)
2	TNS	1465 ↓ (-3.4%)	166692.09 ↓ (-6.0%)	113.78 ↓ (-2.6%)
3	Amul	1717 ↑ (1.0%)	123582.76 ↓ (-0.5%)	71.98 ↓ (-1.6%)
4	Cadbury	1170 ↓ (-2.1%)	108026.11 ↑ (0.7%)	92.33 ↑ (3.0%)
5	Takeout Cafe	629 ↓ (-5.6%)	101636.78 ↓ (-6.3%)	161.58 ↑ (0.2%)
6	Wills	335 ↓ (-7.7%)	97833.36 ↓ (-13.2%)	292.04 ↓ (-5.7%)
7	Nestle	1330 ↓ (-2.9%)	64870.54 ↓ (-0.6%)	48.77 ↑ (2.3%)
8	Coca Cola	1129 ↓ (-7.2%)	62665.86 ↓ (-9.0%)	55.51 ↓ (-1.6%)
9	Gold Flake	472 ↓ (-12.1%)	59484.55 ↓ (-15.8%)	126.03 ↓ (-4.4%)
10	Red bull	302 ↓ (-8.5%)	56797.75 ↓ (-13.3%)	188.07 ↓ (-4.8%)
11	Monster	263 ↓ (-8.0%)	49457.48 ↓ (-18.6%)	188.05 ↓ (-10.5%)
12	Lays	1269 ↓ (-6.5%)	44929.7 ↓ (-8.7%)	35.41 ↓ (-1.7%)
13	Red Bull	158 ↓ (-21.3%)	37275.0 ↓ (-14.7%)	235.92 ↑ (8.5%)
14	Rite Bite	320 ↑ (6.4%)	32047.34 ↓ (-4.5%)	100.15 ↓ (-10.1%)
15	Hell	321 ↓ (-16.1%)	29355.97 ↓ (-14.3%)	91.45 ↑ (2.3%)
16	Haldiram	509 ↓ (-4.6%)	28793.21 ↓ (-3.0%)	56.57 ↑ (1.8%)
17	Ferrero Rocher	45 ↓ (-10.9%)	27908.72 ↑ (41.4%)	620.19 ↑ (58.0%)
18	Maggi	429 ↓ (-0.8%)	26460.64 ↓ (-3.2%)	61.68 ↓ (-2.3%)
19	Kwality Walls	324 ↑ (4.3%)	26018.5 ↓ (-1.1%)	80.3 ↓ (-5.4%)
20	Thums Up	537 ↓ (-14.0%)	24163.74 ↓ (-17.8%)	45.0 ↓ (-3.9%)
21	Mogu Mogu	237 ↓ (-8.3%)	24073.55 ↓ (-0.0%)	101.58 ↑ (8.7%)
22	Bisleri	610 ↓ (-23.8%)	23679.54 ↓ (-20.9%)	38.82 ↑ (4.5%)
23	Kurkure	860 ↓ (-1.0%)	22300.37 ↑ (0.1%)	25.93 ↑ (1.2%)
24	Verka	372 ↓ (-0.6%)	22291.81 ↓ (-4.0%)	59.92 ↓ (-4.1%)
25	Stellar	119 ↓ (-17.6%)	22287.63 ↓ (-22.1%)	187.29 ↓ (-6.2%)

S.No	Brand Name	Number of Orders	Sales	Average Order Value
26	Local	502 ↓ (-27.5%)	22261.71 ↓ (-31.1%)	44.35 ↓ (-5.6%)
27	Epigamia	195 ↓ (-4.3%)	21623.0 ↓ (-7.8%)	110.89 ↓ (-3.5%)
28	Gianis	188 ↓ (-22.5%)	21334.94 ↓ (-28.0%)	113.48 ↓ (-7.0%)
29	BRITANNIA	614 ↑ (1.4%)	21321.79 ↑ (2.5%)	34.73 ↑ (1.2%)
30	Havmor	240 ↓ (-9.0%)	21043.14 ↓ (-2.9%)	87.68 ↑ (7.6%)
31	Just	312 ↑ (5.6%)	19778.0 ↓ (-0.1%)	63.39 ↓ (-5.5%)
32	Ocean	266 ↑ (1.6%)	19679.14 ↓ (-6.6%)	73.98 ↓ (-7.9%)
33	stash pro	181 ↓ (-15.3%)	18577.94 ↓ (-9.5%)	102.64 ↑ (8.0%)
34	Sprite	374 ↓ (-5.7%)	17135.34 ↓ (-4.0%)	45.82 ↑ (1.8%)
35	Kinder	163 ↓ (-19.8%)	15664.85 ↓ (-16.7%)	96.1 ↑ (3.5%)
36	Mother Dairy	245 ↑ (12.1%)	15404.6 ↑ (16.8%)	62.88 ↑ (4.5%)
37	Hocco	171 ↑ (7.9%)	15149.0 ↑ (5.6%)	88.59 ↓ (-1.7%)
38	Nescafe	174 ↑ (4.7%)	14919.03 ↓ (-6.1%)	85.74 ↓ (-9.9%)
39	Real	171 ↓ (-10.7%)	14705.33 ↓ (-16.4%)	86.0 ↓ (-5.9%)
40	Jabsons	159 ↓ (-9.7%)	14278.51 ↓ (-14.5%)	89.8 ↓ (-4.8%)
41	Snickers	222 ↓ (-4.6%)	14222.18 ↓ (-5.8%)	64.06 ↓ (-0.8%)
42	FANTA	270 ↑ (1.2%)	14201.52 ↓ (-4.1%)	52.6 ↓ (-5.1%)
43	Mr Makhana	109 ↓ (-9.5%)	13789.66 ↓ (-8.1%)	126.51 ↑ (1.1%)
44	Sleepy Owl	150 ↑ (22.0%)	13090.67 ↑ (26.3%)	87.27 ↑ (3.6%)
45	Cornitos	200 ↑ (2.8%)	12868.22 ↓ (-14.9%)	64.34 ↓ (-16.1%)
46	Superyou	129 ↑ (2.2%)	11079.07 ↑ (3.8%)	85.88 ↑ (1.9%)
47	Harvest Gold	270 ↑ (0.3%)	10890.99 ↑ (2.8%)	40.34 ↑ (2.6%)
48	New Shop	79 ↑ (16.2%)	10859.5 ↑ (19.9%)	137.46 ↑ (3.3%)
49	Love at First Bite	31 ↓ (-2.4%)	10684.29 ↑ (24.0%)	344.65 ↑ (17.8%)
50	Durex	53 ↓ (-36.9%)	10644.0 ↓ (-35.5%)	200.83 ↑ (2.4%)



Product Performance

S.No	Product Name	Sales	Quantity Sold	S.No	Product Name	Sales	Quantity Sold
1	Marlboro Advance Compact 10S	76229.05 ↓ (-7.5%)	809 ↓ (-7.1%)	51	Sprite Clear Carbonated Drink Bottle 750ml	5070.0 ↓ (-15.5%)	129 ↓ (-14.7%)
2	Red Bull Tetris Energy Drink	36550.0 ↓ (-15.5%)	296 ↓ (-14.6%)	52	Coca Cola Original Soft Drink Bottle 1L	5048.98 ↑ (12.9%)	101 ↑ (12.5%)
3	Wills Classic Connect Cigarette 20pcs	33286.95 ↓ (-2.8%)	111 ↓ (-3.1%)	53	Amul Gold Milk Pouch 1L	5032.0 ↑ (3.8%)	73 ↑ (3.5%)
4	Gold Flake Premium 10Pcs	25817.55 ↓ (-14.7%)	273 ↓ (-14.5%)	54	Uncle Chipps Spicy Treat Potato Chips 50g	4879.46 ↓ (-9.5%)	244 ↓ (-9.6%)
5	Hell Energy Classic Energy Drink Can 250ml	23276.3 ↓ (-11.8%)	388 ↓ (-12.5%)	55	Coca Soft Drink Bottle 2L	4851.0 ↑ (13.0%)	49 ↑ (12.0%)
6	Amul Gold Milk Pouch 500ml	22451.0 ↑ (6.6%)	654 ↑ (7.4%)	56	Cadbury Dairy Milk Chocolate 20g	4840.0 ↑ (28.3%)	45 ↑ (29.5%)
7	Marlboro Fine Touch 10S	21242.78 ↓ (-22.9%)	179 ↓ (-23.3%)	57	Bisleri Bliss Natural Spring Water 1L	4829.61 ↓ (-22.0%)	162 ↓ (-22.4%)
8	Coca Cola Diet Coke Soft Drink Can 300ml	20899.0 ↓ (-4.9%)	481 ↓ (-6.8%)	58	Stellar Slims Define Paan Cigarette	4800.0 ↓ (-34.5%)	24 ↓ (-35.1%)
9	Wills Cigarettes Classic Milds 20pcs	20666.41 ↑ (7.2%)	61 ↑ (7.0%)	59	Wills Cigarettes Ultra Milds 10pcs	4760.0 ↓ (-18.2%)	28 ↓ (-18.2%)
10	Red Bull Energy Drink 250ml Can	20497.75 ↓ (-29.3%)	164 ↓ (-29.5%)	60	Predator Energy Drink - 300 ml	4680.0 ↑ (15.5%)	78 ↑ (15.1%)
11	Verka Shakti Standard Fresh Milk, 500Ml Pouch	17151.81 ↓ (-2.6%)	540 ↓ (-2.4%)	61	Coca Cola Zero Sugar Coke Soft Drink 300ml	4600.0 ↑ (17.0%)	115 ↑ (17.0%)
12	Ferrero Rocher Chocolate 100Gm	16014.0 ↑ (1152.3%)	46 ↑ (1126.7%)	62	Lays American Cream & Onion 67g	4530.0 ↓ (-18.4%)	151 ↓ (-18.6%)
13	Monster Energy Drink, 350 ml	16000.0 ↓ (-11.0%)	127 ↓ (-11.2%)	63	RiteBite Max Protein Daily Choco Berry 50g	4400.0 ↑ (4.3%)	55 ↑ (4.3%)
14	Marlboro Advance Cigarettes 20S	15980.0 ↓ (-16.6%)	47 ↓ (-17.2%)	64	Kinley Mineral Water 1L	4397.31 ↓ (-11.9%)	220 ↓ (-12.0%)
15	Wills Cigarettes Ultra Milds 20pcs	14620.0 ↓ (-30.9%)	44 ↓ (-29.3%)	65	Marlboro Fuse Beyond Cigarettes 20S	4369.0 ↓ (-21.6%)	13 ↓ (-21.2%)
16	Coca Cola Soft Drink 750ml	12792.35 ↓ (-12.7%)	321 ↓ (-13.5%)	66	Ferrero Rocher T4 Box 200g	4358.15 ↓ (-10.0%)	24 ↓ (-10.3%)
17	Amul Taaza Milk Pouch 500ml	12589.0 ↑ (4.5%)	450 ↑ (4.7%)	67	RiteBite Max Protein Daily Choco Almond 50g	4320.0 ↑ (2.4%)	54 ↑ (2.4%)
18	Marlboro Gold Light Cigarettes 10S	11983.58 ↑ (11.9%)	71 ↑ (12.3%)	68	Redbull Engery Drink 200ml	4250.0 ↑ (16.2%)	34 ↑ (16.2%)
19	Marlboro Advance Cigarettes 10S	10854.5 ↓ (-36.0%)	65 ↓ (-35.2%)	69	Monster Energy Drink Zero Sugar 12 x 500ml	4108.0 ↓ (-41.8%)	12 ↓ (-46.7%)
20	Gold Flake Cigarette Kings 10Pcs	10200.0 ↓ (-15.4%)	60 ↓ (-16.1%)	70	Marlboro Clove Mix 10S	4080.0 ↑ (3.2%)	24 ↑ (3.2%)
21	Marlboro Gold Lights Cigarettes 20S	9809.0 ↓ (-34.9%)	29 ↓ (-34.8%)	71	Mother Dairy Full Cream Milk Pouch - 500 ml	4058.56 ↑ (37.3%)	149 ↑ (55.2%)
22	Red Bull Energy Drink 350ml Can	9570.0 ↑ (2.7%)	58 ↑ (2.7%)	72	Takeout Cafe Masaledar Maggi	4020.11 ↓ (-14.1%)	54 ↓ (-10.0%)
23	Thums Up Pet Bottle 750ml	9515.0 ↓ (-11.8%)	238 ↓ (-11.9%)	73	Limca Lime & Lemoni Bottle 750ml	3993.05 ↓ (-6.0%)	101 ↓ (-5.6%)
24	Wills Cigarettes Classic Milds 10pcs	8840.0 ↑ (5.6%)	52 ↑ (5.1%)	74	Real Cranberry Nectar 1Ltr	3864.0 ↑ (20.2%)	28 ↑ (21.7%)
25	Gold Flake King Light Cigarettes 10Pcs	8840.0 ↑ (1.5%)	52 ↓ (-0.5%)	75	Cadbury Dairy Milk Fruit & Nut Chocolate Bar 36g	3850.0 ↓ (-12.2%)	70 ↓ (-12.2%)
26	MAGGI 2-MINUTES INSTANT NOODLES MASALA 70G	8637.86 ↑ (27.3%)	599 ↑ (30.9%)	76	Schweppes Original Ginger Ale Can 300ml	3840.0 ↓ (-3.3%)	64 ↓ (-3.4%)
27	Amul Pasteurised Butter 500g	8540.0 ↑ (100.2%)	29 ↑ (84.1%)	77	Cadbury Dairy Milk Crackle Chocolate Bar 36g	3817.8 ↑ (1.4%)	70 ↑ (1.8%)
28	Red Bull Energy Drink Can Sugar Free - 250 ml	8125.0 ↑ (1.8%)	65 ↑ (0.4%)	78	Clear Water Premium Drinking Water 1 L	3780.0 ↓ (-11.6%)	129 ↓ (-12.4%)
29	Aloo Tikki Burger	8111.11 ↓ (-13.4%)	103 ↓ (-16.3%)	79	Redbull Watermelon Energy Drink 250ml	3750.0 ↓ (-1.4%)	30 ↓ (-1.6%)
30	1 Cigarette	7080.0 ↑ (13.2%)	610 ↑ (13.3%)	80	Marlboro Red Cigarettes 10S	3740.0 ↓ (-21.4%)	22 ↓ (-21.4%)
31	Takeout Cafe Cold Coffee	7016.55 ↑ (21.3%)	70 ↑ (24.4%)	81	Lays India's Magic Masala Potato Chips 82g	3688.55 ↓ (-26.6%)	74 ↓ (-26.4%)

32	Stellar Define Millenium Edition 20pcs	6997.63 ↓ (-12.7%)	35 ↓ (-16.2%)	82	Maggi 2-Minute Instant Noodles, 420 g	3636.0 ↑ (1.2%)	43 ↓ (-1.7%)
33	Monster Energy Drink Can 350Ml	6875.0 ↓ (-14.4%)	56 ↓ (-13.2%)	83	Fanta Orange Flavoured Soft Drink, 750 ml	3629.18 ↑ (4.1%)	93 ↑ (4.5%)
34	Gold Flake Indie Mint 10Pcs	6800.0 ↓ (-22.1%)	70 ↓ (-20.5%)	84	Ferrero Rocher T16 Box 200g	3562.36 ↓ (-34.2%)	6 ↓ (-35.1%)
35	Benson Hedges Cigarettes Lights 20S	6451.28 ↓ (-6.3%)	19 ↓ (-7.3%)	85	Kurkure Puffcorn Yummy Cheese 55g	3498.0 ↓ (-0.4%)	175 ↓ (-0.7%)
36	Bisleri Vedica Mineral Water 1L	6440.0 ↓ (-13.5%)	108 ↓ (-13.1%)	86	Nestle Kitkat Choco Coated Wafer Bar 28.5g	3450.0 ↓ (-11.5%)	138 ↓ (-11.7%)
37	Bisleri Mineral Water 1L	6275.93 ↓ (-34.2%)	314 ↓ (-34.3%)	87	Takeout Cafe Paneer Tikka Sandwich	3432.39 ↓ (-20.8%)	23 ↓ (-20.7%)
38	Wills Cigarettes Classic Regular 20pcs	6120.0 ↓ (-44.1%)	18 ↓ (-44.6%)	88	RED BULL GREEN EDITION	3375.0 ↑ (5.5%)	27 ↑ (5.9%)
39	Lay's India's Magic Masala Potato Chips 67g	6060.0 ↑ (10.8%)	203 ↑ (11.2%)	89	Thums Up Soft Drink Bottle 1L	3328.85 ↓ (-27.5%)	67 ↓ (-27.2%)
40	Marlboro Fuse Beyond Cigarettes 10S	5754.5 ↓ (-13.7%)	34 ↓ (-15.0%)	90	Cadbury Dairy Milk Slik Oreo 124g	3316.39 ↓ (-7.5%)	14 ↓ (-6.7%)
41	Nestle Kitkat 4 Finger 38.5gm	5667.42 ↓ (-1.6%)	163 ↓ (-1.5%)	91	Casinoite	3275.0 ↑ (192.7%)	9 ↑ (200.0%)
42	Kurkure Masala Munch 78gm	5635.44 ↑ (4.5%)	282 ↑ (4.5%)	92	Kurkure Masala Munch Namkeen, 94g	3269.73 ↓ (-6.7%)	109 ↓ (-6.8%)
43	Maggi 2 Minute Masala Noodles 280g	5607.0 ↑ (0.7%)	99 ↑ (1.3%)	93	Verka Paneer, 200 g Pouch	3260.0 ↑ (11.1%)	41 ↑ (18.8%)
44	Lotus Biscoff Original Biscuit-250 gm	5593.56 ↑ (339.7%)	16 ↑ (300.0%)	94	Cadbury Dairy Milk Chocolate 40Gm	3211.34 ↑ (20.1%)	64 ↑ (20.8%)
45	Stellar Shift Millenium Cigarette 20pcs	5570.0 ↓ (-14.1%)	28 ↓ (-15.2%)	95	Maaza Mango Drink 600 ml	3205.27 ↑ (6.9%)	80 ↑ (6.7%)
46	Cadbury Dairy Milk Silk Chocolate 60Gm	5510.0 ↑ (71.8%)	25 ↑ (66.7%)	96	Sprite Soft Drink, 300Ml	3151.34 ↓ (-1.1%)	79 ↓ (-0.9%)
47	Coca Cola Soft Drink Can 300ml	5399.53 ↓ (-9.1%)	135 ↓ (-9.1%)	97	Mogu Mogu Lychee Juice 300ml	3150.0 ↑ (4.0%)	45 ↑ (4.0%)
48	Maggi 2 Minute Masala Noodles 140g	5338.13 ↑ (13.0%)	178 ↑ (12.3%)	98	Coke Diet 180 Ml Can	3148.39 ↑ (41.6%)	126 ↑ (41.6%)
49	Thums Up Carbonated Soft Drink Can 300ml	5134.89 ↓ (-7.3%)	129 ↓ (-7.0%)	99	Mond Variance Blueberry Menthol 20s	3125.0 ↓ (-29.8%)	16 ↓ (-27.3%)
50	Wills Classic Double Burst Cigarettes 20pcs	5100.0 ↓ (-38.1%)	15 ↓ (-38.8%)	100	Amul Dark Chocolate 150g	3000.0 ↑ (9.1%)	15 ↑ (9.1%)

