










### Apple Inc. /AAPL/ Stock price performance

The chart displays the daily stock price performance of Apple Inc. (AAPL) from August 26, 2020, to September 23, 2020. The y-axis represents the stock price in USD, ranging from 80 to 140. The x-axis represents the date. The chart shows a peak in early September followed by a decline.

Date	Open	High	Low	Close
8/26/2020	125.00	126.00	124.00	125.00
8/27/2020	125.00	126.00	124.00	125.00
8/28/2020	125.00	126.00	124.00	125.00
8/31/2020	127.00	128.00	126.00	127.00
9/1/2020	132.00	133.00	131.00	132.00
9/2/2020	135.00	136.00	134.00	135.00
9/3/2020	121.00	122.00	120.00	121.00
9/4/2020	120.00	121.00	119.00	120.00
9/8/2020	113.00	114.00	112.00	113.00
9/9/2020	117.00	118.00	116.00	117.00
9/10/2020	113.00	114.00	112.00	113.00
9/11/2020	113.00	114.00	112.00	113.00
9/14/2020	115.00	116.00	114.00	115.00
9/15/2020	115.00	116.00	114.00	115.00
9/16/2020	113.00	114.00	112.00	113.00
9/17/2020	110.00	111.00	109.00	110.00
9/18/2020	108.00	109.00	107.00	108.00
9/21/2020	105.00	106.00	104.00	105.00
9/22/2020	110.00	111.00	109.00	110.00
9/23/2020	108.00	109.00	107.00	108.00

	AAPL	AMZN	IBM					
Price	108.22	3019.79	118.09				Risk-free rate	0.67%
High52	137.98	3552.25	158.75				Market Return (S&P500)	7.96%
Low52	53.15	1626.03	90.56					
Shares	17,337,340,000.00	500,890,000.00	890,579,000.00					
Market cap	\$1,876,246,955,963	\$1,512,582,632,666	\$105,168,470,848					
P/E	32.9	116.07	13.4					
EPS	3.29	26.02	8.81					
Beta	1.28	1.32	1.17					
Earnings	\$57,039,848,600	\$13,033,157,800	\$7,846,000,990					
Cost of equity	10.00%	10.29%	9.20%					
HighLowDiff	159.60%	118.46%	75.30%					
Grown52	203.61%	185.72%	130.40%					
Decline52	-21.57%	-14.99%	-25.61%					
AAPL								
AMZN								
IBM								

Price	112.99
Return YTD	4.1
Net Assets	84712614255
Income Dividend	0.45
Distrivution Yield	1.85
Capital Gain	0.09
Morningstar Rating	5
Expense Ratio	0.02

USD	EUR	
USD	CHF	
USD	GBP	
USD	CAD	
USD	JPY	
USD	RUB	
USD	UAH	